City of Peru

David R. Bartley City Clerk



P.O. Box 299 • 1901 Fourth Street • Peru, IL 61354-0299 815-223-0061 • fax: 815-223-9489 www.peru.il.us dbartley@peru.il.us

#### AGENDA-SECOND MEETING

#### **REGULAR CITY COUNCIL MEETING**

MONDAY, APRIL 26, 2021

DUE TO CORONAVIRUS COVID-19 RESIDENTS ARE ENCOURAGED TO ATTEND THE CITY COUNCIL MEETING VIA THE APPLICATION, ZOOM. ZOOM MEETING INFORMATION:

Topic: April 26, 2021 Council Meeting. Time: 7:30PM Central Time

Meeting ID: 208 907 3779 Internet Link: <u>https://zoom.us/j/2089073779</u> One tap mobile:

+13126266799,,2089073779# US (Chicago) Dial-in:1 312 626 6799 US (Chicago)

REMOTE PUBLIC COMMENT IS AVAILABLE FOR THE CITY COUNCIL MEETING

BY EMAILING DBARTLEY@PERU.IL.US (PRIOR TO 4pm) OR PHONE APPLICATION, ZOOM

#### ROLL CALL

7:30 P.M.

#### FINANCIAL REPORTS/ACTIVITY REPORTS

TREASURER'S REPORT FOR MARCH 2021

CITY CLERK'S REPORT OF CASH RECEIVED FOR MARCH 2021

SALES, HOME RULE, USE AND TELECOMMUNICATION TAX RECEIPTS FOR JANUARY 2021

PERU POLICE DEPARTMENT MONTHLY REPORT FOR MARCH 2021

HERTZ FARM MANAGEMENT REPORT-1ST QUARTER 2021

#### **COMMITTEE REPORTS**

1. <u>FINANCE AND SAFETY SERVICES</u>

DISBURSEMENTS for April 28, 2021

Motion to approve Buxton Analytics Services through April 30, 2022 for \$35,000.



Motion to approve invoice from Sky Insurance Technologies LLC for \$10,750 to complete the required IRS' Affordable Care Act filings for 2017 to 2019.

Discussion regarding Phase II of Peru Economic Support Program

#### 2. <u>PUBLIC SERVICES</u>

Motion to award the 2021 General Fund Street Program to the lowest responsible bidder, Universal Asphalt & Excavating, in the amount of \$690,818.18

Motion to award the Residential Property Demolitions to the lowest responsible bidder, Illinois Valley Excavating, in the amount of \$49,940.00

Motion to approve purchase of a storage garage for \$11,603 at Veterans Park from Marten Portable Buildings

Motion to approve TBM Avenger-Salute to Veterans rider insurance policy with Shannon & Luchs in the amount of \$5,287.00 through Dimond Bros. Insurance, LLC

#### **REPORT OF CITY ATTORNEY/ORDINANCES AND RESOLUTIONS**

MINUTES OF PUBLIC HEARING ON PETITION OF OIG PROPERTIES INC. CONVERNING PROPERTY LOCATED AT 4309 MAHONEY DRIVE, PERU, IL

AN ORDINANCE GRANTING A VARIANCE UNDER THE ZONING ORDINANCE OF THE CITY OF PERU, AS SOUGHT BY THE PETITION OF OIG PROPERTIES INC. CONCERNING PROPERTY LOCATED AT 4309 MAHONEY DRIVE, PERU, IL

AN ORDINANCE VACATING A PORTION OF VENTURE DRIVE IN THE CITY OF PERU, IL

AN ORDINANCE APPROVING AND AUTHORIZING THE EXECUTION OF AN INTERGOVERNMENTAL AGREEMENT BY AND BETWEEN THE CITY OF PERU, LA SALLE COUNTY, ILLINOIS & LA SALLE-PERU TOWNSHIP HIGH SCHOOL DISTRICT NO. 120 PERU DOWNTOWN TAX INCREMENT FINANCING DISTRICT

AN ORDINANCE AMENDING THE BUDGET FOR FISCAL YEAR COMMENCING MAY 1, 2020 AND ENDING APRIL 30, 2021, BOTH INCLUSIVE

AN ORDINANCE AUTHORIZING APPOINTMENT OF DEPUTY CLERK MUNICIPAL CLERK

#### PROCLAMATIONS

#### UNFINISHED BUSINESS

#### NEW BUSINESS

Motion to approve contract renewal with J&M Displays for 2021 fireworks display, not to exceed \$22,000; options for 2022 and 2023

Motion to authorize the mayor to execute the Tri-County Opportunities Council Emergency Solutions Grant Rapid Re-Housing Program Certification Of Local Approval


#### PETITIONS AND COMMUNICATIONS

PUBLIC COMMENT

**CLOSED SESSION** 

**ADJOURNMENT** 

# CITY OF PERU TREASURER'S REPORT



### MARCH 2021 JACKSON POWELL, TREASURER

Treasurer's Monthly Report Index

Ĩ

、

Line Item Description	Page	
2020/2021 Bond Account	1	
Combined Operating Account Status Report	6	
Community Development & Assistance Grant Trust Fund	2	
Concentration of Deposits Report	5	
Electric Light Enterprise Fund - Bond Accounts	3	
Electric Light Enterprise Fund - Operating Accounts	3	
Firefighters Pension Trust Fund Report of Investments	6	
Fund Balances By Type	4	
Fund Investments	7-8	
Garbage Fund	2	
GASB 54 Balance Use Definition Totals	4	
General Fund Operating Accounts	1	
Illinois Valley Regional Airport Enterprise Fund	3	
Infrastructure Home Rule Sales Tax Account	1	
Insurance Fund	2	
Landfill Enterprise Fund	4	
Motel Tax Account	1	
Motor Fuel Tax Fund	2	
Parkside Bond Account	1	
Past Elected Officials Account	1	
Peru Celebration Trust Account	1	
Peru Municipal Pool Account	1	
Peru Police Drug Enforcement, Impound & Equipment Func	2	
Police Pension Trust Fund Report of Assets	6	
TIF 1,2,3,4 & 5 Funds	2	
Veteran's Memorial Account	1	
Waterworks & Sewerage System Enterprise Fund	4	

Fund Description Financial Institution - Account #	F	Previous Period Balance		Receipts	C	lisbursements		Interest Earned		End of Period Balance	Balance Use Definition	Cumulative Unassigned Fund Balance	Cumulative Fund Balance
General Fund Operating Checking Account Hometown National Bank - Acct #105853	\$	218,470.41	\$	1,681,064.08	\$	(1,777,313.54)	\$	0.45	\$	122,221.40	Unassigned	\$122,221.40	122,221.40
Illinois Fund - Mercantile Bank - Acct #703033	\$	503,661.65	\$	1,150,386.59	\$	(1,247,384.25)	\$	27.66	\$	406,691.65	Unassigned	528,913.05	528,913.05
General Fund Automatic Clearing House Account Heartland Acct #6506402	\$	90,932.25	\$	1,155,687.21	\$	(1,148,504.51)	\$	0.82	\$	98,115.77	Unassigned	627,028.82	627,028.82
General Fund Operating Reserve Transaction Account Illinois Fund - Mercantile Bank - Acct #4348664122 Heartland Acct #5840023088	nts \$ \$	1,324,037.74 -	\$ \$	316,689.40 253,568.08		- (253,568.08)	` \$ \$	126.77	\$ \$	1,640,853.91 -	Unassigned Unassigned	2,267,882.73 2,267,882.73	2,267,882.73 2,267,882.73
General Fund Operating Reserve CDs	\$	1,854,067.18			\$	(250,000.00)	\$	1,906.88	\$	1,605,974.06	Unassigned	3,873,856.79	3,873,856.79
Farm Cash Rent Account - Hertz Management Heartland - Acct #2637	\$	401.66	\$	-	\$	-	\$	0.01	\$	401.67	Unassigned	3,874,258.46	3,874,258.46
Infrastructure Home Rule Sales Tax Account Illinois Fund - Mercantile Bank - Acct #4348664122	\$	205,325.91	\$	193,120.77	\$	-	\$	19.66	\$	398,466.34	Restricted	3,874,258.46	4,272,724.80
GF/Motel Tax Account Peru Federal Account #161314228/#162310209	\$	780,648.87	\$	19,297.32	\$	-	\$	277.33	\$	800,223.52	Committed	3,874,258.46	5,072,948.32
Parkside Bond Obligation Reserve Illinois Fund - Mercantile Bank - Acct #4348664122	\$	206,344.74	\$	129,999.45	\$	-	\$	19.66	\$	336,363.85	Restricted	3,874,258.46	5,409,312.17
General Fund 2020/2021 Bond Proceeds Illinois Fund - Mercantile Bank - Acct #4348664122	\$	716,872.54	\$	5,000,103.19	\$	(1,101,235.00)	\$	78.43	\$	4,615,819.16	Restricted	3,874,258.46	10,025,131.33
General Fund 2020 Bond Reserve Illinois Fund - Mercantile Bank - Acct #4348664122	\$	102,285.42	\$	51,142.71	\$	-	\$	-	\$	153,428.13	Restricted	3,874,258.46	10,178,559.46
Past Elected Officials Account Peru Federal Savings - Acct #1002354591	\$	6,796.88	\$	-	\$	-	\$	0.87	\$	6,797.75	Restricted	3,874,258.46	10,185,357.21
Peru Celebration Trust Account Edward Jones - Acct #6081575315	\$	47,836.13	\$	100.00	\$	~	\$	83.50	\$	48,019.63	Restricted	3,874,258.46	10,233,376.84
Peru Municipal Pool Account	\$	36,645.01	\$	-	\$	-	\$	-	\$	36,645.01	Assigned	3,874,258.46	10,270,021.85
Hometown National Bank - Acct #110741 Peru Municipal Pool Acct Certificate of Deposit Investments	\$	95,462.94	\$	-	\$	-	\$	-	\$	95,462.94	Assigned	3,874,258.46	10,365,484.79
Veteran's Park Memorial Account Hometown National Bank - Acct #105853	\$	11,822.14	\$	-	\$	-	\$	-	\$	11,822.14	Restricted	3,874,258.46	10,377,306.93
Cemetery Reserve-Copeland Donation Illinois Fund - Mercantile Bank - Acct #4348664122	\$	111,513.08	\$	-	\$	-	\$	10.68	\$	111,523.76	Restricted	3,874,258.46	10,488,830.69
Covid-19 Relief Fund Hometown National Bank - Acct #105853	\$	3,250.00	\$	-	\$	-	\$	-	\$	3,250.00	Restricted	3,874,258.46	10,492,080.69

Fund Description Financial Institution - Account #	Previous Period Balance	Receipts	Disbursements	Interest Earned	End of Period Balance	Balance Use Definition
SPECIAL REVENUE FUNDS						
Insurance Fund						
Heartland - HRA/FSA - Acct #6506569	\$917,896.90	\$126,115.54	(91,887.28)	\$37.72	\$952,162.88	Committed
Garbage Fund Peru Federal Account #161314228/#162310209	\$10,312.19	\$84,842.73	(67,682.18)	\$3.66	\$27,476.40	Committed
Motor Fuel Tax Fund Hometown National Bank - Acct #72660101	\$1,499,855.58	\$28,132.14	\$0.00	\$429.75	\$1,528,417.47	Restricted
Peru Police Drug Enforcement, Impound & Equipment Fund						
Peru Federal Account Acct #161317890 Midland States Bank Acct #5405000027	\$137,580.43 \$111,226.63	\$0.00 \$1,688.00	\$0.00 (\$121.50)	\$31.10 \$0.94	\$137,611.53 \$112,794.07	Restricted Restricted
Total Peru Police Drug Enforcement, Impound \$250,405.60	\$111,220.00	ψ1,000.00	(#121.50)	φ0.04	ψ ( 12,104.07	restricted
& Equipment Fund						
Recreation Fund						
Heartland Acct #6506399	\$0.00	\$0.00	\$0.00	\$0.00	\$0.00	Committed
TIF 1 Fund						
Heartland Acct #6506410	\$0.00	\$0.00	\$0.00	\$0.00	\$0.00	Committed
TIF 2 Fund - Peru Industrial Heartland Acct #6506410	\$636,405.83	\$115.50	(\$144,874.76)	\$15.47	\$491,662.04	Committed
TIF 3 Fund - North Peru	\$500,100.00	¢110.00	(0111,011110)	¢ loi li	\$ 10 1,00±10 1	Commen
Heartland Acct #6506410	\$77,165.89	\$29.96	(\$46,398.99)	\$1.87	\$30,798.73	Committed
TIF 4 Fund - Downtown Heartland Acct #6506410	\$89,461.78	\$11,176.01	(\$20,447.72)	\$2.17	\$80,192.24	Committed
TIF 5 Fund - Peru Mall	φ03, <del>4</del> 01.70	φ11,170.01	(\$20,447.72)	Ψ2.17	\$00,102.24	Gommacu
Heartland Acct #6506410	(\$3,750.00)	\$0.00	(\$1,969.90)	\$0.00	(\$5,719.90)	Committed
TOTAL SPECIAL REVENUE FUNDS \$3,355,395.46						
TRUST FUNDS						
Community Development Assistance Grant Trust Fund Heartland - Acct #3018792	\$81,844.66	\$0.00	\$0.00	\$1.39	\$81,846.05	Restricted
TOTAL TRUST FUNDS (Excludes Pension \$81,846.05 Trust Funds)						

Fund Description Financial Institution - Account #	Previous Period Balance	Receipts	Disbursements	Interest Earned	End of Period Balance	Balance Use Definition
ENTERPRISE FUNDS						
Electric Light Enterprise Fund Operating Accounts						
Operating Checking Account	\$124,812.78	\$4,055,542.20	(\$3,586,385.02)	\$10.07	\$593,980.03	Unassigned
Heartland - Acct #6506429						
Operating Revenue Checking Account Peru Federal Account #161314228/#162310209	\$3,718,964.93	\$3,704,634.56	(\$3,588,671.19)	\$1,321.17	\$3,836,249.47	Unassigned
Electric Revenue - Operating Reserve	\$756,604.10	\$0.00	\$0.00	\$12.85	\$756,616.95	Unassigned
Midland States Bank Acct #5405000523	<i>\\\</i> 00,004.10	<b>\$0.00</b>	\$0.00	¢12.00	\$100,010.00	onaooignou
Electric Reimbursement Checking Account	\$223,048.89	\$0.00	\$0.00	\$22.73	\$223,071.62	Unassigned
Heartland - Acct #6506429						
Electric Reserve DA Davidson Acct #18929160	\$1,104,525.79	\$100,000.00	(\$7,176.23)	\$2,669.69	\$1,200,019.25	Unassigned
Electric Scrap Metal Account	\$53,563.80	\$0.00	\$0.00	\$0.91	\$53,564.71	Restricted
Midland States Bank Acct #5405000523	<i>\$00,000.00</i>	<b>\$0.00</b>	40.00	<b>\$0.01</b>	¢00,00	,
Guaranteed Light Deposit Checking Account	\$454,579.27	\$8,000.00	(\$5,869.64)	\$161.49	\$456,871.12	Restricted
Peru Federal Account #161314228/#162310209			(6700 000 00)			
Operating Reserve Accounts Heartland Bank - Acct #5840023088	\$5,143,800.98	\$10,621.45	(\$500,220.82)	\$335.34	\$4,654,536.95	Unassigned
Treatilatio Datik - Acci #3040023060						
Electric Light Enterprise Fund Investments						
Certificate of Deposit Investments for Self Insurance Reserve	\$3,043,823.78	\$0.00		\$1,032.65	\$3,044,856.43	Committed
Certificate of Deposit Investments for Operating Reserve	\$3,395,215.33	\$500,000.00	(\$100,000.00)	\$661.85	\$3,795,877.18	Unassigned
Certificate of Deposit Investments for Guaranteed Light Deposits	\$281,529.63	\$0.00		\$64.80	\$281,594.43	Restricted
Total Electric Light Enterprise Fund \$18,897,238.14 Operating and Investment Accounts						
Operating and investment Accounts						
Electric Light Fund Enterprise Bond Accounts						
2017 Bond Reserve	\$885,362.59	\$96,029.17	\$0.00	\$57.72	\$981,449.48	Restricted
Heartland Bank - Acct #5840023088	\$000,002.00	••••			+++++++++++++++++++++++++++++++++++++++	
Total Electric Light Enterprise Fund Bond \$981,449.48						
Accts \$561,445.46						
Total Electric Light Enterprise Fund \$19,878,687.62						
Operating, Investment and Bond Accts						
Illinois Valley Regional Airport Enterprise Fund	(\$110,348.60)	\$8,787.45	(\$18,129.52)	\$0.00	(\$119,690.67)	Unassigned
Peru Federal Account #161314228/#162310209	(\$110,040.00)		(\$10,120.02)	ψ0.00	(#110,000.07)	Shassigned
Farm Cash Rent Account - Hertz Management - Heartland	\$3,418.96	\$0.00	\$0.00	\$0.08	\$3,419.04	Unassigned
Total Illinois Valley Regional Airport \$ (116,271.63)						
Enterprise Fund						

Fund Description Financial Institution - Account #		Previous Period Balance	Receipts	Disbursements	Interest Earned	End of Period Balance	Balance Use Definition
Landfill Enterprise Fund							
Operating Checking Account		\$402,484.41	\$3,222.21	(\$7,435.80)	\$142.98	\$398,413,80	Unassigned
Peru Federal Account #161314228/#162310209		÷··=,····	•••	(+ · / · /	•	,	0
Landfill No. 3 Closure/Post Closure Money Market Accoun	t	\$132,011.67	\$0.00	\$0.00	\$8.61	\$132,020.28	Restricted
Heartland -Acct.5840023088							
Landfill Compost Site Reserve		\$121,077.37	\$0.00	\$0.00	\$294.10	\$121,371.47	Restricted
General Reserve Certificate of Deposit Investments		\$454,009.01	\$0.00	\$0.00	\$0.00	\$454,009.01	Unassigned
Post Closure Reserve Investments		\$120,476.98	\$0.00	\$0.00	\$0.00	\$120,476.98	Restricted
Total Landfill Enterprise Fund	\$1,226,291.54						
Waterworks & Sewerage System Enterprise Fund Area 4 & 6 Loan Payment Reserve					- /		o
Heartland - Acct #5840023088		\$192,041.03	\$19,194.00	\$0.00	\$12.52	\$211,247.55	Committed
Guaranteed Water Deposit Checking Account Peru Federal Account #161314228/#162310209		\$43,221.35	\$1,000.00	(\$670.00)	\$15.35	\$43,566.70	Restricted
Series 2010 Debt Service Fund		ψ-τ0,221.00	φ1,000.00	(\$070.00)	φ10.00	\$40,000.70	Repuiled
Bank of New York Mellon Acct #778107		\$37,633.86	\$18,791.46	\$0.00	\$0.28	\$56,425.60	Restricted
Total Waterworks & Sewerage System Enterprise Fund	\$311,239.85						
TOTAL ENTERPRISE FUNDS	\$21,299,947.38						
FUND BALANCES							
Fund Type	Amount		GASB STATEMENT 5	4 FUND CLASSIFI	CATIONS	Amount	
General Fund	\$10,492,080.69		<b>Restricted Fund Bala</b>	\$9,793,500.65			
Special Revenue Funds	3,355,395.46		Committed Fund Bala	inces		\$5,632,899.89	
Trust Funds	81,846.05	Assigned Fund Balances				\$132,107.95	
Enterprise Funds	21,299,947.38		Unassigned Fund Bal	\$19,670,761.09			
Total Of All Fund Types	\$35,229,269.58		Total of All Fund Cha	· · · · · · · · · · · · · · · · · · ·		\$35,229,269.58	•

.

#### CONCENTRATION REPORT FOR APPROVED DEPOSITORIES AND INVESTMENTS

		FDIC Insurance	Market Value Of Pledged	Deposit Risk
Financial Institution/Account(s) Description	Amount	of Accounts	Collateral*	Exposure
The Illinois Funds	\$7,663,147	N/A	N/A	-
Hometown National Bank Transaction Accounts Hometown National Bank CD Investments	\$1,702,356 \$473,706	\$250,000 See Above	\$2,145,356	-
Midland Bank Transaction Accounts Midland Bank CD Investments	\$922,976 \$95,463	\$250,000 See Above	<sub>.</sub> \$782,942	-
Peru Federal Savings Transaction Accounts Peru Federal Savings CD Investments	\$5,587,520 \$1,629,127	\$250,000 See Above	\$6,165,302	801,344
Heartland Transaction Accounts	\$8,529,184	\$250,000	\$10,502,777	-
La Salle State Bank CD Investments	\$1,333,869	\$250,000	\$910,242	173,627
Streator Onized Credit Union CD	\$257,861	\$250,000	\$0	7,861
Central Bank CD Investments	\$1,118,134	\$250,000	\$445,000	423,134
First State Bank of Mendota CD	\$410,483	\$250,000	\$410,483	-
Negotiable Certificates of Deposit Investments	<sup>*</sup> \$3,950,979	\$3,950,979	N/A	-
Edward Jones - Money Markets	\$48,020	\$499,000	N/A	-
Bank of New York Mellon Bond Accounts	\$56,426	N/A	\$56,426	-
First Federal Savings Bank CD	\$250,000	\$250,000	\$0	-
DA Davidson Cash	\$1,200,019	N/A	N/A	
Total	\$35,229,269,58	Total Depos	it Risk Exposure	1,405,967

#### FIREFIGHTER'S PENSION TRUST FUND

Financial Institution	Investment Type	Previous Period Balance	Receipts or Inc In Market Value	Disbursements or Loss of Market Value	End of Period Balance
Hometown National Bank - Trustee	Multiple Investments	\$3,064,685.20	\$37,926.74	\$ (11,830.44)	\$3,090,781.50
POLICE PENSION TRUST FUND					
Financial Institution	Investment Type	Previous Balance	Receipts or Inc In Market Value	Disbursements or Loss of Market Value	End of Period Balance
Hometown National Bank - Trustee	Multiple Investments	\$13,513,567.12	\$117,720.54	\$ (91,748.29)	\$13,539,539.37
COMBINED OPERATING ACCOUNT STATUS					
Peru Federal Account #161314228/#162310209					
Fund Operating Checking Account Description	Operating Balance	Negative Balance	<u>.</u>		
Electric Fund - Guaranteed Light Deposits	\$456,871		-		
Electric Fund Operating Reserve	\$3,836,249				
Garbage Fund	\$27,476				
Illinois Valley Regional Airport	(\$119,691)	(\$119,691)			
Landfill Operating	\$398,414				
Motel Tax	\$800,224				
Water & Sewer - Guaranteed Water Deposits	\$43,567		-		
Totals	\$5,443,110	(\$119,691)	I		
Guaranteed Deposit Adjustments					
Less Electric Fund - Guaranteed Light Deposits	(\$456,871)			;	
Less Water & Sewer - Guaranteed Water Deposits	(\$43,567)				
Net Funds Available in Combined Operating Account	\$4,942,673				

#### FUND INVESTMENTS

FUND INVESTIGENTS							
							Balance Use
Fund	Financial Firm	Investment Type	Account #	Balance	Rate	Maturity Date	Definition
General Fund							
Operating Reserve	Peru Federal Savings Bank	CD	182000028	\$153,724.94	1.64%	2-Apr-21	Unassigned
Operating Reserve	Peru Federal Savings Bank	CD	183000005	\$102,639.97	1.74%	2-Oct-21	Unassigned
Operating Reserve	Home Federal Bank	CD	47310PBB0	\$100,000.00			Unassigned
Operating Reserve	Peru Federal Savings Bank	CD	10181037064	\$265,213.52			Unassigned
Operating Reserve	BMW Bank of North America	CD	05580ATG9	\$200,000.00			Unassigned
Operating Reserve	Peru Federal Savings Bank	CD	10160000985	\$370,984.88			Unassigned
Operating Reserve	LaSalle State Bank	CD	80016183	\$413,410.75	1.66%	5-Mar-23	Unassigned
Total General Fund				\$1,605,974.06			
Landfill Enterprise Fund							
Operating Reserve	Patriot Bank NA	CD	70337MCT3	\$50,000.00	2.80%	26-Apr-21	Unassigned
Landfill Fund - Reserve for Post Closure	Hometown National Bank	CD	76600601002	\$120,476.98	1.20%	15-May-21	Restricted
Landfill Fund - Compost Site Resv for Closure	Peru Federal Savings Bank	CD	10160001004	\$121,371.47	2.90%	13-Jan-22	Restricted
Operating Reserve	LaSalle State Bank	CD	80016406	\$404,009.01	2.02%	6-Sep-22	Restricted
Total Landfill Enterprise Fund				\$695,857.46			
Electric Light Enterprise Fund							
Electric Light Fund - Operating Reserve	Patriot Bank NA	CD	70337MCT3	\$200,000.00	2.80%	26-Apr-21	Unassigned
Electric Light Fund - Operating Reserve	First Service Bank	CD	33640VCH9	\$250,000.00	2.80%	14-May-21	Unassigned
Electric Light Fund - Operating Reserve	Streator Onized Credit Union (5	50 CD	70344	\$128,930.75	2.89%	19-Jul-21	Unassigned
Electric Light Fund - Operating Reserve	Sallie Mae Bank	CD	795450U60	\$250,000.00	3.00%	9-Aug-21	Unassigned
Electric Light Fund - Operating Reserve	Hanmi Bank	CD	410493DL1	\$250,000.00	2.95%	17-Aug-21	Unassigned
Electric Light Fund - Operating Reserve	Southwest National Bank	CD	845182BQ6	\$100,000.00	2.90%	24-Aug-21	Unassigned
Electric Light Fund - Operating Reserve	Central Bank	CD	107681	\$500,000.00	50.00%	3-Sep-21	Unassigned
Electric Light Fund - Operating Reserve	Comenity Capital Bank	CD	20033ASN7	\$250,000.00	1.70%	12-Oct-21	Unassigned
Electric Light Fund - Operating Reserve	Central Bank	CD	106116	\$103,234.51	3.20%	6-Mar-22	Unassigned
Electric Light Fund - Operating Reserve	Raymond James Bank	CD	75472RAS0	\$250,000.00	1.70%	30-Jun-22	Unassigned
Electric Light Fund - Operating Reserve	BMW Bank of North America	CD	0580AUL6	\$50,000.00	1.70%	29-Jul-22	Unassigned
Electric Light Fund - Operating Reserve	First Federal Savings Bank	CD	4020017127	\$250,000.00	2.30%	16-Aug-22	Unassigned
Electric Light Fund - Operating Reserve	Hometown National Bank	CD	76600601003	\$353,228.63	1.85%	30-Sep-22	Unassigned
Electric Light Fund - Operating Reserve	First State Bank Mendota	CD	1023246143	\$410,483.29	1.92%	17-Nov-22	Unassigned
Electric Light Fund - Operating Reserve	Morgan Stanley Bank	CD	61760A4U0	\$250,000.00	1.85%	17-Nov-22	Unassigned
Electric Light Fund - Operating Reserve	Wells Fargo Bank	CD	949763S64	\$150,000.00	1.90%	30-Jan-23	Unassigned
Electric Light Fund - Operating Reserve	Axos Bank	CD	05465DAF5	\$50,000.00	1.55%	28-Mar-22	Unassigned
Total Operating Reserve				\$3,795,877.18			

#### FUND INVESTMENTS

			•				
Fund	Circon sight Circo		A	Datasa	<b>D</b> (		Balance Use
	Financial Firm	Investment Type	Account #	Balance	Rate	Maturity Date	Definition
Electric Light Fund - Self Insurance Reserve	LaSalle State Bank	CD	80014765	\$112,439.81		23-Mar-21	Committed
Electric Light Fund - Self Insurance Reserve	UBS Bank USD	CD	90348JCP3	\$250,000.00		1-Jun-21	Committed
Electric Light Fund - Self Insurance Reserve	Live Oak Banking Co	CD	538036DZ4	\$150,000.00		10-Jun-21	
Electric Light Fund - Self Insurance Reserve	Somerset Trust Co	CD	835104BW9	\$150,000.00		30-Jul-21	Committed
Electric Light Fund - Self Insurance Reserve	LaSalle State Bank	CD	80016405	\$404,009.01		6-Sep-21	Committed
Electric Light Fund - Self Insurance Reserve	Ally Bank UT	CD	02007GGF4	\$150,000.00		29-Nov-21	Committed
Electric Light Fund - Self Insurance Reserve	Merrick Bank	CD	59013J5D7	\$150,000.00		29-Nov-21	Committed
Electric Light Fund - Self Insurance Reserve	Enerbank USA	CD	29278TEL0	\$50,000.00		30-Nov-21	Committed
Electric Light Fund - Self Insurance Reserve	Medallion Bank Utah	CD	58404DCY5	\$250,000.00		13-Dec-21	Committed
Electric Light Fund - Self Insurance Reserve	Peru Federal Savings Bank	CD	10160000993	\$195,249.76			Committed
Electric Light Fund - Self Insurance Reserve	Central Bank	CD	106439	\$308,939.95		13-Jan-22	Committed
Electric Light Fund - Self Insurance Reserve	Central Bank	CD	106151	\$205,959.91		19-May-22	Committed
Electric Light Fund - Self Insurance Reserve	Peru Federal Savings Bank	CD	10160001020	\$267,278.61		26-Jun-22	Committed
Electric Light Fund - Self Insurance Reserve	Morgan Stanley Bank	CD	61690UJU5	\$150,979.38		8-Aug-22	Committed
Electric Light Fund - Self Insurance Reserve	Wells Fargo Bank	CD	949495AT2	\$250,000.00	1.90%	30-Jan-23	Committed
Total Self Insurance Reserve				\$3,044,856.43			
Electric Light Fund - Guaranteed Deposits	Peru Federal Savings Bank	CD	181000008	\$152,663.69	1.54%	2-Oct-20	Restricted
Electric Light Fund - Guaranteed Deposits	Streator Onized Credit Union (5	CD	70344	\$128,930.74	2.89%	19-Jul-21	Restricted
Total Guaranteed Light Deposits				\$281,594.43			
<b></b>							
Total Electric Light Fund Enterprise				\$7,122,328.04			
Peru Municipal Pool Account		·					
Municipal Pool Account	Midland States Bank	CD	8484945406	\$95,462.94	1.80%	29-Oct-22	Assigned
Total Peru Municipal Pool Account				\$95,462.94			
Total Fund Investments				\$9,519,622.50			
Certificate of Deposit Investments by Depo	s Amount	•					
Purchased Negotiable Certificates of Deposit	\$3,950,979.38						
Central Bank Certificates of Deposit							
•	\$1,118,134.37						
Midland State Certificates of Deposit	\$95,462.94						
LaSalle State Bank Certificates of Deposit	\$1,333,868.58						
Hometown Bank Certificates of Deposit	\$473,705.61						
Peru Federal Savings Bank	\$1,629,126.84						
First State Bank of Mendota	\$410,483.29						
Steator Onized Credit Union	\$257,861.49						
First Federal Savings Bank	\$250,000.00						
Total Certificate of Deposit Investments	\$9,519,622.50						

### CITY CLERK'S REPORT OF CASH RECEIVED MARCH 2021

	MARCH 2021
GENERAL FUND	
Road & Bridge property tax	667.50
Municipal sales tax -December sales	597,424.97
HRT-Parkside -December sales	193,120.77
HRT-Infrastructure -December sales	193,120.77
Use tax	61,244.25
Telecommuncations tax	12,520.54
Personal Property Replacement tax	12,516.59
State Income tax	79,535.18
Cannabis use tax	903.52
Annual pull tabs licenses	-
Video gaming municipal share-Dec	14,877.63
Motel tax	19,297.32
Health insurance reimbursements	4,233.43
Miscellaneous licenses	70.00
Dog licenses	-
Liquor license	
Contractor licenses	4,300.00
	689.45
Police fines/copies/misc Circuit Court fines	1,740.04
	2,944.76
Adjudication fines	2,944.70
Grass liens	- 150.00
Police false alarms	150.00
Fire Department service calls	
AT&T franchise-monthly	755.55
Comcast franchise-quarterly	-
Utility Fund franchise-monthly	139,568.42
Building Permits	1,049.97
Inspection fees	-
Filing fee	200.00
Engineer review fees	1,702.20
Accident damage reimbursement	926.79
WC wage reimbursement	-
Telecomm tower rent	7,716.18
Key Outdoor-sign rent	550.00
Cemetery lots	2,850.00
Burial permits	2,600.00
Cemetery niche	-
Baseball field fees	600.00
IVAR Donations	65.00
CSO donation to celebration fund	`
Eakas-fitness room donation	500.00
Lunan Corp-annual ROW license	562.75
IVRD accounting	-
State of IL-highway safety grant	-
State of IL-Rebuld IL	113,080.17
Ameren-overpay Plank Rd project	2,214.24
Total General Fund	

\$ 1,474,397.99

#### CITY CLERK'S REPORT OF CASH RECEIVED MARCH 2021

#### POLICE DRUG ENFORCE/IMPOUND/EQUIP FUND

Drug fine/forfeiture income Impound fees	- 1,550.00	
Other revenue	138.00	
Total Police Drug/Impound Fund		\$ 1,688.00
INSURANCE FUND General Fund-flexpay PR deductions Utility Fund-HRA reimbursements General Fund-HRA reimbursements	4,764.18 3,430.66 6,696.16 28,829.60	
Utility Fund-March funding General Fund-March funding	82,394.94	<u>\$ 126,115.54</u>
GARBAGE FUND Yard bag stickers Utility receipts <i>Total Garbage Fund</i>	- 84,842.73	<u>\$ 84,842.73</u>
MOTOR FUEL TAX FUND St of IL-February MFT allotment St of IL-Renewal Funds St of IL-High Growth <i>Total Motor Fuel Tax Fund</i>	15,519.62 12,612.52 	<u>\$ 28,132.14</u>
PERU INDUSTRIAL PARK TIF Property taxes Total Peru Industrial Park TIF	115.50	<u>\$ 115.50</u>
NORTH PERU TIF Property taxes <i>Total North Peru TIF</i>	29.96	<u>\$29.96</u>
PERU DOWNTOWN TIF Property taxes Total Peru Downtown TIF	11,176.01	<u>\$ 11,176.01</u>

#### CITY CLERK'S REPORT OF CASH RECEIVED MARCH 2021

UTILITY FUND Utility receipts Reconnect fees NSF fees Fiber optic rent Scrap metal Accident damages Water meter/supplies Labor & supplies Sale of loads of water	3,143,394.82 - 3,774.98 - 9,036.35 5,138.00 - - 3,757.50	
Wastewater analysis IL Dept Transportation-traffic signal maint	23,539.30	
AT&T-pole rental	6,978.50	
Credit card service charges		
		\$ 3,195,619.45
Total Electric Fund		
GUARANTEED DEPOSIT FUND	8,000.00	
Electric utility deposits Water utility deposits	1,000.00	
Water utility deposits		\$ 9,000.00
Total Guaranteed Deposit Fund		<u> </u>
LANDFILL FUND		
Utility receipts	3,202.21	
Chipper accounts receivable	20.00	
Total Landfill Fund		\$ 3,222.21
AIRPORT OPERATIONS Hangar rentals Land leases	8,080.00 401.05	
St of Illinois-grant Midwest Avtech-flowage fees	306.40	
Total Airport Operations Fund	000.40	\$ 8,787.45
Total Allport Operations Fund		φ 0,707.40

TOTAL ALL FUNDS

\$ 4,943,126.98

David R Bartley, City Clerk

2020-2021

	2020-HRT 1.0%	YTD Total	Incr (Decr)	2021-HRT 1.0%	YTD Total	Incr (Decr)
Jan-Use tax	29,448.57			30,027.01		······
Jan-Telecom tax	13,397.91			12,204.34		
Jan-Sales	445,739.54			508,176.43		
Jan-Home Rule	272,983.36			318,400.40		
Jan-Cannabis Use	961.33			1,166.55		
Jan-Total	762,530.71	762,530.71	38,756.01	869,974.73	869,974.73	107,444.02
						,
Feb-Use tax	25,591.24			-		
Feb-Telecom tax	14,330.52			-		
Feb-Sales	587,835.18			-		
Feb-Home Rule	277,215.04			-		
Feb-Cannabis Use	485.10			-		
Feb-Total	905,457.08	1,667,987.79	157,762.66	-	869,974.73	
Mar-Use tax	32,553.64			-		
Mar-Telecom tax	13,776.65			-		
Mar-Sales	465,271.46			-		
Mar-Home Rule	278,157.76			-		
Mar-Cannabis Use	375.74			-		
Mar-Cannabis Ose	790,135.25	2,458,123.04	(112,406.03)		869,974.73	
iviai-i otai	730,133.23	2,430,123.04	(112,400.00)		000,014.10	
Apr-Use tax	34,462.67			-		
Apr-Telecom tax	14,441.50			-		
Apr-Sales	445,269.70			-		
Apr-Home Rule	267,509.39			-		
Apr-Cannabis Use	502.48			-		
Apr-Total	762,185.74	3,220,308.78	(152,779.82)		869,974.73	
May-Use tax	38,326.91			-		
May-Telecom tax	12,732.75			-		
May-Sales	520,653.80			-		
May-Home Rule	329,324.61			-		
May-Cannabis Use	572.87			-		
May-Total	901,610.94	4,121,919.72	(47,637.87)	_	869,974.73	
inay-rotar	001,010.04	4,121,010112	(11,001.01)			
Jun-Use tax	38,693.55			-		
Jun-Telecom tax	13,282.04			-		
Jun-Sales	564,559.03	1025-017		-		
Jun-Home Rule	358,772.69			-		
Jun-Cannabis Use	776.33			-		
Jun-Total	976,083.64	5,098,003.36	53,895.03	-	869,974.73	
Jul-Use tax	39,126.69					
Jul-Telecom tax	13,845.27			-		
Jul-Sales	538,936.15					
Jul-Home Rule	336,421.52			-		
Jul-Cannabis Use	507.89		-			
Jul-Total	928,837.52	6,026,840.88	(47,756.03)	-	869,974.73	
		-,,	(,			
Aug-Use tax	37,257.88			-		
Aug-Telecom tax	12,871.06			-		
Aug-Sales	531,342.77			-		
Aug-Home Rule	332,087.94	and the second		-		
Aug-Cannabis Use	575.18		(12,974.95)	-	869,974.73	
Aug-Total	914,134.83	6,940,975.71		-		

Sep-Telecom tax       12,895,08       -       -         Sep-Sales       534,060.19       -       -         Sep-Cannabis Use       494,59       -       -         Sep-Total       926,815.32       7,867,791.03       29,893.26       -       869,974.73         Oct-Use tax       40,728.27       -       -       -       -         Oct-Telecom tax       12,748.93       -       -       -         Oct-Telecom tax       550,414.71       -       -       -         Oct-Telecom tax       12,748.93       -       -       -         Oct-Telecom tax       12,748.93       -       -       -         Oct-Telecom tax       12,77.85       8,821,068.88       5,601.19       -       869,974.73         Oct-Cannabis Use       1,138.05       -       -       -       -         Nov-Use tax       43,401.10       -       -       -       -         Nov-Sales       517,702.12       -       -       -       -       -         Nov-Cannabis Use       916,52       -       -       -       -       -       -       -       -       -       -       -       -       -       - <th></th> <th>3</th> <th>2020-HRT 1.0%</th> <th>YTD Total</th> <th>Incr (Decr)</th> <th>202</th> <th>1-HRT 1.0%</th> <th>YTD Total</th> <th>Incr (Decr)</th>		3	2020-HRT 1.0%	YTD Total	Incr (Decr)	202	1-HRT 1.0%	YTD Total	Incr (Decr)
Sep-Telecom tax       12,995,08       -       -         Sep-Sales       544,060.19       -       -         Sep-Cannabis Use       494,69       -       -         Sep-Cannabis Use       496,89       -       -         Sep-Cannabis Use       496,89       -       -         Sep-Total       926,815.32       7,867,791.03       29,893.26       -         Oct-Use tax       12,748.93       -       -       -         Oct-Telecom tax       12,748.93       -       -       -         Oct-Grainabis Use       1,130.05       -       -       -         Oct-Total       952,777.85       8,821,068.88       5,601.19       -       869,974.73         Nov-Use tax       43,401.10       -       -       -       -         Nov-Use tax       12,671.27       -       -       -       -         Nov-Cannabis Use       916,254.14       -       -       -       -         Nov-Cannabis Use       916,254.14       -       -       -       -         Dec-Use tax       61,244.25       -       -       -       -       -         Dec-Canabis Use       903.62       -       -	Sep-Use tax		38,870.40				-		
Sep-Sales         534,060.19         -           Sep-Cannabis Use         494,59         -           Sep-Cannabis Use         494,59         -           Sep-Torat         926,815.32         7,867,791.03         29,893.26         -           Oct-Use tax         40,728.27         -         -         -           Oct-Use tax         40,728.27         -         -         -           Oct-Sales         550,414.71         -         -         -           Oct-Total         953,277.85         8,821,068.88         5,601.19         -         869,974.73           Oct-Total         953,277.85         8,821,068.88         5,601.19         -         -           Nov-Use tax         12,671.27         -         -         -         -           Nov-Telecom tax         12,671.27         -         -         -         -           Nov-Tasles         517,702.12         -         -         -         -         -           Nov-Total         916,255.15         9,737,324.03         (13,048.42)         -         869,974.73         -         -         -         -         -         -         -         -         -         -         -         -<	Sep-Telecom tax						-		
Sep-Total         340,495,06         -         -           Sep-Cannabis Use         494,59         -         -         869,974.73           Oct-Use tax         40,728,27         -         -         869,974.73           Oct-Use tax         12,748,93         -         -         -           Oct-Telecom tax         12,748,93         -         -         -           Oct-Total         348,247,89         -         -         -           Oct-Total         953,277.85         8,821,068.88         5,601.19         -         -           Oct-Total         953,277.85         8,821,068.88         5,601.19         -         -         -           Nov-Use tax         43,401.10         -         -         -         -         -           Nov-Sales         916,52         -         -         -         -         -           Nov-Total         916,255.15         9,737,324.03         (13,048.42)         -         869,974.73         -         -           Dec-Telecom tax         12,520.54         -         -         -         -         -         -         -         -         -         -         -         -         -         -	Sep-Sales						-		
Sep-Cannabis Use         494.59         -         869,71.3           Sep-Total         926,815.32         7,867,791.03         29,893.26         -         869,974.73           Oct-Use tax         40,728.27         -         -         669,974.73         -           Oct-Use tax         12,748.93         -         -         -         -           Oct-Sales         550,414.71         -         -         -         -           Oct-Cannabis Use         1,138.05         -         -         -         -           Oct-Cannabis Use         1,138.05         -         -         -         -           Nov-Use tax         43,401.10         -         -         -         -         -           Nov-Sales         517,702.12         - <td></td> <td></td> <td></td> <td></td> <td></td> <td></td> <td>-</td> <td></td> <td></td>							-		
Sep-Total         926,815.32         7,867,791.03         29,893.26         -         869,974.73           Oct-Use tax         12,748,93         - </td <td></td> <td></td> <td></td> <td></td> <td></td> <td></td> <td>-</td> <td></td> <td></td>							-		
Oct-Use tax         40,728.27         -           Oct-Telecom tax         12,748.93         -         -           Oct-Sales         550,414.71         -         -         -           Oct-Canabis Use         1,138.05         -         -         -           Oct-Canabis Use         1,138.05         -         -         -           Oct-Total         953,277.85         8,821,068.88         5,601.19         -         869,974.73           Nov-Use tax         12,671.27         -         -         -         -           Nov-Telecom tax         12,671.27         -         -         -         -           Nov-Total         916,525         9,737,324.03         (13,048.42)         -         869,974.73           Nov-Total         916,525         9,737,324.03         (13,048.42)         -         869,974.73           Dec-Use tax         61,244.25         -         -         -         -           Dec-Use tax         61,244.25         -         -         -         -           Dec-Telcom tax         12,520.54         -         -         -         -           Dec-Total         10,795,658.85         30,809.36         -         -				7.867.791.03	29.893.26			869.974.73	
Oct-Telecom tax         12,748.93         -         -           Oct-Sales         550,414.71         -         -           Oct-Canabis Use         1,138.05         -         -           Nov-Use tax         43,401.10         -         -           Nov-Telecom tax         12,671.27         -         -           Nov-Sales         517.702.12         -         -           Nov-Canabis Use         916,52         -         -           Nov-Total         916,52.51         9,737,324.03         (13,048.42)         -           Nov-Total         916,52.51         9,737,324.03         -         -           Dec-Use tax         61,244.25         -         -         -           Dec-Telecom tax         12,520.54         -         -         -           Dec-Canabis Use         903,52         -         -         -           TOTAL         10,795,658.85         30,809.36         -         -         -           BREAKDOWN         <	•							··· <b>,</b> ····	
Oct-Sales         560,414.71         -         -         -           Oct-Mome Rule         348,247.89         -         -         -         -           Oct-Cannabis Use         1,138.05         -         -         -         -         -           Nov-Use tax         43,401.10         -         -         -         -         -         -           Nov-Use tax         12,671.27         -         -         -         -         -         -           Nov-Use tax         12,671.27         -							-		
Oct-Home Rule         348,247.89         -         -         -         -           Oct-Cannabis Use         1,138.06         - <td>Oct-Telecom tax</td> <td></td> <td>12,748.93</td> <td></td> <td></td> <td></td> <td>-</td> <td></td> <td></td>	Oct-Telecom tax		12,748.93				-		
Oct-Cannabis Use         1,138.05         -         -         869,974.73           Nov-Use tax         43,401.10         -         -         869,974.73           Nov-Use tax         12,671.27         -         -         -           Nov-Sales         517,702.12         -         -         -           Nov-Home Rule         341,564.14         -         -         -           Nov-Cannabis Use         916,525         9,737,324.03         (13,048.42)         -         869,974.73           Dec-Use tax         61,244.25         -         -         -         -           Dec-Use tax         61,244.25         -         -         -         -           Dec-Telecom tax         12,520.54         -         -         -         -           Dec-Telecom tax         11,058,334.82         10,795,658.85         30,809.36         -         -         -           TOTAL         10,795,658.85         30,809.36         -         -         -         -           BREAKDOWN         -         -         -         -         -         -         -         -         -         -         -         -         -         -         -         -	Oct-Sales		550,414.71				-		
Oct-Total         953,277.85         8,821,068.88         5,601.19         -         869,974.73           Nov-Use tax         43,401.10         -         -         -         -           Nov-Sales         517,702.12         -         -         -         -           Nov-Falecom tax         12,671.27         -         -         -         -           Nov-Sales         517,702.12         -         -         -         -           Nov-Total         916,255.15         9,737,324.03         (13,048.42)         -         869,974.73           Dec-Use tax         61,244.25         -         -         -         -           Dec-Use tax         61,244.25         -         -         -         -           Dec-Sales         597,424.97         -         -         -         -           Dec-Cannabis Use         903.62         -         -         -         -           Dec-Total         10,795,658.85         30,809.36         -         869,974.73         107,444.02           BREAKDOWN         -         -         -         -         -         -         -           Sales Tax         459,705.17         52.0%         30,027.01	Oct-Home Rule		348,247.89				=		
Oct-Total         953,277.85         8,821,068.88         5,601.19         -         869,974.73           Nov-Use tax         43,401.10         -         -         -         -           Nov-Use tax         12,671.27         -         -         -         -           Nov-Sales         517.702.12         -         -         -         -           Nov-Home Rule         341,564.14         -         -         -         -           Nov-Total         916,255.15         9,737,324.03         (13,048.42)         -         869,974.73           Dec-Use tax         61,244.25         -         -         -         -         -           Dec-Use tax         12,520.54         -         -         -         -         -           Dec-Cannabis Use         903.62         -         <	Oct-Cannabis Use		1,138.05				-		
Nov-Telecom tax         12,671.27         -         -         -         -         -         -         -         Nov-Nov-Rule         341,564,14         -         -         Nov-Nov-Nove Rule         341,564,14         -         -         Nov-Nove Rule         341,564,14         -         -         Nov-Total         916,255.15         9,737,324.03         (13,048.42)         -         869,974.73           Dec-Use tax         61,244.25         -	Oct-Total			8,821,068.88	5,601.19		-	869,974.73	
Nov-Telecom tax         12,671.27         -         -         -         -         -         -         -         Nov-Nov-Rule         341,564,14         -         -         Nov-Nov-Nove Rule         341,564,14         -         -         Nov-Nove Rule         341,564,14         -         -         Nov-Total         916,255.15         9,737,324.03         (13,048.42)         -         869,974.73           Dec-Use tax         61,244.25         -	Nov-Use tax	$\left  \right $	43,401,10						2
Nov-Sales         517,702.12         -						1	-		
Nov-Home Rule         341,564.14         -         -           Nov-Cannabis Use         916,52         -         -           Nov-Total         916,255.15         9,737,324.03         (13,048.42)         -         869,974.73           Dec-Use tax         61,244.25         -         -         -         -           Dec-Telecom tax         12,520.54         -         -         -           Dec-Sales         597,424.97         -         -         -           Dec-Telecom tax         12,520.54         -         -         -           Dec-Total         386,241.54         -         -         -           Dec-Total         10,058,334.82         10,795,658.85         30,809.36         -         869,974.73         -           TOTAL         10,795,658.85         (69,885.61)         869,974.73         107,444.02           BREAKDOWN         -         -         -         -         -           Use Tax         459,705.17         52.0%         30,027.01         -         -           Telecom tax         159,513.52         -24.2%         12,204.34         -         -           Sales Tax         6,299,209.62         1.6%         508,176.43	The reaction of the reaction of the second s						-		
Nov-Cannabis Use         916.52         -         -         869,974.73           Nov-Total         916,255.15         9,737,324.03         (13,048.42)         -         869,974.73           Dec-Use tax         61,244.25         -         -         -         -           Dec-Use tax         61,244.25         -         -         -         -           Dec-Sales         597,424.97         -         -         -         -           Dec-Cannabis Use         903.52         -         -         -         -           Dec-Total         1,058,334.82         10,795,658.85         30,809.36         -         869,974.73         -           TOTAL         10,795,658.85         (69,885.61)         869,974.73         107,444.02           BREAKDOWN         -         -         -         -         -           Use Tax         459,705.17         52.0%         30,027.01         -         -           Telecom tax         159,513.52         -24.2%         12,204.34         -         -           Sales Tax         6,299,209.62         1.6%         508,176.43         -         -           HRT-Parkside         1,934,510.47         -5.6%         159,200.20							-		4
Nov-Total         916,255.15         9,737,324.03         (13,048.42)         -         869,974.73           Dec-Use tax         61,244.25         -         -         -         -           Dec-Telecom tax         12,520.54         -         -         -         -           Dec-Sales         597,424.97         -         -         -         -         -           Dec-Home Rule         386,241.54         - <t< td=""><td></td><td><math>\left  \right </math></td><td></td><td></td><td></td><td></td><td>_</td><td></td><td></td></t<>		$\left  \right $					_		
Dec-Telecom tax       12,520.54       -       -       -         Dec-Sales       597,424.97       -       -       -         Dec-Home Rule       386,241.54       -       -       -         Dec-Cannabis Use       903.52       -       -       -         Dec-Total       1,058,334.82       10,795,658.85       30,809.36       -       -       -         TOTAL       10,795,658.85       (69,885.61)       869,974.73       107,444.02         BREAKDOWN       -       -       -       -       -       -         BREAKDOWN       - </td <td>Nov-Total</td> <td></td> <td></td> <td>9,737,324.03</td> <td>(13,048.42)</td> <td></td> <td></td> <td>869,974.73</td> <td></td>	Nov-Total			9,737,324.03	(13,048.42)			869,974.73	
Dec-Telecom tax       12,520.54       -       -       -         Dec-Sales       597,424.97       -       -       -         Dec-Home Rule       386,241.54       -       -       -         Dec-Cannabis Use       903.52       -       -       -         Dec-Total       1,058,334.82       10,795,658.85       30,809.36       -       -       -         TOTAL       10,795,658.85       (69,885.61)       869,974.73       107,444.02         BREAKDOWN       -       -       -       -       -       -         BREAKDOWN       - </td <td>Deellester</td> <td><math>\square</math></td> <td>61 044 05</td> <td></td> <td></td> <td>-</td> <td></td> <td></td> <td></td>	Deellester	$\square$	61 044 05			-			
Dec-Sales       597,424.97       -       -       -         Dec-Home Rule       386,241.54       -       -       -         Dec-Cannabis Use       903.52       -       -       -         Dec-Total       1,058,334.82       10,795,658.85       30,809.36       -       869,974.73       -         TOTAL       10,795,658.85       (69,885.61)       869,974.73       107,444.02         BREAKDOWN       10,795,658.85       (69,885.61)       869,974.73       107,444.02         BREAKDOWN       2020       %Chng over prev yr       2021       %Chng over prev yr         Use Tax       459,705.17       52.0%       30,027.01       -         Telecom tax       159,513.52       -24.2%       12,204.34       -         Sales Tax       6,299,209.62       1.6%       508,176.43       -       -         HRT-Parkside       1,934,510.47       -5.6%       159,200.20       -       -       -         HRT-Infrastucture       1,934,510.47       -5.6%       159,200.20       -       -       -         Cannabis Use       8,209.60       1,166.55       -       -       -       -       -         *       1.0ss due to State       *		$\left  \right $							
Dec-Home Rule       386,241.54 <t< td=""><td></td><td></td><td></td><td></td><td></td><td></td><td></td><td></td><td></td></t<>									
Dec-Cannabis Use       903.52       -									
Dec-Total         1,058,334.82         10,795,658.85         30,809.36         -         869,974.73         -           TOTAL         10,795,658.85         (69,885.61)         869,974.73         107,444.02           BREAKDOWN         2020         %Chng over prev yr         2021         %Chng over prev yr           Use Tax         459,705.17         52.0%         30,027.01         %Chng over prev yr           Telecom tax         159,513.52         -24.2%         12,204.34            Sales Tax         6,299,209.62         1.6%         508,176.43            HRT-Parkside         1,934,510.47         -5.6%         159,200.20            HRT-Infrastucture         1,934,510.47         -5.6%         159,200.20            Kas Age		$\square$							
TOTAL       10,795,658.85       (69,885.61)       869,974.73       107,444.02         BREAKDOWN       2020       %Chng over prev yr       2021       %Chng over prev yr         Use Tax       459,705.17       52.0%       30,027.01       52.0%       30,027.01         Telecom tax       159,513.52       -24.2%       12,204.34									
BREAKDOWN       2020       %Chng over prev yr       2021       %Chng over prev yr         Use Tax       459,705.17       52.0%       30,027.01       52.0%       30,027.01         Telecom tax       159,513.52       -24.2%       12,204.34       12,204.34       12,204.34         Sales Tax       6,299,209.62       1.6%       508,176.43       12,202.0%       12,204.34         HRT-Parkside       1,934,510.47       -56.%       159,200.20       12,202.0%       12,204.34         Cannabis Use       8,209.60       1,166.55       159,200.20       12,204.34       12,204.34         HRT-Parkside       1,934,510.47       -56.%       159,200.20       12,204.34       12,204.34         HRT-Infrastucture       1,934,510.47       -56.%       159,200.20       12,204.34       12,204.34         HRT-Infrastucture       1,934,510.47       -56.%       159,200.20       12,204.34       12,204.34         HRT-Infrastucture       1,934,510.47       -56.%       159,200.20       12,204.34       12,204.34         Cannabis Use       8,209.60       1,166.55       12,204.34       12,204.34       12,204.34         HRT-Infrastucture       1,304,510.47       -56.%       14,903.78       12,204.34       12,204.34	Dec-lotal		1,058,334.82	10,795,658.85	30,809.36		-	869,974.73	
Image: Note of the second s	TOTAL			10,795,658.85	(69,885.61)			869,974.73	107,444.02
Use Tax       459,705.17       52.0%       30,027.01         Telecom tax       159,513.52       -24.2%       12,204.34         Sales Tax       6,299,209.62       1.6%       508,176.43         HRT-Parkside       1,934,510.47       -5.6%       159,200.20         HRT-Infrastucture       1,934,510.47       -5.6%       159,200.20         Cannabis Use       8,209.60       1,166.55       11,166.55         *Loss due to State       *       59,609.54       *       4,903.78	BREAKDOWN	$\vdash$							
Use Tax       4       459,705.17       52.0%       30,027.01       Image: constraint of the system of the sy		П	2020	%	Chng over prev yr	r	2021		%Chng over prev yr
Sales Tax       6,299,209.62       1.6%       508,176.43         HRT-Parkside       1,934,510.47       -5.6%       159,200.20         HRT-Infrastucture       1,934,510.47       -5.6%       159,200.20         Cannabis Use       8,209.60       1,166.55       1         *Loss due to State       *       59,609.54       *       4,903.78	Use Tax		459,705.17		52.0%		30,027.01		
Sales Tax       6,299,209.62       1.6%       508,176.43         HRT-Parkside       1,934,510.47       -5.6%       159,200.20         HRT-Infrastucture       1,934,510.47       -5.6%       159,200.20         Cannabis Use       8,209.60       1,166.55       1         *Loss due to State       *       59,609.54       *       4,903.78			150 540 50		04.00/	-	40.004.04		
HRT-Parkside       1,934,510.47       -5.6%       159,200.20         HRT-Infrastucture       1,934,510.47       -5.6%       159,200.20         Cannabis Use       8,209.60       1,166.55	Telecom tax	$\square$	159,513.52		-24.2%		12,204.34		
HRT-Parkside       1,934,510.47       -5.6%       159,200.20         HRT-Infrastucture       1,934,510.47       -5.6%       159,200.20         Cannabis Use       8,209.60       1,166.55	Sales Tax	+	6,299,209,62		1.6%		508,176.43		
HRT-Infrastucture       1,934,510.47       -5.6%       159,200.20		$\square$							
Cannabis Use       8,209.60       1,166.55         *Loss due to State       *       59,609.54	HRT-Parkside		1,934,510.47						
*Loss due to State * 59,609.54 * 4,903.78	HRT-Infrastucture	$\square$	1,934,510.47	÷	-5.6%		159,200.20	1997 - The State of Contract	
*Loss due to State * 59,609.54 * 4,903.78	Connohio Lloo	+	8 200 60				1 166 55		
		+	0,209.00				1,100.00		
	*Loss due to State	*	59,609,54			*	4,903.78		
		+	00,000.01			-			

## Peru Police Department Monthly Report / March 2021

Date: April 26, 2021

**To:** Mayor Harl, City Clerk Bartley, and Members of the City Council

From: Chief Douglas P. Bernabei

Month/Year: March 2021

## Peru Police Department Department Roster (Serving Since)

Sworn Personnel	
Chief Douglas Bernabei	7/1/2006
Deputy Chief Robert Pyszka	10/2/1990
Commander Sarah Raymond	6/20/2004
Sergeant Edward DeGroot	12/28/1995
Detective Sergeant Dennis Hocking	9/25/1997
Sergeant Scott DeGroot	1/9/2000
Sergeant Rick Piscia	6/15/2000
Sergeant Arthur Smith	8/18/2002
Officer Adam Conness	9/16/1996
Officer Mark Credi	9/23/1997
Detective John Atkins	8/12/2002
Officer Amy Sines	9/22/2003
Officer Nick Biagioni	5/7/2007
Officer Ben Bentley	7/30/2007
SIU Detective Brad Jones	10/1/2007
Officer Jeff Paul	11/28/2007
K-9 Officer Matt Peters	1/7/2008
K-9 Officer Ryan Kowalczyk	9/1/2010
Officer Brad Anderson	6/28/2015
Officer Aaron Querciagrossa	9/12/2016
Officer Josh Theisinger	7/31/2017
Officer Brendan Sheedy	9/3/2019
Officer Michelle Leary	9/14/2020
Officer Hunter Wright	11/9/2020
Part-time Officer William Sommer	1/13/2020
Full-time Civilian Personr	nel
Administrative Assistant Michelle Wagner	5/10/1993 F/T 01/01/1996
Community Service Officer Blake Frund	2/26/2018
Part-time Civilian Person	nel
Custodian Jeri Etscheid	12/7/2012
Crossing Guard Beverly Eich	1/14/2002
Crossing Guard Katherine Baker	9/3/2002
Crossing Guard Jacqueline Caputo	8/17/2009
Crossing Guard Debra Kurrle	8/23/2010
Crossing Guard Jeri Etscheid	8/21/2013
Crossing Guard Courtney Wagner	8/20/2014
Crossing Guard Paul Etscheid	8/17/2015
Crossing Guard Lisa Vondrehle	11/8/2016

Personnel				
	March 2021			
Number of Sworn Patrol Officers (2 in FTO Program)	14			
Number of Part-time Sworn Patrol Officers	1			
Number of Sworn Patrol Sergeants	4			
Number of Sworn Patrol Command	1			
Number of Sworn General Case Detectives (1 Sgt., 1 Ofc.(assigned to patrol))	2			
Number of Sworn Narcotics Detectives/Evidence Custodian(assigned to patrol)	1			
Number of Sworn Chief/Admin. Personnel	2			
Number of Civilian Personnel	2			
Number of Part-time Civilian Custodians	1			
Number of Part-time Crossing Guards	8			

Operations Report	
	March 2021
Reports	
Police-total calls for service/officer initiated activities	2044
Fire-total calls for service	35
Ambulance-total calls for service	354
IVRD-total calls for service	9927
Total case reports written	85
Total Accidents Investigated	52
(State reports) \$1500 damage or injuries	28
(CAD reports) under \$1500 damage	24
911 Emergency Calls	290
911 Cellular Calls	137
911 Non-Emergency/Hang-ups/Misdialed	61
Motorist Assist	60
Alarms Received	20
Vehicles	
Total Vehicle Mileage	22,700

Fines / Fees / Grants / Reimbursements			
	March 2021		
Court Dispositions/Traffic Fines	\$5,852.35		
Administrative Adjudication Fines	\$2,942.00		
D.U.I. Equipment Fund	\$0.00		
Drug Enforcement Fund PPD Cases	\$0.00		
Drug Enforcement Forfeitures	\$0.00		
Court Supervision/Squad Car Fund	\$60.00		
Vehicle Impound Fees	\$1,550.00		
Photocopying Fees	\$185.00		
Parking Ticket Fines	\$330.00		
Warrant Fees	\$0.00		
Grants Received in Dollars	\$0.00		
Reimbursements Received	\$0.00		
Total Police Income for Month	\$10,919.35		

Traffic Enforcement				
	March 2021			
Citations				
Total Citations Issued including ADJ	59			
Speeding Citations Issued	8			
DUI Citations Issued	2			
All Other Traffic Citations Issued	29			
Parking Citations Issued	13			
Total Number of Traffic Stops	81			
Warnings				
Vehicles stopped & driver given warning (written and verbal warnings)	45			

## Administrative Adjudication Monthly Report

Citations				
	March 2021			
Traffic & Non-Traffic Citations				
Traffic Charges Filed	3			
Non-Traffic Charges Filed	12			
Total Charges Filed	15			
Non-Traffic Citation Break-Down				
Animal Violations	0			
Burning Violations	0			
Criminal Trespass	2			
Disorderly Conduct	0			
Illegal Consumption/Possession Alcohol	1			
Noise Violations	0			
Parking	0			
Property Maintenance	0			
Retail Theft	5			
All Other Miscellaneous	4			

Dispositions				
	March 2021			
Pre-Paid Prior to Hearing	5			
Admitted Liable/Pled Guilty	5			
Failed to Appear/Default	4			
Continued	0			
Contested Hearing/Found Liable	0			
Contested Hearing/Found Not Liable	0			
Contested Hearing/Dismissed For Cause	1			

Fines / Fees / Payments	Collected
	March 2021
Impound Fees Paid	\$1,525.00
Adjudication Fees Paid	\$2,700.00
Fees Collected from Previous Months	\$242.00
Total	\$4,467.00

Fines / Fees / Payments Time	to Pay Given
	March 2021
Impound Fee Payment Plan/Collection Pending	\$550.00
Adjudication Fees Payment Plan/Collection Pending	\$1,065.36
Total	\$1,615.36

Administrative	Officer Fees Paid
3	March 2021
Administrative Officer Fees Paid	\$500.00

Patrol Officer Overtime	
	March 2021
Overtime Hours taken in Pay	
Court	4
Shift Short	48
Mandatory Training	0
Call Out	0
Reports/Late Calls	0.75
Community Service	0
Meetings	0
Holiday Worked	0
Holiday Not Worked (straight time)	0
Special Events	3
Grants	23
Other	0
Overtime Hours Saved as Comp. Time	
Court	2
Shift Short	2.5
Mandatory Training	0
Straight Time Training	0
Call Out	1.5
Reports/Late Calls	2.25
Community Service	0
Meetings	4
Holiday Worked	0
Holiday Not Worked (straight time)	0
Special Events	3
Other	0
Patrol Supervisors Overtime	9
1 44101 04 001110010 010111	March 2021
Overtime Hours taken in Pay	_
	0
	0
Shift Short	0
Shift Short Mandatory Training Call Out	0 0 0
Shift Short Mandatory Training Call Out	0 0 0 0
Shift Short Mandatory Training Call Out Reports/Late Calls	0 0 0 0 0
Shift Short Mandatory Training Call Out Reports/Late Calls Community Service	0 0 0 0 0 0
Shift Short Mandatory Training Call Out Reports/Late Calls Community Service Meetings	0 0 0 0 0 0 0
Shift Short Mandatory Training Call Out Reports/Late Calls Community Service Meetings Holiday Worked	0 0 0 0 0 0 0 0
Shift Short Mandatory Training Call Out Reports/Late Calls Community Service Meetings Holiday Worked Holiday Not Worked (straight time)	0 0 0 0 0 0 0
Shift Short Mandatory Training Call Out Reports/Late Calls Community Service Meetings Holiday Worked Holiday Not Worked (straight time) Special Events	0 0 0 0 0 0 0 0 0 5
Shift Short Mandatory Training Call Out Reports/Late Calls Community Service Meetings Holiday Worked Holiday Not Worked (straight time) Special Events Grants	
Shift Short Mandatory Training Call Out Reports/Late Calls Community Service Meetings Holiday Worked Holiday Not Worked (straight time) Special Events Grants Other	0 0 0 0 0 0 0 0 0 5
Shift Short Mandatory Training Call Out Reports/Late Calls Community Service Meetings Holiday Worked Holiday Worked Holiday Not Worked (straight time) Special Events Grants Other Overtime Hours Saved as Comp. Time	0 0 0 0 0 0 0 0 0 5
Shift Short Mandatory Training Call Out Reports/Late Calls Community Service Meetings Holiday Worked Holiday Worked Holiday Not Worked (straight time) Special Events Grants Other <u>Overtime Hours Saved as Comp. Time</u> Court	0 0 0 0 0 0 0 0 0 5 0 0 0 0 0 0
Shift Short Mandatory Training Call Out Reports/Late Calls Community Service Meetings Holiday Worked Holiday Not Worked (straight time) Special Events Grants Other Overtime Hours Saved as Comp. Time Court Shift Short	0 0 0 0 0 0 0 0 0 5 0 0
Shift Short Mandatory Training Call Out Reports/Late Calls Community Service Meetings Holiday Worked Holiday Not Worked (straight time) Special Events Grants Other Overtime Hours Saved as Comp. Time Court Shift Short Mandatory Training	0 0 0 0 0 0 0 0 0 5 0 0 0 0 0 0
Shift Short Mandatory Training Call Out Reports/Late Calls Community Service Meetings Holiday Worked Holiday Not Worked (straight time) Special Events Grants Other Overtime Hours Saved as Comp. Time Court Shift Short Mandatory Training Straight Time Training	0 0 0 0 0 0 0 0 0 5 0 0 0 0 0 0 0 0 0 0
Shift Short Mandatory Training Call Out Reports/Late Calls Community Service Meetings Holiday Worked Holiday Not Worked (straight time) Special Events Grants Other Overtime Hours Saved as Comp. Time Court Shift Short Mandatory Training Straight Time Training Call Out	0 0 0 0 0 0 0 0 0 5 0 0 0 0 0 0 0 0 0 0
Shift Short Mandatory Training Call Out Reports/Late Calls Community Service Meetings Holiday Worked Holiday Not Worked (straight time) Special Events Grants Other <b>Overtime Hours Saved as Comp. Time</b> Court Shift Short Mandatory Training Straight Time Training Call Out Reports/Late Calls	0 0 0 0 0 0 0 0 0 5 0 0 0 0 0 0 0 0 0 0
Shift Short Mandatory Training Call Out Reports/Late Calls Community Service Meetings Holiday Worked Holiday Not Worked (straight time) Special Events Grants Other Overtime Hours Saved as Comp. Time Court Shift Short Mandatory Training Straight Time Training Call Out Reports/Late Calls Community Service	0 0 0 0 0 0 0 0 5 0 0 0 0 0 0 0 0 0 0 0
Shift Short Mandatory Training Call Out Reports/Late Calls Community Service Meetings Holiday Worked Holiday Not Worked (straight time) Special Events Grants Other Overtime Hours Saved as Comp. Time Court Shift Short Mandatory Training Straight Time Training Call Out Reports/Late Calls Community Service Meetings	0 0 0 0 0 0 0 0 0 5 0 0 0 0 0 0 0 0 0 0
Shift Short Mandatory Training Call Out Reports/Late Calls Community Service Meetings Holiday Worked Holiday Not Worked (straight time) Special Events Grants Other Overtime Hours Saved as Comp. Time Court Shift Short Mandatory Training Straight Time Training Call Out Reports/Late Calls Community Service Meetings Holiday Worked	0 0 0 0 0 0 0 0 0 0 0 0 0 0 0 0 0 0 0
Court Shift Short Mandatory Training Call Out Reports/Late Calls Community Service Meetings Holiday Worked Holiday Not Worked (straight time) Special Events Grants Other Overtime Hours Saved as Comp. Time Court Shift Short Mandatory Training Straight Time Training Call Out Reports/Late Calls Community Service Meetings Holiday Worked Holiday Not Worked (straight time) Special Events	0 0 0 0 0 0 0 0 0 0 0 0 0 0 0 0 0 0 0

Detective Division Overtin	<u>1e</u>
	March 2021
Overtime Hours taken in Pay	
Court	0
Shift Short	0
Mandatory Training	0
Call Out	20.25
Work on Cases/Interviews	8.5
Special Events	0
Holiday Worked	0
Holiday Not Worked (straight time)	0
SIU	0
Grants	0
Other	0
Overtime Hours Saved as Comp. Time	
Court	0
Shift Short	0
Mandatory Training	0
Straight Time Training	0
Call Out	0
Work on Cases/Interviews	0
Special Events	0
Holiday Worked	Õ
Holiday Not Worked (straight time)	0 0
SIU	Ő
Other	0
<u>Civilian Overtime</u>	
	March 2021
Overtime Hours taken in Pay	
Mandatory Training	0
Meetings	0
Administrative Adjudication Hearing	2
Holiday Worked	0
Other	0
Overtime Hours Saved as Comp. Time	
Mandatory Training	0
Meetings	0
Administrative Adjudication Hearing	0
Holiday Worked	0
Other	0

Benefit Time Used in Hours	
	March 2021
Sworn Administrative Personnel	
Administrative Holiday Time Off	0
Vacation	40
Sick Time	0
Personal Day	0
Workman's Comp	0
Bereavement/Family Leave	0
COVID-19 Adminstrative Leave Benefit Time	0
Civilian Personnel	
Administrative Holiday Time Off	0
Compensatory Time	4.5
Vacation	40
Sick Time	0.5
Personal Day	0
Workman's Comp	0
Bereavement/Family Leave	0
COVID-19 Adminstrative Leave Benefit Time	0
Detective Division and SIU Personnel	
Administrative Holiday Time Off	0
Compensatory Time	0
Vacation	16
Sick Time	0
Personal Day	0
Workman's Comp	0
Bereavement/Family Leave	0
COVID-19 Adminstrative Leave Benefit Time	0
Patrol Supervisor Personnel	
Compensatory Time	0
Vacation	116
Sick Time	28.5
Personal Day	0
Workman's Comp	0
Bereavement/Family Leave	0
COVID-19 Adminstrative Leave Benefit Time	0
Patrol Officer Personnel	
Compensatory Time	101
Vacation	156
Sick Time	68
Personal Day	24
Workman's Comp	0
Bereavement/Family Leave	0
COVID-19 Adminstrative Leave Benefit Time	0

Freedom of Information Ac	ct (FOIA)
	March 2021
Total Number of Requests	40
Manhours Expended	15
Total Employee Cost	\$746.10

Detective Division Report				
	March 2021			
Cases Assigned	11			
Cases Currently Active	22			
Cases Closed by Arrest or Warrant Requested through SAO Number of Defendants arrested or Warrants Sought	1			
Cases Closed by Exceptional Means	4			
Cases Closed Unfounded	0			
Cases Closed Inactive	0			
Evidentiary Items Received	101			
Total Manhours Evidence Custodian Duties (receiving returns/destroying evidence)	15			
Total Manhours Processing Evidence/Crime Scenes	6			
Total Manhours Evidence to/from State Labs	3			
Total Manhours Meeting w/SAO & Delivering Reports	1			
Total Manhours Testifying in Court & Grand Jury	2			

Special Investi	gation & Enforceme	ent Unit Report
		March 2021
Cases Assigned	Note: SIU Detective is currently detailed	1
Cases Currently Active	to patrol due to patrol vacancies.	0
Cases Closed by Arrest		0
Cases Closed by Warrant Reque	ested through SAO	0
Cases Closed by Exceptional Me	ans	1
Search Warrants Obtained		1
Parole (IDOC) Searches	0	
Consensual Residential Searche	0	
Total Number of Non-Traffic Cha	0	
Total Number of Traffic Charges	Filed	0

	<b>Community Prese</b>	ntations and Meetings
3/10/2021	Deputy Chief Pyszka	Admin. Adj. Hearing
	Admin. Asst. Wagner	Admin. Adj. Hearing
3/12/2021	Deputy Chief Pyszka	Accident Review Board
3/15/2021	Chief Bernabei	Public Services Meeting
	Chief Bernabei	Fiance/Public Safety Committee Meeting
	Chief Bernabei	Committee as a Whole
	Chief Bernabei	City Council Meeting
3/15/2021	Deputy Chief Pyszka	City Council Meeting
	Cmdr. Raymond	City Council Meeting
	Off. Sines	City Council Meeting
	Off. Leary	City Council Meeting
	Off. Wright	City Council Meeting
3/17/2021	Deputy Chief Pyszka	II Valley Taste Meeting
	Cmdr. Raymond	II Valley Taste Meeting
	CSO Frund	II Valley Taste Meeting
3/17/2021	Chief Bernabei	II Valley Chief's Association
3/18/2021	Chief Bernabei	Axon Body Camera Meeting
	Deputy Chief Pyszka	Axon Body Camera Meeting
	Cmdr. Raymond	Axon Body Camera Meeting
	Det. Sgt. Hocking	Axon Body Camera Meeting
	Off. Bentley	Axon Body Camera Meeting
3/25/2021	Chief Bernabei	COVID 19 Protocols
	Deputy Chief Pyszka	COVID 19 Protocols
	Cmdr. Raymond	COVID 19 Protocols
3/29/2021	Chief Bernabei	Axon Body Camera Meeting
	Deputy Chief Pyszka	Axon Body Camera Meeting
	Cmdr. Raymond	Axon Body Camera Meeting
	Off. Biagioni	Axon Body Camera Meeting
3/29/2021	Chief Bernabei	Committee as a Whole
	Deputy Chief Pyszka	Committee as a Whole
3/29/2021	Chief Bernabei	City Council Meeting
	Deputy Chief Pyszka	City Council Meeting via zoom
3/30/2021	Chief Bernabei	IVRD Meeting
3/31/2021	Chief Bernabei	JETSB-911 Meeting

Community Service	Officer Report	
	March 202	1
Abandoned Vehicles	4	
Adminstrative Duties	9	
All Other City Ordinances	8 5	
Animal Complaints Assisted Fire/EMS	5	
Assisted Police	3	
Assists	3	
Building/Zoning	2	
	0	
Burning Complaint Car Seat Installations	1	
	1	
Community Contacts/School Walk Through	0	
Extra Patrol	0	
Failure to Register (Warrant Issued)	6	
-ingerprints	37	
Follow-ups/Meetings		
Found article	0	
High Grass/Clippings	0 1	
	1	
nformation CADs	15	
Motorist Assists	0	
Parade Details	120	
Park Security Checks	9	
Parking Complaints		
Private Property Accidents	6	
Property Maintenance	12	
Public Works	1	
Roadway Obstruction	4	
School Crossing	7	
Sex/Violent Offender Registrations/verification	1	
Shopping Detail	0	
Special Details	11	
Fraffic Control	3	
Fraining	0	
Jtilities Complaint	0	
/ehicle Disposals	1	
Vehicle Maintenance	19	
	Total 297	
Citations		
ADJ	6	
Parking	2	

IVRD\_\_\_VPcaD

**Training Report** 

04/19/2021

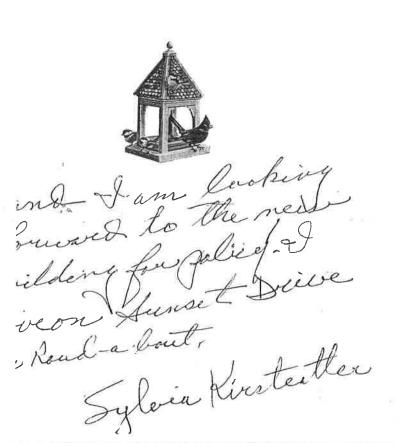
Dates	03/01/2	<b>021</b> To	03/3	31/20	21	Comple	ted			
Officer		Train	ing Type		Sched	Comp	Expire	Location	Но	ours
P52 WAG	NER,	Leads Full	Access Re	е	03/01/21	03/01/21	03/01/23	ONLINE		2
P11 CRED	9I, M	LEADS - L	ess Than I	Fu	03/02/21	03/02/21	03/02/23	ONLINE		2
P13 SINES	5, A	LEADS - L	ess Than I	Fu	03/03/21	03/03/21	03/03/23	ONLINE		2
P21 KOW	ALCZY	LEADS - L	ess Than I	Fu	03/04/21	03/04/21	03/04/23	ONLINE		2
P10 CONN	IESS,	LEADS - L	ess Than I	Fu	03/04/21	03/04/21	03/04/23	ONLINE		2
P28 WRIG	HT,	Basic Law	Enforceme	en	11/19/20	03/12/21		Southwestern II		560
P27 LEAR	Υ, Μ	Basic Law	Enforceme	en	11/19/20	03/12/21		Southwestern II		560
P17 PAUL	, JE	LEADS - L	ess Than I	Fu	03/17/21	03/17/21	03/17/23	ONLINE		2
P01 BERN	IABEI	Case of the	e Month #1	1	03/31/21	03/31/21		ONLINE		0.5
P02 PYSZ	KA,	Case of the	e Month #1	1	03/31/21	03/31/21		ONLINE		0.5
P03 RAYN	IOND,	Case of the	e Month #1	1	03/31/21	03/31/21		ONLINE		0.5
P04 DEGF	ROOT,	Case of the	e Month #1	1	03/31/21	03/31/21		ONLINE		0.5
P05 HOCK	(ING,	Case of the	e Month #1	1	03/31/21	03/31/21		ONLINE		0.5
P06 DEGF	ROOT,	Case of the	e Month #1	1	03/31/21	03/31/21		ONLINE		0.5
P07 PISCI	A,	Case of the	e Month #1	1	03/31/21	03/31/21		ONLINE		0.5
P08 SMITH	H, A	Case of the	e Month #′	1	03/31/21	03/31/21		ONLINE		0.5
P10 CONN	NESS,	Case of the	e Month #′	1	03/31/21	03/31/21		ONLINE		0.5
P11 CRED	DI, M	Case of the	e Month #1	1	03/31/21	03/31/21		ONLINE		0.5
P12 ATKIN	IS,	Case of the	e Month #1	1	03/31/21	03/31/21		ONLINE		0.5
P13 SINES	5, A	Case of the	e Month #1	1	03/31/21	03/31/21		ONLINE		0.5
P14 BIAGI	ONI	Case of the	e Month #1	1	03/31/21	03/31/21		ONLINE		0.5
P15 BENT	LEY,	Case of the	e Month #1	1	03/31/21	03/31/21		ONLINE		0.5
P16 JONE	S, B	Case of the	e Month #1	1	03/31/21	03/31/21		ONLINE		0.5
P17 PAUL	, JE	Case of the	e Month #1	1	03/31/21	03/31/21		ONLINE		0.5
P18 PETE	RS,	Case of the	e Month #1	1	03/31/21	03/31/21		ONLINE		0.5
P21 KOWA	ALCZY	Case of the	e Month #1	1	03/31/21	03/31/21		ONLINE		0.5

IVRDVPcaD	Training	g Report				04/19/2021
Officer	Training Type	Sched	Comp	Expire	Location	Hours
P23 ANDERSON	Case of the Month #1	03/31/21	03/31/21		ONLINE	0.5
P24 QUERCIAG	Case of the Month #1	03/31/21	03/31/21		ONLINE	0.5
P25 THEISING	Case of the Month #1	03/31/21	03/31/21		ONLINE	0.5
P26 SHEEDY,	Case of the Month #1	03/31/21	03/31/21		ONLINE	0.5
P27 LEARY, M	Case of the Month #1	03/31/21	03/31/21		ONLINE	0.5
P28 WRIGHT,	Case of the Month #1	03/31/21	03/31/21		ONLINE	0.5
P30 SOMMER,	Case of the Month #1	03/31/21	03/31/21		ONLINE	0.5
P01 BERNABEI	Case of the Month #2	03/31/21	03/31/21		ONLINE	0.5
P02 PYSZKA,	Case of the Month #2	03/31/21	03/31/21		ONLINE	0.5
P03 RAYMOND,	Case of the Month #2	03/31/21	03/31/21		ONLINE	0.5
P04 DEGROOT,	Case of the Month #2	03/31/21	03/31/21		ONLINE	0.5
P05 HOCKING,	Case of the Month #2	03/31/21	03/31/21		ONLINE	0.5
P06 DEGROOT,	Case of the Month #2	03/31/21	03/31/21		ONLINE	0.5
P07 PISCIA,	Case of the Month #2	03/31/21	03/31/21		ONLINE	0.5
P08 SMITH, A	Case of the Month #2	03/31/21	03/31/21		ONLINE	0.5
P10 CONNESS,	Case of the Month #2	03/31/21	03/31/21		ONLINE	0.5
P11 CREDI, M	Case of the Month #2	03/31/21	03/31/21		ONLINE	0.5
P12 ATKINS,	Case of the Month #2	03/31/21	03/31/21		ONLINE	0.5
P13 SINES, A	Case of the Month #2	03/31/21	03/31/21		ONLINE	0.5
P14 BIAGIONI	Case of the Month #2	03/31/21	03/31/21		ONLINE	0.5
P15 BENTLEY,	Case of the Month #2	03/31/21	03/31/21		ONLINE	0.5
P16 JONES, B	Case of the Month #2	03/31/21	03/31/21		ONLINE	0.5
P17 PAUL, JE	Case of the Month #2	03/31/21	03/31/21		ONLINE	0.5
P18 PETERS,	Case of the Month #2	03/31/21	03/31/21		ONLINE	0.5
P21 KOWALCZY	Case of the Month #2	03/31/21	03/31/21		ONLINE	0.5
P23 ANDERSON	Case of the Month #2	03/31/21	03/31/21		ONLINE	0.5
P24 QUERCIAG	Case of the Month #2	03/31/21	03/31/21		ONLINE	0.5
P25 THEISING	Case of the Month #2	03/31/21	03/31/21		ONLINE	0.5
P26 SHEEDY,	Case of the Month #2	03/31/21	03/31/21		ONLINE	0.5

IVRDVPcaD	Training	Report				04/19/2021
Officer	Training Type	Sched	Comp	Expire	Location	Hours
P27 LEARY, M	Case of the Month #2	03/31/21	03/31/21		ONLINE	0.5
P28 WRIGHT,	Case of the Month #2	03/31/21	03/31/21		ONLINE	0.5
P30 SOMMER,	Case of the Month #2	03/31/21	03/31/21		ONLINE	0.5
P01 BERNABEI	Monthly Law Review	03/31/21	03/31/21		ONLINE	1 -
P02 PYSZKA,	Monthly Law Review	03/31/21	03/31/21		ONLINE	1
P03 RAYMOND,	Monthly Law Review	03/31/21	03/31/21		ONLINE	1
P04 DEGROOT,	Monthly Law Review	03/31/21	03/31/21		ONLINE	1
P05 HOCKING,	Monthly Law Review	03/31/21	03/31/21		ONLINE	1
P06 DEGROOT,	Monthly Law Review	03/31/21	03/31/21		ONLINE	1
P07 PISCIA,	Monthly Law Review	03/31/21	03/31/21		ONLINE	1
P08 SMITH, A	Monthly Law Review	03/31/21	03/31/21		ONLINE	1
P10 CONNESS,	Monthly Law Review	03/31/21	03/31/21		ONLINE	1
P11 CREDI, M	Monthly Law Review	03/31/21	03/31/21		ONLINE	1
P12 ATKINS,	Monthly Law Review	03/31/21	03/31/21		ONLINE	1
P13 SINES, A	Monthly Law Review	03/31/21	03/31/21		ONLINE	1
P14 BIAGIONI	Monthly Law Review	03/31/21	03/31/21		ONLINE	1
P15 BENTLEY,	Monthly Law Review	03/31/21	03/31/21		ONLINE	1
P16 JONES, B	Monthly Law Review	03/31/21	03/31/21		ONLINE	1
P17 PAUL, JE	Monthly Law Review	03/31/21	03/31/21		ONLINE	1
P18 PETERS,	Monthly Law Review	03/31/21	03/31/21		ONLINE	1
P21 KOWALCZY	Monthly Law Review	03/31/21	03/31/21		ONLINE	1
P23 ANDERSON	Monthly Law Review	03/31/21	03/31/21		ONLINE	1
P24 QUERCIAG	Monthly Law Review	03/31/21	03/31/21		ONLINE	1
P25 THEISING	Monthly Law Review	03/31/21	03/31/21		ONLINE	1
P26 SHEEDY,	Monthly Law Review	03/31/21	03/31/21		ONLINE	1
P27 LEARY, M	Monthly Law Review	03/31/21	03/31/21		ONLINE	1
P28 WRIGHT,	Monthly Law Review	03/31/21	03/31/21		ONLINE	- <b>1</b> .
P30 SOMMER,	Monthly Law Review	03/31/21	03/31/21		ONLINE	1
	83 Records Listed			Total Ho		
		Year to	Date Tot	tal Hour	s 1314	l .



For your next fund One of four officers Maïse « gave me a rule Rome from the ER. at \$ 30 m February 12, the and I dik oppueite it. Im Fralmers, E89 and mat used to being on Hanks for the side over (









Professional Farm Managers Real Estate Appraisers Real Estate Sales and Acquisitions Real Estate Auctions Consultants

720 E. Culver Court P.O. Box 9 Geneseo, IL 61254-0009 (309) 944-2184 Fax: (309) 455-4006 www.Hertz.ag

April 20, 2021

Scott Harl City of Peru, Mayor PO Box 299 Peru, IL 61354-0299

Mike Perry Chamlin & Associates 4152 Progress Boulevard Peru, IL 61354 MikeP@chamlin.com Jeff King City of Peru, Public Services Mgr. PO Box 299 Peru, IL 61354

David R. Bartley City of Peru, City Clerk PO Box 299 Peru, IL 61354 DBartley@peru.il.us Douglas Schweickert Schweickert & Ganassin, LLP 2101 Marquette Road Peru, IL 61354

Eric Carls City of Peru, City Engineer PO Box 299 Peru, IL 61354 ericcarls@peru.il.us

Re: 0-2631 – City of Peru

Dear Clients:

#### **Financials**

Enclosed are your Statement of Account and Detailed Summary of Income and Expense for January 1 through March 31, 2021.

#### **Grain Comments**

The USDA estimated on March 31<sup>st</sup> that U.S. growers intend to plant 91.1 million acres of corn this year, up less than 1% from 2020. The intended corn acres have increased or are unchanged in 24 of the 48 estimating states. Growers across most of the Corn Belt intend to plant fewer acres than last year. However, large increases are expected in the Dakotas, where producers intend to plant a combined 8.9 million acres, a 2 million acre increase from last year.

Soybean producers are intending to plant 87.6 million acres in 2021 which is up 5% from last year. This could be the third highest planted soybean acreage on record. The intended acres are expected to be up or unchanged in 23 of the 29 estimating states.

Corn stocks are 3% lower, and soybean ending stocks are down 31% from March 1, 2020. These lower ending stocks, alongside continued demand for corn and soybeans, has driven the grain market higher in recent months. We have seen an increase in commodity prices of over 70% on corn and 50% on soybeans in the last seven months.



#### 2021 Crop Plans

Enclosed are your 2021 crop plat maps. The 2021 crop plans on your farms are as follows:

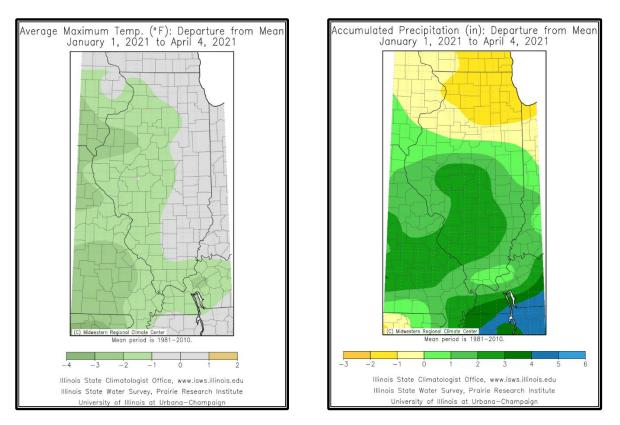
<b>Operator</b>	Corn Acres	Soybean Acres
Henkel	73.00	45.47
Bender	103.88	
Michelini	72.50	19.60

#### <u>Weather</u>

The start of 2021 was a rollercoaster pattern of temperatures. January temperatures persistently remained above average, with only 7 out of 31 days in below average temperatures, and the month ended with an average temperature of 28 degrees. February came with a vengeance bringing bitterly cold air to the state. February ended as the 10<sup>th</sup> coldest on record, averaging only 20 degrees. And finally, March finished out with an average of 45 degrees and was the 13<sup>th</sup> warmest on record.

Although an up and down first quarter, the big talk was on March 16<sup>th</sup> when the U.S. Drought Monitor removed all moderate drought from the state. This was the first time Illinois was drought free since August 2020. The subpolar jet stream created an active winter storm track through February, but the bitterly cold air did not produce a large amount of equivalent liquid precipitation. February precipitation fell short at <sup>1</sup>/<sub>2</sub>" to 3" drier than normal. During the last two-thirds of March a pattern change occurred which brought several rounds of storms and heavy rainfall to Northern and Central Illinois, bringing relief to the state's drought situation.

We experienced above average temperatures in early April. Farmers took advantage of this opportunity to complete some field work and finish spring projects on farms. There were some corn and soybeans planted in central and southern Illinois. Since that time, we have received considerable rainfall. As soon as soil conditions dry out, planters will be out in full force across the Midwest. Below are maps showing the departure from mean for temperature and percent of mean for precipitation.





#### Coronavirus Food Assistance Program (CFAP 3)

The third round of the Coronavirus Food Assistance Program (CFAP3) payments will be made to producers in April. Producers will receive \$20 per acre for price trigger crops like corn, soybeans, and wheat. These payments will be made to those producers that had a share of the crops planted in 2020.

Please contact us if you have questions.

Sincerely,

#### HERTZ FARM MANAGEMENT, INC.

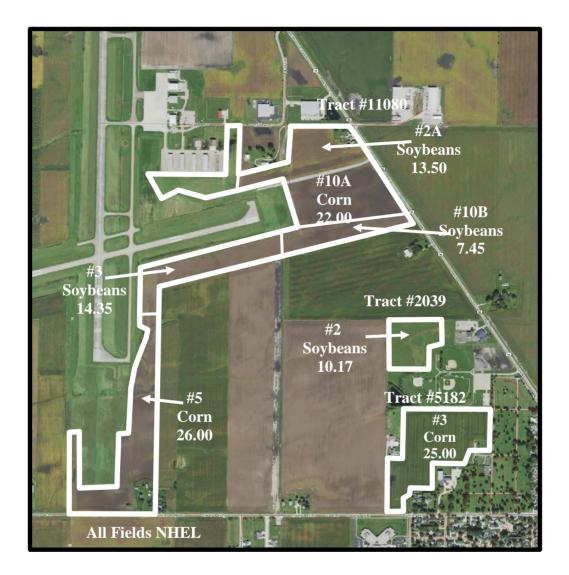
Elizabeth A fleaton

Elizabeth A. Heaton Accredited Farm Manager Licensed Real Estate Broker - Illinois *E-mail: ElizabethH@Hertz.ag* 

EAH/akr Enclosures



FSA#2039, Tract 3081, FSA#5182, Tract 45578 & 45579 and FSA#11080, Tract 47115



#### **Operator - William C. Henkel** Cell: 815-252-5566

#### Manager - Elizabeth Heaton Cell: 309-238-1360

**PI:** 116

#### Acreage Summary

Corn	73.00
Soybeans	45.47
CRP	
Grass	-
Other	
Total Taxable Acres	118.47

Legal: Sec 6, 7 and 8 T33N, R1E, Peru Township, LaSalle County, Illinois

#### \*911 Address:



**0-2631 City of Peru** FSA#10653 and FSA#11677, Tract 47687 2021 Crop Plat



**Operator - John Bender** Cell: 815-343-7948

Manager - Elizabeth Heaton Cell: 309-238-1360

#### Acreage Summary

Corn	103.88
Soybeans	-
CRP	-
Grass	0.42
Other	
Total Taxable Acres	104.30

**PI:** 116

Legal: Sec 6 & 7, T33N, R1E, Peru Township, LaSalle County, Illinois



**0-2631 City of Peru** FSA#5791, Tract 43741 & FSA#5792, Tract 43742



**Operator - Steve Michelini** Cell: 815-223-4411

#### Manager - Elizabeth Heaton Cell: 309-238-1360

**PI:** 116

#### Acreage Summary

Corn	72.50
Soybeans	19.60
CRP	-
Grass	21.04
Other (Non-Tillable)	2.06
Total Taxable Acres	115.20

2021 Crop Plat

Legal: S6, T33N, R1E, Peru Township, LaSalle County, Illinois

### **STATEMENT OF 2631 City of Peru**

### HEARTLAND BANK & TRUST COMPANY PRINCETON IL 61356 With HERTZ FARM MANAGEMENT, INC.

2631 City of Peru

DATE	DESCRIPTION	CODE	CHECK	DISBURSEMENTS	RECEIPTS	BALANCE
	BALANCE 1/1/2021					3,820.42
02/10/21	INTEREST INCOME	01020214400			0.10	3,820.52
	Received From: HEARTLAND BANK & TRUST COMPANY 606 S MAIN ST TELLER LINE PRINCETON, IL 61356					
03/22/21	INTEREST INCOME	01020214400			0.10	3,820.62
	Received From: HEARTLAND BANK & TRUST COMPANY 606 S MAIN ST TELLER LINE PRINCETON, IL 61356					
03/31/21	INTEREST INCOME	01020214400			0.09	3,820.71
	Received From: HEARTLAND BANK & TRUST COMPANY 606 S MAIN ST TELLER LINE PRINCETON, IL 61356					
	ENDING BALANCE 3/31/2021					3,820.71

### DETAILED SUMMARY OF INCOME AND EXPENSE WITH BALANCES 2631 City of Peru 1/1/2021 to 3/31/2021

BEGINNING BALANCE 1/1/2021			3,820.42
<b>INTEREST INCOME</b>			
Interest Income	0.29		
TOTAL INTEREST INCOME		0.29	
TOTAL FARM INCOME		0.29	
ENDING BALANCE 3/31/2021		—	3,820.71

## City of Peru Disbursements to be Paid 04/28/2021

## FUND FUND NAME

10	General Fund	2,968,802.33
15	Insurance Fund	23,486.32
21	Garbage Fund	70,647.46
29	Industrial TIF	44,915.65
60	Utility Fund	1,813,635.06
80	Landfill Fund	3,932.81
85	Airport Fund	21,463.12
		\$ 4,946,882.75

VENDOR NEOPOST IMPACT NETWORKING, LLC IV NFT NEWS TRIBUNE MARCO, INC US BANK VOYAGER FLEET S IV NFT **INSURANCE FUND INSURANCE FUND** IL DEPT OF EMPLOYMENT S CONNECTING POINT COMPUT NORTH CENTRAL BEHAVIORA MCANARNEY CONSULTING LASALLE PUBLISHING LASALLE PUBLISHING/LEGA LASALLE PUBLISHING/LEGA LASALLE PUBLISHING/LEGA **CITY OF PERU** MARCO, INC LOCKER ROOM QUILL CORPORATION **OUILL CORPORATION** CARDMEMBER SERVICE FLO'S ON PULASKI FLO'S ON PULASKI MARK ALLEN'S RIVERERONT RESTAURANT SOB THE RIGHT SPICE CARDMEMBER SERVICE IL VALLEY ANIMAL RESCUE GALLS, AN ARAMARK CO. L SCOTT DEGROOT MEAN METAL GUNS CONNECTING POINT COMPUT CONNECTING POINT COMPUT ATD OF LASALLE COUNTY CORONET DODGE TOYOTA HALM'S MOTOR SERVICE PRO BODY SHOP INC SCHIMMER INC SCHIMMER INC TECHNOLOGY MGMNT REV FU CALL ONF AMEREN ILLINOIS AMEREN ILLINOIS CITY OF PERU **CITY OF PERU** IV NET

ACCOUNT DETAIL 10 -5-12-56000 PSTG METER REFILL 10-5-12-56400 KYOCERA-MAR21 10 -5-12-92900 MONTHLY PORT-CLERK 10 -5-12-92900 CLERK ANNUAL SUBSC 10 -5-14-56400 ENGINEER CANON 10-5-14-65500 MAR21-ENGINEER 10-5-14-92900 MONTHLY PORT-ENG 10 -5-15-45181 4/7 HRA-GF 10 -5-15-45181 4/14 HRA-GF 10 -5-15-45300 1ST QTR 2021 UNEMPL TAX 10 -5-15-51210 ACPRO ACCESS 10 -5-15-51210 BARRACUDA EQUP 10-5-15-51210 BARRACUDA CONTRACT 10 -5-15-51220 WEBSITE JBUSINESS 10 -5-15-51220 DOCMAN SUBSCR 10-5-15-53420 APR21 EMPL ASSISTANCE 10 -5-15-53450 MAY21 CONSULTING 10-5-15-56200 MAR21 ADS 10-5-15-56200 VARIANCE 10 -5-15-56200 SEALED BIDS 10 -5-15-56200 BID PROPERTY 10 -5-15-57100 01-070958-00/INNER CITY LOT LT 10 -5-15-59900 SHARP CONTRACT 10 -5-15-65200 CITY TSHIRTS 10-5-15-65200 SUPPLIES 10 -5-15-65200 OFFICE SUPPLIES 10-5-15-65400 ZOOM FOR MEETINGS 10 -5-15-91000 SHOP AND WIN 10 -5-15-92900 CHICAGO SUN TIMES 10 -5-15-94140 MAR21 CONTRIBUTIONS 10 -5-16-47100 JONES-GLOVES CA 10 -5-16-47100 DEGROOT S CA 10 -5-16-47100 DEGROOT S CA 10 -5-16-51200 DEACTV 8 DEFENDERS 10 -5-16-51210 AV DEFENDER 3/21-3/24 10 -5-16-51300 SQUAD GRAPHICS 10 -5-16-51300 PPD 36 MAINT 10-5-16-51300 BULBS 10-5-16-51300 PPD42 RPR 10 -5-16-51300 PPD38 MNTNCE 10 -5-16-51300 PPD92 OIL CHANGE 10 -5-16-55700 LEADS LINE RENTAL 10 -5-16-56100 1128987-1503 4TH ST-POL 10 -5-16-57100 13260-71020 2650 N PEORIA ST 10 -5-16-57100 95733-05296 1503 4TH POLC 10 -5-16-57100 01-018126-00/2650 PEORIA-POLC 10 -5-16-57100 01-040671-00/1503 4TH ST-POLC 10 -5-16-59900 APR21 EMAIL SECURITY

AMOUNT **ACCOUNT DESCRIPTION** 500.00 POSTAGE 30.26 MAINTENANCE A 75.00 MISCELLANEOUS 140.40 MISCELLANEOUS 369.30 MAINTENANCE A 72.23 FUEL & OIL VE 75.00 MISCELLANEOUS 1.354.03 KBA-HRA FUND 3.644.05 KBA-HRA FUND 6,918.40 UNEMPLOYMENT 594.60 R&M/COMPUTERS 288.75 R&M/COMPUTERS 2,596.07 R&M/COMPUTERS 120.00 R&M/WEBSITE 120.00 R&M/WEBSITE 158.00 MEDICAL SERVI 1,000.00 GOVT RELATION 600.00 PUBLISHING/AD 262.40 PUBLISHING/AD 432.81 PUBLISHING/AD 429.54 PUBLISHING/AD 2.787.75 UTILITIES 63.25 CONTRACTUAL S 1,430.00 OPERATING SUP 56.32 OPERATING SUP 28.47 OPERATING SUP 326.33 COVID19 EXPEN 100.00 ECONOMIC DEVE 100.00 ECONOMIC DEVE 100.00 ECONOMIC DEVE 100.00 ECONOMIC DEVE 100.00 FCONOMIC DEVE 100.00 ECONOMIC DEVE 3.99 MISCELLANEOUS 65.00 IVAR DONATION 44.94 CLOTHING ALLO 32.24 CLOTHING ALLO 513.00 CLOTHING ALLO (840.00) R&M/EQUIPMENT 2,100.00 R&M/COMPUTERS 900.00 R&M/VEHICLES 81.00 R&M/VEHICLES 3.98 R&M/VEHICLES 1,522.11 R&M/VEHICLES 2,682.01 R&M/VEHICLES 55.56 R&M/VEHICLES 841.13 LEADS LINE RE 284.43 TELEPHONE 7,744.46 UTILITIES 1.324.81 UTILITIES 51.76 UTILITIES 1,001.83 UTILITIES 76.00 CONTRACTUAL S

VENDOR AMAZON CAPITAL SERVICES AMAZON CAPITAL SERVICES **P F PETTIBONE & CO** RAY O'HERRON CO., INC JOHN DEERE FINANCIAL US BANK VOYAGER FLEET S TRANSUNION RISK AND ALT CDS OFFICE TECHNOLOGIES LEOPARDO COMPANIES INC LEOPARDO COMPANIES INC IV NFT **CHAPMAN'S MECHANICAL** HALM'S MOTOR SERVICE HALM'S MOTOR SERVICE SCHIMMER INC CARDMEMBER SERVICE CALL ONE CALL ONE AMEREN ILLINOIS CITY OF PERI **CITY OF PERU CINTAS CORP #396** CINTAS CORP #396 **CINTAS CORP #396 CINTAS CORP #396** CARDMEMBER SERVICE **US BANK VOYAGER FLEET S** CARDMEMBER SERVICE ALL RISK TRAINING & SAF ALL RISK TRAINING & SAF CARDMEMBER SERVICE MES-ILLINOIS MOTION INDUSTRIES INC MOTION INDUSTRIES INC JOHN DEERE FINANCIAL OVERHEAD DOOR CORPORATI OVERHEAD DOOR CORPORATI LASALLE COUNTY CYLINDER LASALLE COUNTY CYLINDER MARTIN EQUIPMENT OF IL MARTIN EQUIPMENT OF IL MARTIN EQUIPMENT OF IL HALM'S MOTOR SERVICE MIDWEST WHEEL COMPANIES NAPA AUTO PARTS ADVANCED ASPHALT CO CURRAN MATERIALS CO CURRAN MATERIALS CO MERTEL GRAVEL CO **CHAMLIN & ASSOCIATES IN CHAMLIN & ASSOCIATES IN CHAMLIN & ASSOCIATES IN CHAMLIN & ASSOCIATES IN** 

ACCOUNT DETAIL 10-5-16-65200 GPS 10 -5-16-65200 GALAXY CASE 10 -5-16-65200 NON-TRAFFIC TICKETS 10 -5-16-65200 BARRIER TAPE 10 -5-16-65220 DOG FOOD 10-5-16-65500 MAR21-POLICE 10-5-16-68400 TLO 10 -5-16-88000 PPD 45 EQUIP 10 -5-16-89500 POLICE STATION-PAY APP13 10 -5-16-89500 POLICE STATION-PAY APP12 10-5-16-92900 MONTHLY PORT-POLICE 10-5-17-51100 HVAC MAINTENANCE 10 -5-17-51300 TRUCK LIGHT BULB 10 -5-17-51300 TRUCK SUPPLIES 10 -5-17-51300 PFD302 MNTNCE 10 -5-17-55500 AIRPORT PRKG-NEW TRUCK 10 -5-17-56100 1128974-1503 4TH ST-FIRE 10 -5-17-56100 1128986-1503 4TH ST-FIRE 10 -5-17-57100 95733-05296 1503 4TH FIRE 10 -5-17-57100 01-040671-00/1503 4TH ST-FIRE 10 -5-17-57100 01-040672-00/816 WEST ST 10 -5-17-59900 CITY HALL/FIRE MAT SVC 10 -5-17-59900 CITY HALL/FIRE MATS 10 -5-17-59900 CITY HALL/FIRE MATS 10 -5-17-59900 CITY HALL/FIRE MATS 10-5-17-65200 FIRESTORE-FLSHLGHT 10-5-17-65500 MAR21-FIRE 10-5-17-66520 FIRESTORE-BOOTS 10 -5-17-88400 NEW TRUCK CAMERA 10 -5-17-88400 NEW TRUCK CAMERA 10 -5-17-88400 HOME DEPOT-TOOLS NEW TRUCK 10 -5-17-88400 RESCUE SAW 10 -5-17-88400 NEW FIRE TRUCK 10 -5-17-88400 NEW TRUCK EQUIP 10 -5-19-47100 BIRKENBEUEL CA 10 -5-19-51100 DOOR REPAIRS 10 -5-19-51100 DOOR 6 RPR 10 -5-19-51200 PLOW CYLINDERS 10 -5-19-51200 G823 SEAL KIT 10 -5-19-51200 T611/CHIPPER FILTER 10 -5-19-51200 REPLACE CAB WINDOW 10-5-19-51200 FUEL PUMP 10 -5-19-51300 S101 MAINTENANCE 10 -5-19-51300 DIRECTNL LED 10-5-19-51300 R401 HITCH 10 -5-19-51400 MIDTOWN EXT PAY 1 10-5-19-51400 BLACKTOP 10-5-19-51400 BLACKTOP 10 -5-19-51400 ROAD BASE 10 -5-19-51434 N PEORIA RECONST 10-5-19-51434 MIDTOWN STORM SWR 10 -5-19-51434 N PEORIA RECONST 10 -5-19-51434 MIDTOWN RD CONSTR

AMOUNT **ACCOUNT DESCRIPTION** 210.72 OPERATING SUP 34.98 OPERATING SUP 285.85 OPERATING SUP 156.19 OPERATING SUP 43.69 SPECIAL PROGR 5.136.45 FUEL & OIL VE 75.00 COMPUTER SOFT 1,839.00 NEW EQUIPMENT 525.062.00 POLICE STATIO 1,670,067.00 POLICE STATIO 75.00 MISCELLANEOUS 1.180.00 R&M/BUILDINGS 13.99 R&M/VEHICLES 58.68 R&M/VEHICLES 465.86 R&M/VEHICLES 45.00 EDUCATION/MEE 56.67 TELEPHONE -TELEPHONE 1,324.80 UTILITIES 940.30 UTILITIES 193.14 UTILITIES 25.77 CONTRACTUAL S 25.77 CONTRACTUAL S 25.77 CONTRACTUAL S 25.77 CONTRACTUAL S 46.63 OPERATING SUP 900.78 FUEL & OIL VE 153.73 TURNOUT/SAFET 1,770.00 NEW EQUIPMENT 6,820.00 NEW EQUIPMENT 4.922.19 NEW EQUIPMENT 3,150.15 NEW EQUIPMENT 3,095.00 NEW EQUIPMENT 1.256.13 NEW EQUIPMENT 10.90 CLOTHING ALLO 1,420.79 R&M/BUILDINGS 340.00 R&M/BUILDINGS 1,002.82 R&M/EQUIPMENT 129.20 R&M/EQUIPMENT 56.46 R&M/EQUIPMENT 503.77 R&M/EQUIPMENT 75.41 R&M/EQUIPMENT 39.99 R&M/VEHICLES 123.56 R&M/VEHICLES 74.99 R&M/VEHICLES 210,483.22 R&M/STREETS 393.60 R&M/STREETS 411.20 R&M/STREETS 219.64 R&M/STREETS 30.650.00 STREET MAINT 2,475.00 STREET MAINT 2,000.00 STREET MAINT 2,676.00 STREET MAINT

VENDOR JOHN POHAR & SONS, INC **UNIVERSAL ASPHALT & EXC CHAMLIN & ASSOCIATES IN** IMUA-IL MUNICIPAL UTILI CALL ONE COMCAST BUSINESS PHONE AMEREN ILLINOIS AMEREN ILLINOIS CITY OF PERLI **CITY OF PERU CITY OF PERU** ARAMARK UNIFORM SERVICE CINTAS CORPORATION CINTAS CORPORATION COMCAST BUSINESS CABLE/ JOHN POHAR & SONS, INC **KENDRICK PEST CONTROL I** 1ST AYD AIRGAS USA, LLC-NORTH D AIRGAS USA, LLC-NORTH D DRESBACH DIST CO MAZE LUMBER COMPANY MAZE LUMBER COMPANY MIDWEST WHEEL COMPANIES MIDWEST WHEEL COMPANIES MIDWEST WHEEL COMPANIES QUILL CORPORATION S J SMITH CO., INC SMITH'S SALES & SERVICE SMITH'S SALES & SERVICE SMITH'S SALES & SERVICE UNITED RENTALS (NORTH A ARNESON OIL COMPANY ARNESON OIL COMPANY ARNESON OIL COMPANY ARNESON OIL COMPANY HYVEE US BANK VOYAGER FLEET S CARDMEMBER SERVICE LADZINSKI CEMENT FINISH FREEDOM BUILDINGS INC **KENDRICK PEST CONTROL I** KENDRICK PEST CONTROL I **KENDRICK PEST CONTROL I KENDRICK PEST CONTROL I** KENDRICK PEST CONTROL I

ACCOUNT DETAIL 10 -5-19-51434 MASS GRADING PAY APP 6 10 -5-19-51434 2020 GF ST PRGM PAY5 10 -5-19-53100 MISC ENGINEERING 10 -5-19-55510 MAR21 SAFETY TRAINING 10 -5-19-56100 1128977-1012 PEORIA ST 10 -5-19-56100 PW APR21 PHONE 10 -5-19-57100 15285-27851 RT 251 10 -5-19-57100 35940-87050 4003 PLNK RD 10 -5-19-57100 01-010019-00/PLANK RD-SALT BRN 10 -5-19-57100 01-010028-00/30TH ST NIGHT LT 10 -5-19-57100 01-010155-01/INTERSTATE ACRES 10 -5-19-57100 01-010190-00/JC PENNY RD NL 10 -5-19-57100 01-018109-00/4003 PLANK PW GRG 10 -5-19-57100 01-018121-00/4271 ED URBAN DR 10 -5-19-57100 01-018128-00/N PEORIA RNDABOUT 10 -5-19-57100 01-060803-00/4TH & 251 NL 10 -5-19-57100 01-060806-00/NAVIGATION LT 10-5-19-57100 01-070956-00/NICK/STADIUM/SS 10 -5-19-59900 MAT SERVICE 10 -5-19-59900 PW-CABINET SVC 10 -5-19-59900 PW CABINET SVC 10 -5-19-59900 PW INTERNET TO 05/16/21 10 -5-19-59900 SNOW CLEANUP 10 -5-19-59900 8TH & GREEN 10 -5-19-65200 LUBE OIL 10 -5-19-65200 GAS RENTALS 10 -5-19-65200 GAS RENTALS 10-5-19-65200 SUPPLIES 10-5-19-65200 SUPPLIES 10-5-19-65200 D307 10 -5-19-65200 LED LIGHTS 10 -5-19-65200 LED LIGHTS 10 -5-19-65200 GARAGE SUPPLIES 10 -5-19-65200 OFFICE SUPPLIES 10 -5-19-65200 ARGON MIX 10 -5-19-65200 MOTOR MIX 10 -5-19-65200 SAFETY GLASSES 10 -5-19-65200 MIX OIL 10 -5-19-65200 PAINT-PLANK RD 10 -5-19-65500 DIESEL FUEL 10 -5-19-65500 DIESEL FUEL 10-5-19-65500 DIESEL EUEL 10 -5-19-65500 DIESEL FUEL 10 -5-19-65500 MAR21 STMNT 10 -5-19-65500 MAR21-STREETS 10 -5-19-92900 RETIREMENT LUNCH 10 -5-21-59991 CURB&SIDWLK PAY3 10 -5-22-51100 MNTNCE OF SALT BARN 10 -5-22-51100 MAY21 MUN BLDG 10 -5-22-51100 MAY21 POLICE 10 -5-22-51100 MAY21 FIRE 10 -5-22-51100 MAY21 CEMETERY 10 -5-22-51100 MAY21 PW BLDG

AMOUNT **ACCOUNT DESCRIPTION** 51.566.00 STREET MAINT 35,578.12 STREET MAINT 1,171.00 ENGINEERING E 212.50 SAFETY TRAINI 53.36 TELEPHONE 461.89 TELEPHONE 120.90 UTILITIES 4.764.15 UTILITIES 0.35 LITILITIES 31.50 UTILITIES 89.74 LITILITIES 42.00 LITILITIES 835.69 UTILITIES UTILITIES 51.30 UTILITIES 10.50 UTILITIES 212.38 UTILITIES 12.60 UTILITIES 23.23 CONTRACTUAL S 168.06 CONTRACTUALS 106.56 CONTRACTUAL S 363.93 CONTRACTUAL S 3.714.00 CONTRACTUAL S 20.00 CONTRACTUAL S 201.99 OPERATING SUP 241.99 OPERATING SUP 272.11 OPERATING SUP 55.70 OPERATING SUP 78.46 OPERATING SUP 82.47 OPERATING SUP 712.14 OPERATING SUP 61.78 OPERATING SUP 251.20 OPERATING SUP 143.87 OPERATING SUP 5.58 OPERATING SUP 32.00 OPERATING SUP 15.00 OPERATING SUP 25.00 OPERATING SUP 161.64 OPERATING SUP 957.30 FUEL & OIL VE 559.95 FUEL & OIL VE 1.887.56 FUEL & OIL VE 657.92 FUEL & OIL VE 253.41 FUEL & OIL VE 776.67 FUEL & OIL VE 92.96 MISCELLANEOUS 1,796.14 CURB PROJECT 3,726.00 R&M/BUILDINGS 30.00 R&M/BUILDINGS 30.00 R&M/BUILDINGS 30.00 R&M/BUILDINGS 30.00 R&M/BUILDINGS 30.00 R&M/BUILDINGS

VENDOR	ACCOUNT	DETAIL
ATOR INC.	10 -5-22-51700	TOPSOIL
ATOR INC.	10 -5-22-51700	TOPSOIL
TITAN TELESCOPIC FLAGPO	10 -5-22-51700	FLAGPOLE KIT
ULINE	10 -5-22-51700	TRASH PICKERS
CALL ONE	10 -5-22-56100	1128988-1901 4TH ST-ADM
CALL ONE	10 -5-22-56100	1128989-1901 4TH ST-CLERK
AMEREN ILLINOIS	10 -5-22-57100	77250-21000 1901 4TH
CITY OF PERU	10 -5-22-57100	01-040691-00/PLAZA MIRROR BLD
CITY OF PERU	10 -5-22-57100	01-040694-00/1901 4TH ST
ATOR INC.	10 -5-22-57500	TOPSOIL
CINTAS CORP #396	10 -5-22-59900	ADM MATS/ADJ
CINTAS CORP #396		ADM MATS/ADJ
CINTAS CORP #396	10 -5-22-59900	ADM MATS/ADJ
CINTAS CORP #396		CITY HALL/FIRE MAT SVC
CINTAS CORP #396		CITY HALL/FIRE MATS
CINTAS CORP #396		CITY HALL/FIRE MATS
CINTAS CORP #396	10 -5-22-59900	•
CONNIE BERG	10 -5-22-59900	CLEAN 4/10; 4/17
ACTION FLAG CO	10 -5-22-92900	FLAGS
JOHN DEERE FINANCIAL	10 -5-23-47100	
AMAZON CAPITAL SERVICES		SUPPLIES-VETERANS PK
CARDMEMBER SERVICE		PARKS WIFI/INTERNET EQUIP
PERU AUTO ELECTRIC		GATOR MAINTENANCE
	10 -5-23-51212	
SPRINGFIELD ELECTRIC NAPA AUTO PARTS		VET PARK SCOREBOARD
PERU AUTO ELECTRIC	10 -5-23-51300	TRUCK MAINTENANCE
PERU AUTO ELECTRIC	10 -5-23-51300	
SMITH'S SALES & SERVICE	10 -5-23-51300	
SMITH'S SALES & SERVICE	10 -5-23-51300	
SMITH'S SALES & SERVICE	10 -5-23-51300	
BEACON ATHLETICS		FENCE SUPPLIES
FASTENAL CO	10 -5-23-51700	SUNSET PARK
GRAINCO FS INC	10 -5-23-51700	FIELD DRY
IL VALLEY EXCAVATING IN	10 -5-23-51700	MISC SVCS
IL VALLEY EXCAVATING IN	10 -5-23-51700	MISC SVCS
MAZE LUMBER COMPANY	10 -5-23-51700	FIELD CONDITIONER
MAZE LUMBER COMPANY	10 -5-23-51700	INFIELD CONDITIONER
RENTAL PROS 2 INC	10 -5-23-51700	SOD CUTTER
CITY OF PERU	10 -5-23-57100	01-010093-00/BAKER LAKE
CITY OF PERU	10 -5-23-57100	01-010104-00/VETERAN'S PK
CITY OF PERU	10 -5-23-57100	01-010105-00/BAKER LAKE
CITY OF PERU	10 -5-23-57100	01-050719-00/WASH PARK RR
CITY OF PERU	10 -5-23-57100	01-050720-00/MAUSOLEUM
CITY OF PERU	10 -5-23-57100	01-050733-00/PARK BARN
CITY OF PERU	10 -5-23-57100	01-050772-00/TENNIS CT WASH PK
CITY OF PERU	10 -5-23-57100	01-050799-00/CENT PARK RR
CITY OF PERU	10 -5-23-57100	01-050800-00/CONCESSION STND
CITY OF PERU	10 -5-23-57100	01-050803-00/SPLASH PAD
CITY OF PERU	10 -5-23-57100	01-050804-00/FOOD TRUCK#1
CITY OF PERU CITY OF PERU	10 -5-23-57100 10 -5-23-57100	01-050805-00/FOOD TRUCK#2 01-050806-00/FOOD TRUCK#3
CITY OF PERU	10 -5-23-57100	
CITI UF FERU	10-2-22-27100	01-030007-00/FOOD IRUCR#4

AMOUNT	ACCOUNT DESCRIPTION
250.00	
	R&M/GROUNDS
	R&M/GROUNDS
	R&M/GROUNDS
	TELEPHONE
	TELEPHONE
	UTILITIES
	UTILITIES
1,015.50	
	LANDSCAPING
	CONTRACTUAL S
44.57	CONTRACTUAL S
44.57	CONTRACTUAL S
250.00	CONTRACTUAL S
2,367.90	MISCELLANEOUS
335.86	CLOTHING ALLO
31.00	R&M/EQUIPMENT
2,875.45	R&M/EQUIPMENT
94.00	R&M/EQUIPMENT
32.17	R&M/PARK EQUI
704.13	R&M/PARK EQUI
120.23	R&M/VEHICLES
23.65	R&M/VEHICLES
677.00	R&M/VEHICLES
168.00	R&M/VEHICLES
24.00	R&M/VEHICLES
12.00	R&M/VEHICLES
1,436.00	R&M/GROUNDS
80.80	•
335.95	R&M/GROUNDS
370.00	R&M/GROUNDS
12.00	R&M/GROUNDS
1,005.38	•
1,517.20	R&M/GROUNDS
3,000.00	R&M/GROUNDS
2.55	UTILITIES
319.31	UTILITIES
10.30	UTILITIES
3.87	UTILITIES
463.79	UTILITIES
117.70	UTILITIES
32.43	UTILITIES
7.98	UTILITIES
12.45	UTILITIES
156.72	UTILITIES
-	UTILITIES

VENDOR CITY OF PERU **CITY OF PERU CITY OF PERU** CITY OF PFRU AMAZON CAPITAL SERVICES CYCLOPS WELDING & MFG FFRRFLIGAS FERRELIGAS HALM'S MOTOR SERVICE MAZE LUMBER COMPANY MAZE LUMBER COMPANY MAZE LUMBER COMPANY QUILL CORPORATION QUILL CORPORATION QUILL CORPORATION SMITH'S SALES & SERVICE CARDMEMBER SERVICE CARDMEMBER SERVICE DON'S CUSTOM CANVAS STARVED ROCK MEDIA **US BANK VOYAGER FLEET S** MUSCO SPORTS LIGHTING VALLEY APPLIANCE SALES CALL ONE AMEREN ILLINOIS AMEREN ILLINOIS **CITY OF PERU** MAZE LUMBER COMPANY JOHN DEERE FINANCIAL MENARDS ARNESON OIL COMPANY IOHN DEERE FINANCIAL JOHN DEERE FINANCIAL PERU PUBLIC LIBRARY GARBAGE FUND **KEY BENEFITS ADMINISTRA KEY BENEFITS ADMINISTRA REPUBLIC SERVICES #792 REPUBLIC SERVICES #792** UTILITY FUND METROPOLITAN LIFE INSUR METROPOLITAN LIFE INSUR CREATIVE SERVICES **CREATIVE SERVICES** METROPOLITAN LIFE INSUR METROPOLITAN LIFE INSUR METROPOLITAN LIFE INSUR METROPOLITAN LIFE INSUR

ACCOUNT DFTAIL 10 -5-23-57100 01-050808-00/FOOD TRUCK#5 10 -5-23-57100 01-060825-00/MCKINLEY PK 10 -5-23-57100 01-060873-00/MCKINLEY PK DIAM 10 -5-23-57100 01-070967-00/SUNSET PK RR 10 -5-23-65200 OFFICE SUPPLIES 10 -5-23-65200 YARDAGE SIGNS 10-5-23-65200 PROPANE 10-5-23-65200 PROPANE 10 -5-23-65200 TRUCK SUPPLIES 10-5-23-65200 SPLASH PAD SUPPLIES 10-5-23-65200 SUPPLIES 10 -5-23-65200 SUNSET PARK 10 -5-23-65200 OFFICE SUPPLIES 10 -5-23-65200 OFFICE SUPPLIES 10 -5-23-65200 OFFICE SUPPLIES 10 -5-23-65200 SNOW BLOWER 10-5-23-65210 AIRSHOW SAFETY POLO 10-5-23-65210 PARTY CITY-EASTER MASCOT 10-5-23-65210 RT6 BANNER 10-5-23-65210 EASTER EGG HUNT ADS 10-5-23-65500 MAR21-PARKS 10 -5-23-88000 MCKINLEY LIGHTS 10 -5-24-51200 REMOV SNOW EQP 10 -5-24-56100 1128981-2121 SHOOTING PARK RD 10 -5-24-57100 56462-08657 SHOOTING PK RD 10 -5-24-57100 87671-76497 MAUSOLEUM 10 -5-24-57100 01-050718-00/2121 SH PK-CMTRY 10 -5-24-57500 GRASS SEED 10 -5-24-65200 SAFETY SHIRTS 10-5-24-65200 SUPPLIES 10-5-24-65500 FUEL 10 -5-25-47100 KRAMER CA 10 -5-25-47100 MUDGE CA 10 -5-30-97020 PPRT RCVD 4/6/21 10 -5-30-97080 FY21 SUBSIDY 15 -5-15-45100 4/7 MEDICAL REQ 15 -5-15-45100 4/14 MEDICAL REQ 15 -5-15-45150 4/14 HRA REQ 15 -5-15-46150 4/7 HRA REQ 15 -5-15-53550 APR 21 FLEXPRO FEES 15 -5-15-53550 MAY 21 ADMIN COSTS 15 -5-15-53550 SYMETRA-JAN21 OVRPY 21 -5-90-57060 APR21 SCAVENGER 21 -5-90-57060 APR21 FUEL TAX 29 -5-76-93500 FY21 TRNS 2010 BOND INT 60 -5-12-45110 MAY21 LT/WS CLERK LIFE 60 -5-12-45120 MAY21 UTIL CLERK 60 -5-12-56000 MAR21 UTILITY BILLS 60 -5-12-59900 MAR21 UTILITY BILLS 60 -5-15-45110 MAY21 LT ADM LIFE 60 -5-15-45110 MAY21 WS ADM LIFE 60 -5-15-45120 MAY21 WS ADMIN 60 -5-15-45120 MAY21 LT ADMIN

AMOUNT **ACCOUNT DESCRIPTION** LITILITIES 3.87 UTILITIES UTILITIES 19.62 UTILITIES 45.12 OPERATING SUP 1.489.00 OPERATING SUP 170.10 OPERATING SUP 93.05 OPERATING SUP 113.97 OPERATING SUP 31.99 OPERATING SUP 71.06 OPERATING SUP 30.57 OPERATING SUP 40.94 OPERATING SUP 32.15 OPERATING SUP 3.11 OPERATING SUP 3,500.00 OPERATING SUP 89.85 EVENTS/PROGRA 108.74 EVENTS/PROGRA 200.00 EVENTS/PROGRA 300.00 EVENTS/PROGRA 817.33 FUEL & OIL VE 85,000.00 NEW EQUIPMENT 160.00 R&M/EQUIPMENT 64.56 TELEPHONE 379.64 UTILITIES 94.98 UTILITIES 30.11 UTILITIES 133.90 LANDSCAPING 29.48 OPERATING SUP 137.94 OPERATING SUP 1.302.73 EUEL & OIL VE 168.94 CLOTHING ALLO 182.82 CLOTHING ALLO 9.538.83 CONTRIB TO LI 13,000.00 TRANSFER TO G 4,651.66 HEALTH CLAIMS 8,396.62 HEALTH CLAIMS 3,878.15 HRA CLAIMS 1.739.77 FSA CLAIMS 100.00 ADMIN FEES 41,534.84 ADMIN FEES (36,814.72) ADMIN FEES 70,223.66 SCAVENGER CON 423.80 SCAVENGER CON 44.915.65 2010 BOND EXP 17.30 GROUP INSURAN 55.61 DENTAL INSURA 2.256.42 POSTAGE 554.23 CONTRACTUAL S 95.15 GROUP INSURAN 60.55 GROUP INSURAN 484.41 DENTAL INSURA 458.09 DENTAL INSURA

VENDOR **INSURANCE FUND INSURANCE FUND** AMAZON CAPITAL SERVICES AMAZON CAPITAL SERVICES AMAZON CAPITAL SERVICES AMAZON CAPITAL SERVICES IOHN DEERE FINANCIAL RITZ SAFFTY CINTAS CORP #396 **CINTAS CORP #396 CINTAS CORP #396** BHMG ENGINEERS BHMG SERVICE CORPORATIO **CHAMLIN & ASSOCIATES IN CHAMLIN & ASSOCIATES IN** MERCHANT SERVICES MERCHANT SERVICES IMUA-IL MUNICIPAL UTILI SARA BALT CARDMEMBER SERVICE CALL ONE FICEK ELECTRIC & COMMUN IV NFT **CINTAS CORP #396** CINTAS CORP #396 CINTAS CORP #396 **CINTAS CORP #396 CINTAS CORP #396 CINTAS CORP #396 CINTAS CORP #396** CINTAS CORP #396 **CINTAS CORP #396 CINTAS CORP #396** CINTAS CORP #396 **CINTAS CORP #396** CINTAS CORP #396 **CINTAS CORP #396 CINTAS CORP #396** CINTAS CORPORATION CINTAS CORPORATION TYLER TECHNOLOGIES AMAZON CAPITAL SERVICES AMAZON CAPITAL SERVICES CARDMEMBER SERVICE JOHN'S SERVICE & SALES **KENDRICK PEST CONTROL I** KENDRICK PEST CONTROL I

ACCOUNT DETAIL 60 -5-15-45181 4/7 HRA-UTIL 60 -5-15-45181 4/14 HRA-UTIL 60 -5-15-47100 HUETTEMANN CA 60 -5-15-47100 PYSZKA CA 60 -5-15-47100 STRACK CA 60 -5-15-47100 BRANDNER CA 60 -5-15-47100 NEWTON CA 60 -5-15-47100 KASZYNSKI CA 60 -5-15-47200 PW UNIF/MATS/SUPPL 60 -5-15-47200 ELEC UNIF/MATS/SUPPL 60 -5-15-47200 ELEC UNIF/MATS 60 -5-15-47200 PW UNIF/MATS 60 -5-15-47200 ELEC UNIF/MATS 60 -5-15-47200 PW UNIF/MATS 60 -5-15-47200 ELEC UNIFORMS/MATS 60 -5-15-47200 ELEC UNIFORMS/MATS 60 -5-15-47200 PW UNIFORMS/MATS 60 -5-15-53100 ENVIRONMTNL ENG 60 -5-15-53100 GENERATOR ISSUE 60 -5-15-53100 WWTP RISK ASSESS 60 -5-15-53100 PILOT STUDIES 60 -5-15-53500 MAR21 CC FEES 60 -5-15-53500 MAR21 WEBPAY FEES 60 -5-15-55510 MAR21 SAFETY TRAINING 60 -5-15-55900 BALT-MILEAGE REIMB 60 -5-15-56000 AREA1 PH6 SEWER POSTAGE 60 -5-15-56100 1128979 4005 PLANK RD 60 -5-15-56100 IP OFFICE MAINT 60 -5-15-56150 APR21 INTERNET 60 -5-15-59900 ELEC MATS/ADJ 60 -5-15-59900 ELEC MATS/ADJ 60 -5-15-59900 ELEC MATS/ADJ 60 -5-15-59900 ELEC MATS/ADJ 60 -5-15-59900 PW UNIF/MATS/SUPPL 60 -5-15-59900 ELEC UNIF/MATS/SUPPL 60 -5-15-59900 ELEC UNIF/MATS 60 -5-15-59900 PW UNIF/MATS 60 -5-15-59900 ELEC UNIF/MATS 60 -5-15-59900 PW UNIF/MATS 60 -5-15-59900 PW UNIFORMS/MATS 60 -5-15-59900 ELEC CABINET SERV 60 -5-15-59900 ELEC CABINET SVC 60 -5-15-59900 INSITE FEES 60 -5-15-65200 OFFICE SUPPLIES 60 -5-15-65200 OFFICE SUPPL 60 -5-15-92900 MEAL-UNYTITE&251 60 -5-61-51100 HEATER REPAIR 60 -5-61-51100 APR21 ELEC PLNT 60 -5-61-51100 APR21 HYDRO

AMOUNT **ACCOUNT DESCRIPTION** 385 74 KBA-HBA FUND 234.10 KBA-HRA FUND 334.96 CLOTHING ALLO 99.99 CLOTHING ALLO 416.00 CLOTHING ALLO 142.00 CLOTHING ALLO 86.84 CLOTHING ALLO 289.75 CLOTHING ALLO 440.08 UNIFORM SERVI 441.70 UNIFORM SERVI 441 70 LINIFORM SERVI 440.08 LINIFORM SERVI 441.70 UNIFORM SERVI 440.08 UNIFORM SERVI 441.70 UNIFORM SERVI 146.95 UNIFORM SERVI 440.08 UNIFORM SERVI 1.173.91 ENGINEERING E 3.943.88 ENGINEERING E 4.021.00 ENGINEERING E 1.020.50 ENGINEERING F 769.44 BANK FEES/SER 2,717.15 BANK FEES/SER 212.50 SAFETY TRAINI 85.12 TRAVEL/MILEAG 60.00 POSTAGE 241.54 TELEPHONE 309.00 TELEPHONE 150.00 INTERNET ACCE (24.73) CONTRACTUAL S (22.24) CONTRACTUAL S (22.24) CONTRACTUAL S (22.48) CONTRACTUAL S (24.17) CONTRACTUAL S (24.41) CONTRACTUAL S (24.17) CONTRACTUAL S (26.90) CONTRACTUAL S 201.17 CONTRACTUAL S 208.92 CONTRACTUAL S 140.55 CONTRACTUAL S 207.46 CONTRACTUAL S 140.55 CONTRACTUALS 145.53 CONTRACTUAL S 275.83 CONTRACTUAL S 30.34 CONTRACTUAL S 92.34 CONTRACTUAL S 3,298.75 CONTRACTUAL S 176.28 OPERATING SUP 11.66 OPERATING SUP 98.90 MISCELLANEOUS 162.99 R&M/BUILDINGS 15.00 R&M/BUILDINGS 15.00 R&M/BUILDINGS

VENDOR	ACC
INMAN ELECTRIC MOTORS,	60 -5-6
ALTORFER INDUSTRIES, IN	60 -5-6
IL MUNICIPAL ELECTRIC A	60 -5-6
CARDMEMBER SERVICE	60 -5-6
HALM'S MOTOR SERVICE	60 -5-6
JOHN DEERE FINANCIAL	60 -5-6
MAZE LUMBER COMPANY	60 -5-6
MENARDS	60 -5-6
NORTHERN PARTNERS COOPE	60 -5-6
CITY OF PERU	60 -5-6
AMEREN ILLINOIS	60 -5-6
AMEREN ILLINOIS	60 -5-6
CITY OF PERU	60 -5-6
CENTRAL MILLWRIGHT SERV	60 -5-6
SMITH'S SALES & SERVICE	60 -5-6
ANIXTER INC	60 -5-6

ACCOUNT	DETAIL
) -5-61-51200	WATER ST PCB MOTOR
) -5-61-51208	#14 REPAIR
) -5-61-51208	#11 REPAIR
) -5-61-51208	#13 TEST ENGINE OIL
) -5-61-51208	#11 TEST ENGINE OIL
) -5-61-51208	#12 TEST ENGINE OIL
) -5-61-51208	#14 TEST ENGINE OIL
) -5-61-51208	#15 TEST ENGINE OIL
) -5-61-51208	#17 TEST ENGINE OIL
) -5-61-51208	#16 TEST ENGINE OIL
) -5-61-64310	MAR 2021 LARGE POWER
) -5-61-65200	OIL ABSORB BOOMS
) -5-61-65200	AIR GAUGE
) -5-61-65200	KITCHEN
) -5-61-65200	LUMBER
) -5-61-65200	STORAGE TOTE
) -5-61-65600	DIESEL FOR PLANK GEN
) -5-61-65600	DIESEL FOR PLANK GEN
) -5-61-65600	DIESEL FOR RAIL GEN
) -5-61-65600	DIESEL FOR PLANK GEN
) -5-61-66720	01-010040-00/251&SP RD ST LT
) -5-61-66720	01-010156-00/251&I80 S-SGNL 5
) -5-61-66720	01-010188-00/4001 PLNK RD SUBS
) -5-61-66720	01-010191-00/RT251&38TH ST LTS
) -5-61-66720	01-010194-00/251&WNZL SGNL 4
) -5-61-66720	01-010195-00/251&WNZL ST LTS
) -5-61-66720	01-010201-00/PLNK RD GEN STN
) -5-61-66720	01-010206-00/4005 PLANK RD
) -5-61-66720	01-010222-00/180&PLNK HWY LTS
) -5-61-66720	01-018056-00/251&MDTWN ST LTS
) -5-61-66720	01-018105-00/RT251&I80 N SGNL6
) -5-61-66720	01-018123-00/251&38TH SNGL 8
) -5-61-66720	01-018124-00/251&SP RD SGNL 3
) -5-61-66720	01-018125-00/251&I80 HWY LTS
) -5-61-66720	01-018127-00/251&MDTWN SGNL9
) -5-61-66720	01-040644-00/4TH&PEORIA SGNL1
) -5-61-66720	01-040669-00/4TH&WEST SGNL2
) -5-61-66720	01-060821-00/251&RT6 HWY LTS
) -5-61-66720	01-070918-03/1026 CENTER ST
) -5-61-66720	01-080991-00/PERU RAIL GEN STN
) -5-61-66720	01-080997-00/251&UNYT SGNL 10
) -5-61-66730	66792-35002 1026 CENTER ST
) -5-61-66730	69001-44002 4003 PLNK RD
) -5-61-66740	01-070952-00/LT PLANT/BOILER
) -5-62-51200	JACK/HITCH REPAIR
) -5-62-51200	EQUIPMENT REPAIR
) -5-62-51290	DISTR SUPPLIES
) -5-62-51290	INSU POSTS
) -5-62-51290	DISTR SUPPLIES
) -5-62-51290	PROTECTIVE GLOVES
) -5-62-51290	DISTR SUPPLIES
) -5-62-51290	INSULATOR BRCKTS
) -5-62-51290	DISTR SUPPLIES

AMOUNT ACCOUNT DESCRIPTION 358.60 R&M/EQUIPMENT 42.00 R&M/GENERATIO 248.00 R&M/GENERATIO 135.00 R&M/GENERATIO 1,330,771.23 LARGE POWER P 139.73 OPERATING SUP 8.99 OPERATING SUP 12.99 OPERATING SUP 27.00 OPERATING SUP 84.90 OPERATING SUP 10,305.00 FUEL OIL 15,459.56 FUEL OIL 7,388.50 FUEL OIL 10,555.00 FUEL OIL 56.16 PURCHASED POW 15.17 PURCHASED POW 809.92 PURCHASED POW 66.24 PURCHASED POW 20.26 PURCHASED POW 114.75 PURCHASED POW 2,206.10 PURCHASED POW 1,269.15 PURCHASED POW 422.56 PURCHASED POW 95.65 PURCHASED POW 37.64 PURCHASED POW 37.64 PURCHASED POW 42.85 PURCHASED POW 277.92 PURCHASED POW 17.61 PURCHASED POW 24.44 PURCHASED POW 26.17 PURCHASED POW 444.33 PURCHASED POW 5.49 PURCHASED POW 1,699.13 PURCHASED POW 30.35 PURCHASED POW 96.18 PURCHASED POW 2,275.72 PURCHASED POW 26.87 PURCHASED WAT 447.29 R&M/EQUIPMENT 125.00 R&M/EQUIPMENT 624.50 R&M/DIST EQUI 5,250.00 R&M/DIST EQUI 1,046.10 R&M/DIST EQUI 1,932.09 R&M/DIST EQUI 249.20 R&M/DIST EQUI 1,220.00 R&M/DIST EQUI 108.75 R&M/DIST EQUI

VENDOR	ACCOUNT	DETAIL	AMOUNT	ACCOUNT DESCRIPTION
ANIXTER INC	60 -5-62-51290	INSU COMPND	335.00	R&M/DIST EQUI
ANIXTER INC	60 -5-62-51290	DISTR SUPPLIES	1,096.25	R&M/DIST EQUI
ANIXTER INC	60 -5-62-51290	DISTR SUPPLIES	1,366.50	R&M/DIST EQUI
ANIXTER INC	60 -5-62-51290	CUTOUTS	1,066.44	R&M/DIST EQUI
ANIXTER INC	60 -5-62-51290	TERMINATORS	1,572.60	R&M/DIST EQUI
ATLAS CRANE SERVICE	60 -5-62-51290	BOOM RENTAL	1,920.00	R&M/DIST EQUI
CYCLOPS WELDING & MFG	60 -5-62-51290	SWITCH MODIFICATIONS	138.00	R&M/DIST EQUI
GATZA ELECTRICAL CONTRA	60 -5-62-51290	2604 LAURA DR	2,656.20	R&M/DIST EQUI
MCMASTER-CARR	60 -5-62-51290	TIMER FUSE	168.61	R&M/DIST EQUI
MENARDS	60 -5-62-51290	SUPPLIES	50.65	R&M/DIST EQUI
SHEARER TREE SERVICE	60 -5-62-51290	5TH & PLUM TRIM	630.00	R&M/DIST EQUI
SPRINGFIELD ELECTRIC	60 -5-62-51290	WIRE-ROUNDABOUT LGHTS	3,355.78	R&M/DIST EQUI
SPRINGFIELD ELECTRIC	60 -5-62-51290	WIRE-ROUNDABOUT LGHTS	3,355.78	R&M/DIST EQUI
SPRINGFIELD ELECTRIC	60 -5-62-51290	WIRE -ROUNDABOUT LIGHTS	1,710.36	R&M/DIST EQUI
SPRINGFIELD ELECTRIC	60 -5-62-51290	WIRE-ROUNDABOUT LGHTS	570.12	R&M/DIST EQUI
SPRINGFIELD ELECTRIC	60 -5-62-51290	WIRE-ROUNDABOUT LGHTS	3,355.78	R&M/DIST EQUI
SPRINGFIELD ELECTRIC	60 -5-62-51290	ROUNDABOUT SUPPLIES	265.01	R&M/DIST EQUI
SPRINGFIELD ELECTRIC	60 -5-62-51290	ROUNDABOUT SUPPLIES	46.42	R&M/DIST EQUI
SPRINGFIELD ELECTRIC	60 -5-62-51290	DISTR SUPPLIES	27.15	R&M/DIST EQUI
SPRINGFIELD ELECTRIC	60 -5-62-51290	DISTR SUPPLIES	302.87	R&M/DIST EQUI
SPRINGFIELD ELECTRIC	60 -5-62-51290	WIRE-COUNCIL DR	197.89	R&M/DIST EQUI
SPRINGFIELD ELECTRIC	60 -5-62-51290	DISTR SUPPLIES	25.75	R&M/DIST EQUI
SPRINGFIELD ELECTRIC	60 -5-62-51290	DISTR SUPPLIES	1,162.00	R&M/DIST EQUI
SPRINGFIELD ELECTRIC	60 -5-62-51290	DISTR SUPPL-N PEORIA	254.08	R&M/DIST EQUI
SPRINGFIELD ELECTRIC	60 -5-62-51290	DISTR SUPPLIES	145.06	R&M/DIST EQUI
SPRINGFIELD ELECTRIC	60 -5-62-51290	DISTR SUPPLIES	653.04	R&M/DIST EQUI
SPRINGFIELD ELECTRIC	60 -5-62-51290	CONNECTORS	564.29	R&M/DIST EQUI
SPRINGFIELD ELECTRIC	60 -5-62-51290	DISTR SUPPLIES	74.49	R&M/DIST EQUI
SPRINGFIELD ELECTRIC	60 -5-62-51290	TUBING	229.34	R&M/DIST EQUI
T & R ELECTRIC SUPPLY C	60 -5-62-51290	THREE PHASE TRANSFORMER	5,950.00	R&M/DIST EQUI
BLACKBURN MFG CO	60 -5-62-65200	MARKER FLAGS	389.23	OPERATING SUP
CARDMEMBER SERVICE	60 -5-62-65200	POWER TOOLS BATTERIES	141.74	OPERATING SUP
FASTENAL CO	60 -5-62-65200	CABLE TIES	327.39	OPERATING SUP
FASTENAL CO	60 -5-62-65200	DIST SUPPLIES	26.38	OPERATING SUP
FASTENAL CO	60 -5-62-65200	DIST SUPPLIES	156.90	OPERATING SUP
FASTENAL CO	60 -5-62-65200	DISTR SUPPLIES	33.21	OPERATING SUP
FASTENAL CO		DISTR SUPPLIES	45.50	OPERATING SUP
FASTENAL CO	60 -5-62-65200	DISTR SUPPLIES	15.48	OPERATING SUP
MENARDS	60 -5-62-65200	SUPPLIES	490.05	OPERATING SUP
SISLER ICE & ICE CREAM	60 -5-62-65200	ICE	70.00	OPERATING SUP
SMITH'S SALES & SERVICE	60 -5-62-65200	SHOP SUPPLIES	68.00	OPERATING SUP
SMITH'S SALES & SERVICE	60 -5-62-65200			OPERATING SUP
UNITED RENTALS (NORTH A		DISTR SUPPLIES		OPERATING SUP
ANIXTER INC		TOOL ATTACHEMENT		SMALL TOOLS
SPRINGFIELD ELECTRIC	60 -5-63-51200	STREET LIGHT COVERS		R&M/EQUIPMENT
UUSCO OF ILLINOIS INC	60 -5-63-51200	STREET LIGHTS	•	R&M/EQUIPMENT
FICEK ELECTRIC & COMMUN	60 -5-64-51200	HYDRO PHONE REPAIR		R&M/EQUIPMENT
TOEDTER OIL CO INC		EQUIPMENT OIL		R&M/EQUIPMENT
WASTE MANAGEMENT CORP S		DUMPSTER SERVICE		R&M/TRASH RAC
CALL ONE		1128971 952 N 27TH		TELEPHONE
MENARDS	60 -5-64-65200			OPERATING SUP
KENDRICK PEST CONTROL I		DISPOSAL PLNT		R&M BUILDINGS
KENDRICK PEST CONTROL I	60 -5-72-51100	WWWTP	35.00	R&M BUILDINGS

VENDOR
CENTRAL MILLWRIGHT SERV
CENTRAL MILLWRIGHT SERV
TEST INC.
CALL ONE
MIDWEST SALT
VIKING CHEMICAL COMPANY
COLUMBIA PIPE & SUPPLY
CITY OF PERU
AMEREN ILLINOIS
AMEREN ILLINOIS
CHAMLIN & ASSOCIATES IN
IL VALLEY EXCAVATING IN
IL VALLEY EXCAVATING IN
UTILITY EQUIPMENT CO
JOHN POHAR & SONS, INC CALL ONE
CALLONE
AMEREN ILLINOIS
AMEREN ILLINOIS
IL OFFICE OF THE STATE
COLUMBIA PIPE & SUPPLY
COLUMBIA PIPE & SUPPLY
CORE&MAIN
FERGUSON ENTERPRISES LL
FERGUSON ENTERPRISES LL
FERGUSON WATERWORKS
JOHN DEERE FINANCIAL
MENARDS

ACCOUNT	DETAIL
60 -5-72-51200	EQUIP REPAIR
60 -5-72-51200	LOCKING LID
60 -5-72-52804	WATER & WWTP CONTRACT
60 -5-72-56100	1128970 2901 PEORIA ST
60 -5-72-61300	SALT
60 -5-72-61800	CHLORINE
60 -5-72-65200	PVC PIPE
60 -5-72-66720	01-010202-01/WELL 8
60 -5-72-66720	01-018013-00/WATER TWR MAY RD
60 -5-72-66720	01-018130-00 NPEORIA/WTR RADIO
60 -5-72-66720	01-030461-00/PUTNAM ST PMP STN
60 -5-72-66720	01-070948-00/WELL 6
60 -5-72-66720	01-070955-00/WELL 7
60 -5-72-66720	01-070957-00/WELL 5
60 -5-72-66720	01-088098-00/WELL 9
60 -5-72-66730	09973-76815 RT 6 WEST
60 -5-72-66730	16520-07000 900 BRUNNER
60 -5-72-66730	60154-25937 901 BRUNNER
60 -5-73-51520	GRANT ST W MAIN
60 -5-73-51520	WATER/SEWER SVCS
60 -5-73-52000	WATER/SEWER SVCS
60 -5-73-52000	
60 -5-73-52000 60 -5-73-52000	STOCK SUPPLIES SUPPLIES
60 -5-73-52000	STOCK
60 -5-73-52000	STOCK&REPAIRS
60 -5-73-52000	STORM SEWER
60 -5-73-52940	DONLAR LIFT STN MNTNCE
60 -5-73-56100	1128982 1352 E ROCK ST
60 -5-73-56100	1128984 700 30TH ST
60 -5-73-57100	78187-01938 2909 PEORIA ST
60 -5-73-57100	86200-06895 BRUNNER ST
60 -5-73-59900	BOILER INSPECT/CERTIF
60 -5-73-65200	DIST SUPPLIES
60 -5-73-65200	DIST SUPPLIES
60 -5-73-65200	DIST SUPPLIES
60 -5-73-65200	TOOL KIT
60 -5-73-65200	SUPPLIES
60 -5-73-65200	FLAGS
60 -5-73-65200	SANITIZER
60 -5-73-65200	RADIO CHARGR
60 -5-73-65200	SUPPLIES
60 -5-73-65200	SAFETY CLOTHES
60 -5-73-65200	
60 -5-73-65200	
60 -5-73-65200	SUPPLIES

AMOUNT	ACCOUNT DESCRIPTION
2,040.40	R&M EQUIPMENT
523.42	R&M EQUIPMENT
23,331.63	WS/WWTP SERVI
	TELEPHONE
2,759.88	SALT
2,776.06	SALT
2,673.60	SALT
2,822.43	SALT
2,762.04	SALT
2,724.29	SALT
2,746.94	SALT
2,797.63	SALT
	CHLORINE
27.28	OPERATING SUP
	PURCHASED POW
	PURCHASED POW
	PURCHASED POW
5,576.93	PURCHASED POW
120.43	PURCHASED POW
27.79	PURCHASED POW
7,656.69	PURCHASED POW
16,015.14	PURCHASED POW
•	PURCHASED POW
	PURCHASED POW
1,304.06	PURCHASED POW
540.50	R&M/WATER MAI
660.00	R&M/WATER MAI
2,660.00	R&M SEWERS
649.31	R&M SEWERS
245.47	R&M SEWERS
210.00	R&M SEWERS
216.45	R&M SEWERS
241.83	R&M SEWERS
165.00	R&M SEWERS
5,836.60	R&M LIFT STAT
313.80	TELEPHONE
54.99	TELEPHONE
986.32	UTILITIES
272.88	UTILITIES
200.00	CONTRACTUAL S
1,372.35	OPERATING SUP
778.66	OPERATING SUP
367.68	OPERATING SUP
231.50	OPERATING SUP
914.76	OPERATING SUP
149.89	OPERATING SUP
1.89	OPERATING SUP
249.99	OPERATING SUP
34.96	OPERATING SUP
90.96	OPERATING SUP
12.97	OPERATING SUP
207.62	OPERATING SUP
354.77	OPERATING SUP

VENDOR	ACCOUNT	DETAIL	AMOUNT	ACCOUNT DESCRIPTION
MENARDS	60 -5-73-65200	SUPPLIES	207.94	OPERATING SUP
MENARDS	60 -5-73-65200	SUPPLIES	65.11	OPERATING SUP
MENARDS	60 -5-73-65200	SUPPLIES	409.75	OPERATING SUP
JOHN DEERE FINANCIAL	60 -5-73-65300	SPOTLIGHT	108.46	SMALL TOOLS
JOHN DEERE FINANCIAL	60 -5-73-65300	MISC TOOLS	459.89	SMALL TOOLS
CITY OF PERU	60 -5-73-66720	01-010064-00/PRGR PK PUMP STN	1.28	PURCHASED POW
CITY OF PERU	60 -5-73-66720	01-010087-00/30TH ST PUMP STN	47.25	PURCHASED POW
CITY OF PERU	60 -5-73-66720	01-010272-00/C F PUMP STATION	94.26	PURCHASED POW
CITY OF PERU	60 -5-73-66720	01-010290-00/LFT STN @ RR	157.61	PURCHASED POW
CITY OF PERU	60 -5-73-66720	01-010296-00/PUMP STN BY ARBYS	1,630.00	PURCHASED POW
CITY OF PERU	60 -5-73-66720	01-018014-00/LFT STN QUESSE	57.67	PURCHASED POW
CITY OF PERU	60 -5-73-66720	01-018061-00/1352 MAY RD	66.01	PURCHASED POW
CITY OF PERU	60 -5-73-66720	01-080221-00/PUMP STN DONLAR	14.71	PURCHASED POW
MAZE LUMBER COMPANY	60 -5-74-51100	LUMBER	147.25	R&M BUILDINGS
ARROW SALES & SERVICE	60 -5-74-51200	EXTINGUISHER SVCS	39.00	R&M EQUIPMENT
IL VALLEY EXCAVATING IN	60 -5-74-51200	CLEANUP SVCS	780.00	R&M EQUIPMENT
MACHINERY MAINTENANCE I	60 -5-74-51200	REBUILD PUMP	5,899.39	R&M EQUIPMENT
MACHINERY MAINTENANCE I	60 -5-74-51200	REBUILD SPEED REDUCER	6,763.39	R&M EQUIPMENT
USA BLUEBOOK	60 -5-74-51200	DIFFUSER PART	488.71	R&M EQUIPMENT
CEDARCHEM, LLC	60 -5-74-62200	FLOCCULENT	1,386.90	SLUDGE FLOCCU
<b>REPUBLIC SERVICES #792</b>	60 -5-74-65010	MAR21 SLUDGE DISPOSAL	5,809.15	SLUDGE REMOVA
FASTENAL CO	60 -5-74-65200	WASTE WATER SUPPLIES	4.50	OPERATING SUP
MENARDS	60 -5-74-65200	UTILITY WINDOW	39.99	OPERATING SUP
MENARDS	60 -5-74-65200	SUPPLIES	87.16	OPERATING SUP
MENARDS	60 -5-74-65200	SUPPLIES	46.44	OPERATING SUP
SMITH'S SALES & SERVICE	60 -5-74-65200	WASTE WATER SUPPLIES	46.00	OPERATING SUP
CITY OF PERU	60 -5-74-66720	01-070912-01/DISPOSAL PLT LGHT	14,335.95	PURCHASED POW
CITY OF PERU	60 -5-74-66720	01-080591-00/3600 RT 6 WWTP	9,097.26	PURCHASED POW
IL VALLEY EXCAVATING IN	60 -5-74-92900	CLEANUP SVCS	1,810.00	MISCELLANEOUS
DRAKE-SCRUGGS EQUIPMENT	60 -5-75-51300	E203 BOOM RPR	2,733.80	R&M/VEHICLES
PERU AUTO ELECTRIC	60 -5-75-51300	TRUCK SUPPLIES	13.95	R&M/VEHICLES
SMITH'S SALES & SERVICE	60 -5-75-51300	TRUCK SUPPLIES	31.00	R&M/VEHICLES
HYVEE	60 -5-75-65500	MAR21 STMNT	30.98	FUEL & OIL VE
US BANK VOYAGER FLEET S	60 -5-75-65500	MAR21 FUEL-ELEC	1,422.18	FUEL & OIL VE
US BANK VOYAGER FLEET S	60 -5-75-65500	MAR21 FUEL-WATER	1,264.34	FUEL & OIL VE
JOHN POHAR & SONS, INC	60 -5-77-88405	THE POINTE UTILITIES-APP3	50,000.00	NEW WATER MAI
CHAMLIN & ASSOCIATES IN	60 -5-77-88500	AREA 1 PH 5	594.00	SEWER SEPARAT
CHAMLIN & ASSOCIATES IN	60 -5-77-88500	AREA 5 PH 1	51,341.00	SEWER SEPARAT
CHAMLIN & ASSOCIATES IN	60 -5-77-88850	EWWTP SLUDGE TANK	3,726.00	SYSTEM UPGRAD
ADVANCED SANITATION	80 -5-90-65200	CONTAINER RENTAL	2,500.00	OPERATING SUP
CHAMLIN & ASSOCIATES IN	80 -5-90-89550	LANDFILL STUDY	1,432.81	LANDFILL CLOS
JOHN POHAR & SONS, INC	85 -5-90-52650	T-HANGAR GRADING	13,952.00	R&M RUNWYS/AP
CALL ONE	85 -5-90-56100	1128973-4251 ED URBAN DR	278.03	TELEPHONE
AMEREN ILLINOIS	85 -5-90-57100	08660-38091 PLNK RD	2,149.17	UTILITIES
AMEREN ILLINOIS	85 -5-90-57100	61228-53139 PLNK RD	1,638.65	UTILITIES
CITY OF PERU	85 -5-90-57100	0101014900/RUNWAY LIGHTS	1,000.51	UTILITIES
CITY OF PERU	85 -5-90-57100	0101018701/OFFICE	478.19	UTILITIES
CITY OF PERU	85 -5-90-57100	0101024200/MIDDLE HANGAR	39.14	UTILITIES
CITY OF PERU	85 -5-90-57100	0101024300/WEST HANGAR BLDG	78.06	UTILITIES
CITY OF PERU	85 -5-90-57100	0101026301/HANGAR 18	0.46	UTILITIES
CITY OF PERU	85 -5-90-57100	0101026504/HANGAR 20	-	UTILITIES
CITY OF PERU	85 -5-90-57100	0101027400/AIRPORT LANDING GEA	25.94	UTILITIES
CITY OF PERU	85 -5-90-57100	0101028500/CORP HANGAR #1	307.04	UTILITIES


VENDOR	ACCOUNT	DETAIL	AMOUNT	ACCOUNT DESCRIPTION
CITY OF PERU	85 -5-90-57100	0101800000/3 E HANGAR HOUSE	40.07	UTILITIES
CITY OF PERU	85 -5-90-57100	0101801800/WEATHER TOWER	52.81	UTILITIES
CITY OF PERU	85 -5-90-57100	0101803601/CAR RENTAL OFF	3.87	UTILITIES
CITY OF PERU	85 -5-90-57100	0101807000/AIRPORT HNGR	891.48	UTILITIES
CITY OF PERU	85 -5-90-57100	0101807101/HANGAR 31	0.35	UTILITIES
CITY OF PERU	85 -5-90-57100	0101807200/HANGAR 32	-	UTILITIES
CITY OF PERU	85 -5-90-57100	0101807501/HANGAR 35	0.35	UTILITIES
IBM CORPORATION	85 -5-90-59900	RADAR SERVICE	477.00	CONTRACTUAL S
IV NET	85 -5-90-92900	APR21 INTERNET	50.00	MISCELLANEOUS

TOTAL \$ 4,684,133.96

# City of Peru Payroll Totals

GENERAL FUND	
10 ELECTED OFFICIALS	7,617.93
12 CLERK'S OFFICE	2,212.17
14 ENGINEER	14,297.94
15 ADMINISTRATIVE	976.67
16 POLICE	82,151.31
17 FIRE	19,201.15
19 STREET	26,807.84
22 BUILDINGS & GROUNDS	0.00
23 PARKS	10,777.31
24 CEMETERY	3,242.72
25 CITY GARAGE	6,358.80
26 FINANCE	17,467.39
26 FINANCE 10 TOTAL GENERAL FUND	17,467.39 191,111.23
10 TOTAL GENERAL FUND	
10 TOTAL GENERAL FUND	191,111.23
10 TOTAL GENERAL FUND UTILITY FUND 12 CLERK'S OFFICE	6,246.46
10 TOTAL GENERAL FUND UTILITY FUND 12 CLERK'S OFFICE 15 ADMINISTRATIVE	<u>191,111.23</u> 6,246.46 1,827.24
10 TOTAL GENERAL FUND UTILITY FUND 12 CLERK'S OFFICE 15 ADMINISTRATIVE 61 POWER & GENERATION	191,111.23 6,246.46 1,827.24 8,511.29
10 TOTAL GENERAL FUND UTILITY FUND 12 CLERK'S OFFICE 15 ADMINISTRATIVE 61 POWER & GENERATION 62 DISTRIBUTION SYSTEM	6,246.46 1,827.24 8,511.29 31,171.39
10 TOTAL GENERAL FUND UTILITY FUND 12 CLERK'S OFFICE 15 ADMINISTRATIVE 61 POWER & GENERATION 62 DISTRIBUTION SYSTEM 64 HYDROELECTRIC PLANT	6,246.46 1,827.24 8,511.29 31,171.39 4,392.65
10 TOTAL GENERAL FUND UTILITY FUND 12 CLERK'S OFFICE 15 ADMINISTRATIVE 61 POWER & GENERATION 62 DISTRIBUTION SYSTEM 64 HYDROELECTRIC PLANT 72 WATER TREATMENT	6,246.46 1,827.24 8,511.29 31,171.39 4,392.65 0.00

**TOTAL** \$ 262,748.79



Post Office Box 299 Peru, Illinois 61354

April 22, 2021

Mayor Scott J. Harl, Mayor Elect Ken Kolowski, Peru City Clerk, and Aldermen of the City of Peru

> RE: Petition of OIG Properties Inc. 4309 Mahoney Drive, Peru, IL

Gentlemen:

Pursuant to legal notice published in the News Tribune in the manner provided by law, the Planning/Zoning Commission of the City of Peru convened for a public hearing on Wednesday, April 21, 2021, at 5:00 p.m. in the City Municipal Building, 1901 Fourth Street, Peru, IL, to consider the Petition of the OIG Properties Inc. (hereinafter "Petitioner") concerning property located at 4309 Mahoney Drive, Peru, IL, legally described as follows:

Lot 19 in Interstate acres addition to the City of Peru, being a part of the Northwest Quarter of Section 4, Township 33 North, Range 1 East of the Third Principal Meridian, according to the Plat thereof recorded November 21, 1979 as Doc. #678124, in Plat Cabinet "A", Pages 112 and 113, situated in the County of LaSalle, in the State of Illinois.

PIN: 17-04-102-005 (hereinafter "Property")

On October 4, 2004, the Property was granted a variance to reduce the east rear yard setback from not less than 40 feet, to not less than ten feet for the purposes of constructing an addition. The addition, as built, encroaches over the reduced east rear yard setback by approximately 2.5 feet. Accordingly, Petitioner seeks approval of a variance to reduce the east rear yard setback from not less than forty feet, as required under Section 11.05(h)(2) of the Zoning Ordinance, to the as-built distance of the addition of approximately 7.5 feet. The Property is located within a B-4 Highway Business District.

Planning/Zoning Commission Members Miller, Lucas, Kalsto, Grabowski, Brady, and Moreno were present at the hearing. Member Atkinson was absent. The meeting was also streamed live on the internet.

Vince Gatza and Attorney Cote Klinefelter appeared on behalf of Petitioner and were duly sworn. Attorney Klinefelter testified that Petitioner acquired the Property from Airgas in December of 2015. Mr. Gatza runs his electrical business out of the rear of the building, while the front is leased to TME Technology Made Easy. Petitioner discovered that the building encroaches 2.5 feet over the reduced east rear yard setback and is requesting a variance to come into compliance with City code.

There were no objectors online or in-person at the hearing.

The Planning/Zoning Commission found the requested variance will not alter the essential character of the locality; will not be detrimental or injurious to other properties in the area; will not impair an adequate supply of light or air to adjacent properties, or increase the danger of fire, or endanger the public safety, or diminish or impair property values and will not increase street congestion and, therefore, recommends to the City Council that the variance be granted.

Member Brady moved, and Member Moreno seconded, that the requested variance to reduce the east rear yard setback from not less than 40 feet, as provided in Section 11.05(h)(2) of the Zoning Ordinance, to not less than 7.5 feet, be favorably recommended to the City Council. The motion passed: 6 aye, 0 nay, and 1 Member absent.

Respectfully submitted,

CARY MILLER, Chairman of the Planning/Zoning Commission

#### ORDINANCE NO.

#### AN ORDINANCE GRANTING A VARIANCE UNDER THE ZONING ORDINANCE OF THE CITY OF PERU, AS SOUGHT BY THE PETITION OF OIG PROPERTIES INC. CONCERNING PROPERTY LOCATED AT 4309 MAHONEY DRIVE, PERU, IL

WHEREAS, after legal ad notice duly published in the News Tribune in the manner provided by law, the Planning/Zoning Commission of the City of Peru conducted a public hearing on April 21, 2021, to consider the Petition of OIG Properties Inc. (hereinafter, "Petitioner") concerning property located at 4309 Mahoney Drive in the City of Peru, Illinois, legally described as follows:

Lot 19 in Interstate acres addition to the City of Peru, being a part of the Northwest Quarter of Section 4, Township 33 North, Range 1 East of the Third Principal Meridian, according to the Plat thereof recorded November 21, 1979 as Doc. #678124, in Plat Cabinet "A", Pages 112 and 113, situated in the County of LaSalle, in the State of Illinois.

PIN: 17-04-102-005 (hereinafter "Property"); and

WHEREAS, on October 4, 2004, the City Council passed Ordinance No. 4110 granting variances as sought by the previous owner of the Property, including a variance to reduce the east rear yard setback from not less than 40 feet, as required under Section 11.05(h)(2) of the Zoning Ordinance, to not less than 10 feet for the purposes of constructing an addition; and

WHEREAS, the addition subsequently constructed by the previous owner encroaches over the reduced east rear yard setback by 2.5 feet; and

WHEREAS, Petitioner seeks approval of a variance to reduce the east rear yard setback from not less than forty feet, as required under Section 11.05(h)(2) of the Zoning Ordinance, to the as-built distance of the addition of not less than 7.5 feet; and

WHEREAS, the Planning/Zoning Commission has made its report of the hearing and has unanimously recommended that the City Council approve the variance sought by Petitioner.

NOW, THEREFORE, BE IT ORDAINED BY THE CITY COUNCIL OF THE CITY OF PERU, LASALLE COUNTY, ILLINOIS, A HOME RULE MUNICIPALITY, AS FOLLOWS:

**SECTION 1**: The City Council finds as facts the recitals hereinbefore set forth.

**SECTION 2:** The Property is hereby granted a variance to reduce the east rear yard setback from not less than 40 feet, as provided in Section 11.05(h)(2) of the Zoning Ordinance, to not less than 7.5 feet.

Nothing in this Ordinance shall be construed to preempt any private covenants and restrictions that may be applicable to the Property.

**SECTION 3:** This Ordinance shall be in full force and effect from and after its passage and approval according to law.

PRESENTED, PASSED, AND ADOPTED at a regular meeting of the City Council of the City of Peru, Illinois, by an aye and nay roll call vote, with \_\_\_\_\_ voting aye, \_\_\_\_\_ voting nay, \_\_\_\_\_ absent, and Mayor Kolowski \_\_\_\_\_\_ voting \_\_\_\_\_, which meeting was held on the 26<sup>th</sup> day of April, 2021.

#### APPROVED: April 26, 2021

Ken Kolowski, Mayor

(CORPORATE SEAL)

ATTEST:

David R. Bartley City Clerk

<u>Aldermen</u> <u>Aye</u> <u>Nay</u> <u>Absent</u> Waldorf Lukosus Sapienza Payton Ballard Buffo Tieman Edgcomb

#### ORDINANCE NO.

# AN ORDINANCE VACATING A PORTION OF VENTURE DRIVE IN THE CITY OF PERU, IL

WHEREAS, the City of Peru (hereinafter "City") is a home rule unit of local government pursuant to Article VII, Section 6, of the Illinois Constitution of 1970, and may exercise any power and perform any function pertaining to its government and affairs; and

WHEREAS, in 2017, the City completed its realignment of Venture Drive in the City of Peru; and

WHEREAS, the City Council finds and determines that a portion of the old Venture Drive

right-of-way is no longer necessary, appropriate, required for the use of, or profitable to the City,

and that vacating that portion of Venture Drive is in the best interests of the City by eliminating

the burden and responsibility of future maintenance; and

WHEREAS, the City desires to vacate that portion of Venture Drive shown on the

Vacation Plat attached hereto as "Exhibit A" to the adjacent landowner, Riewaldt Inc., 1501 38th

Street, Peru, Illinois (PIN: 17-05-410-010), said portion being legally described as follows:

Beginning at the Northwest Corner of Lot 6 in the Resubdivision of Lots 1, 3, 5, 6, 7, 8, 9, 10, 11, 12, 13, and 14 in the Peru Mall Subdivision; thence South 00° 12' 39" East 129.24 feet on the West Line of said Lot; thence South 45° 18' 53" East 28.23 feet to the Southwest Corner of said lot; thence South 89° 34' 52" West 57.60 feet on the South Line of said lot extended Westerly; thence North 30° 36' 43" West 116.19 feet; thence Northeasterly 46.97 feet on a 368.50 foot radius curve to the right whose chord bears North 27° 34' 15" East; thence North 31° 13' 19" East 8.12 feet to a point on the North Line of said lot extended Westerly; thence North 89° 12' 58" East 70.29 feet on the North Line of said lot extended Westerly to the Point of Beginning, containing 0.253 acres, more or less;

and

WHEREAS, the City desires to vacate that portion of Venture Drive shown on the Vacation Plat attached hereto as "Exhibit B" to the adjacent landowner, Store Master Funding VIII, LLC, 4239 Venture Drive, Peru, IL (PIN: 17-05-411-006), said portion legally described as follows:

Beginning at the Northwest Corner of Lot 2 in Wal-Mart's First Addition; thence South 00° 12' 39" East 107.38 feet on the West Line of said lot to the Southwest Corner of said lot; thence South 89° 12' 58" West 70.29 feet on the South Line of said lot extended Westerly; thence North 31° 13' 19" East 126.62 feet; thence North 89° 12' 58" East 4.25 feet on the North Line of said lot extended Westerly to the Point of Beginning, containing 0.092 Acres, more or less;

## NOW, THEREFORE, BE IT ORDAINED BY THE CITY COUNCIL OF THE CITY OF PERU, LASALLE COUNTY, ILLINOIS, A HOME RULE MUNICIPALITY, AS FOLLOWS:

**SECTION 1:** The City Council finds as fact the recitals hereinbefore set forth.

SECTION 2: Those portions of Venture Drive hereinbefore described and depicted on the Vacation Plats attached hereto shall be and are hereby vacated; provided however, the City shall retain and reserve the right, but not the obligation, without the payment of any compensation to the owners thereof, or any other persons, to maintain, operate, repair, replace, and access, by itself or by an licensed holder of any franchise from the City, any poles, wires, pipes, conduits, sewer mains, watermains, and any other facilities or equipment for the maintenance or operation of any utility now or hereafter located in said vacated street, or hereafter deemed necessary by the City to be located in said vacated street, including but not limited to, electric, water, sewer, gas, TV cable, fiber, and telephone utilities.

**SECTION 3:** This Ordinance shall be effective immediately from and after its passage and approval.

PRESENTED, PASSED, AND ADOPTED at a regular meeting of the City Council of

the City of Peru, Illinois, by an aye and nay roll call vote, with \_\_\_\_\_ voting aye, \_\_\_\_\_ voting nay,

\_\_\_\_\_absent, and Mayor Kolowski \_\_\_\_\_\_voting \_\_\_\_\_, which meeting was held on the 26<sup>th</sup> day of April, 2021.

APPROVED: April 26, 2021

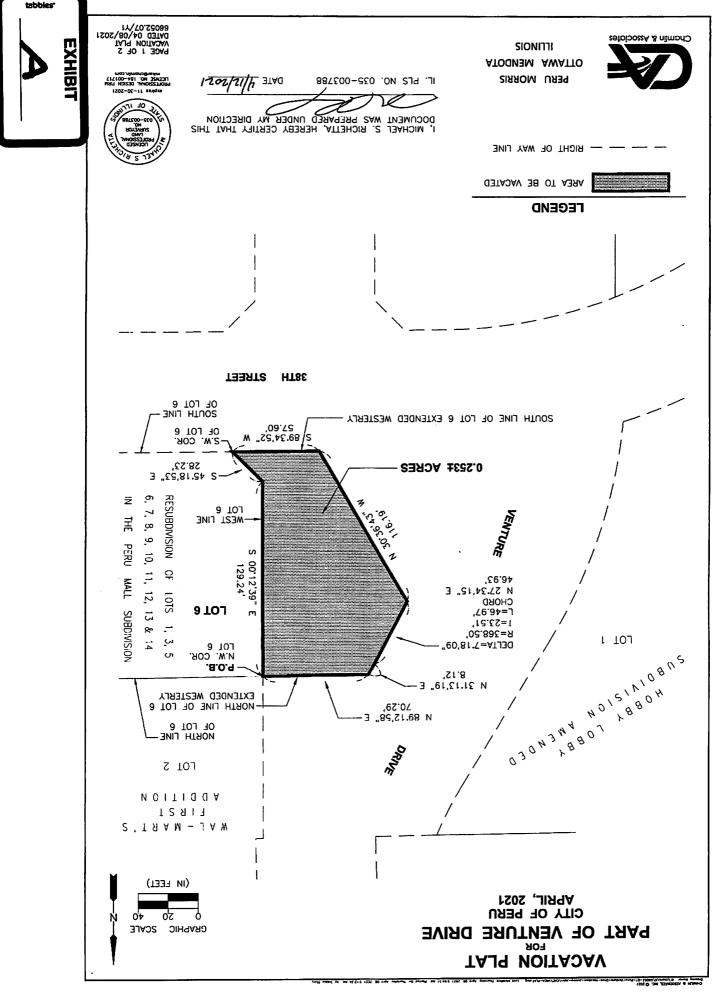
Ken Kolowski, Mayor

(CORPORATE SEAL)

**ATTEST:** 

David R. Bartley City Clerk

AldermenAveNayAbsentWaldorfLukosusSapienzaPaytonBallardBuffoTiemanEdgcomb



· · · · ----

\*\*\*\*

#### VACATION PLAT FOR PART OF VENTURE DRIVE

#### LEGAL DESCRIPTION

That part of Venture Drive in The Resubdivision of Lots 1, 3, 5, 6, 7, 8, 9, 10, 11, 12, 13, and 14 in the Peru Mall Subdivision and part of Venture Drive in Hobby Lobby Subdivision Amended, City of Peru, LaSalle County, Illinois, described as follows:

Beginning at the Northwest Corner of Lot 6 in the Resubdivision of Lots 1, 3, 5, 6, 7, 8, 9, 10, 11, 12, 13, and 14 in the Peru Mall Subdivision; thence South 00° 12' 39" East 129.24 feet on the West Line of said Lot; thence South 45° 18' 53" East 28.23 feet to the Southwest Corner of said lot; thence South 89° 34' 52" West 57.60 feet on the South Line of said lot extended Westerly; thence North 30° 36' 43" West 116.19 feet; thence Northeasterly 46.97 feet on a 368.50 foot radius curve to the right whose chord bears North 27° 34' 15" East; thence North 31° 13' 19" East 8.12 feet to a point on the North Line of said lot extended Westerly; thence North 89° 12' 58" East 70.29 feet on the North Line of said lot extended Westerly to the Point of Beginning, containing 0.253 acres, more or less.

#### SURVEYOR'S CERTIFICATE

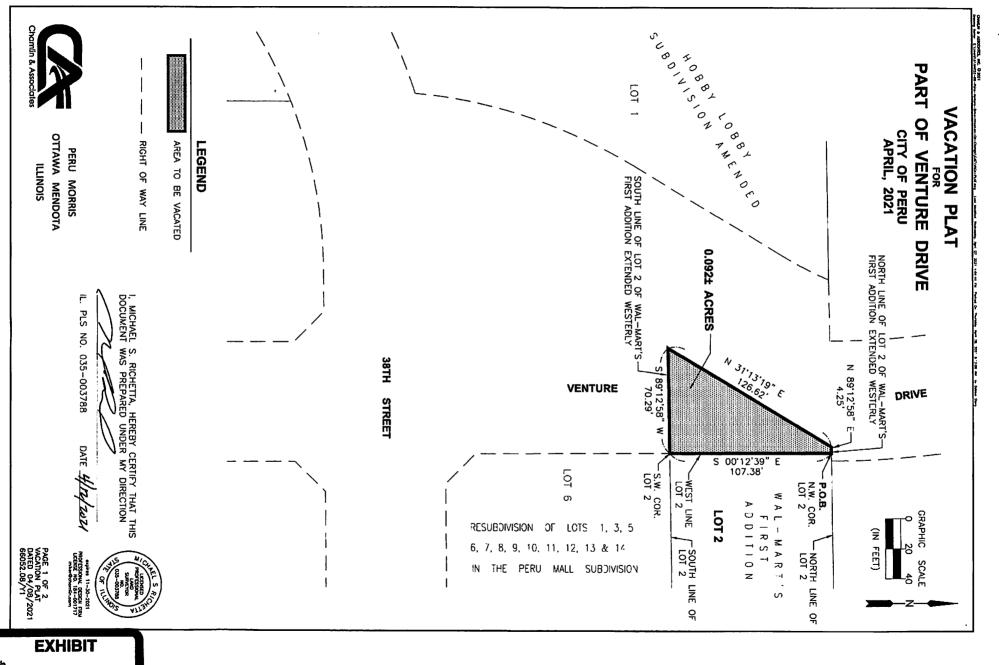
We, Chamlin & Associates, Inc., do hereby certify that the within plat is a true and correct representation of a survey made under our direction.

This professional service conforms to the current Illinois Minimum Standards for a Boundary Survey.

h \_\_\_\_\_ day of \_\_\_\_\_\_ A.D., ZOZI. Dated this

Michael S. Richetta Illinois Professional Land Surveyor No. 035-003788

Page 2 of 2 Vacation Plat Dated 04/08/2021 66052.07/Y1



tabb

#### VACATION PLAT FOR PART OF VENTURE DRIVE

#### LEGAL DESCRIPTION

That part of Venture Drive in Wal-Mart's First Addition and part of Venture Drive in Hobby Lobby Subdivision Amended, City of Peru, LaSalle County, Illinois, described as follows:

Beginning at the Northwest Corner of Lot 2 in Wal-Mart's First Addition; thence South 00° 12' 39" East 107.38 feet on the West Line of said lot to the Southwest Corner of said lot; thence South 89° 12' 58" West 70.29 feet on the South Line of said lot extended Westerly; thence North 31° 13' 19" East 126.62 feet; thence North 89° 12' 58" East 4.25 feet on the North Line of said lot extended Westerly to the Point of Beginning, containing 0.092 Acres, more or less.

#### SURVEYOR'S CERTIFICATE

We, Chamlin & Associates, Inc., do hereby certify that the within plat is a true and correct representation of a survey made under our direction.

This professional service conforms to the current Illinois Minimum Standards for a Boundary Survey.

Dated this  $Jz^{m}$ day of APRIL , A.D., ZOZ/

Michael S. Richetta Illinois Professional Land Surveyor No. 035-003788

Page 2 of 2 Vacation Plat Dated 04/08/2021 66052.08/Y1

## **CITY OF PERU, ILLINOIS**

ORDINANCE NO.

AN ORDINANCE APPROVING AND AUTHORIZING THE EXECUTION OF AN INTERGOVERNMENTAL AGREEMENT

BY AND BETWEEN

THE CITY OF PERU, LA SALLE COUNTY, ILLINOIS

&

LA SALLE-PERU TOWNSHIP HIGH SCHOOL DISTRICT NO. 120

PERU DOWNTOWN TAX INCREMENT FINANCING DISTRICT

ADOPTED BY THE MAYOR AND CITY COUNCIL OF THE CITY OF PERU, LA SALLE COUNTY, ILLINOIS, ON THE 26<sup>th</sup> DAY OF APRIL, 2021.

#### CITY OF PERU, ILLINOIS: ORDINANCE NO.

#### PERU DOWNTOWN TIF DISTRICT

#### AN ORDINANCE APPROVING AND AUTHORIZING THE EXECUTION OF AN INTERGOVERNMENTAL AGREEMENT BY AND BETWEEN:

#### CITY OF PERU AND LA SALLE-PERU TOWNSHIP HIGH SCHOOL DISTRICT NO. 120

# BE IT ORDAINED BY THE CITY OF PERU, A HOME-RULE MUNICIPALITY, THAT:

**SECTION ONE:** The Intergovernmental Agreement with LaSalle-Peru Township High School District No. 120 (*Exhibit A*), attached hereto is hereby approved.

**SECTION TWO:** The Mayor is hereby authorized and directed to enter into and execute on behalf of the City said Intergovernmental Agreement and the City Clerk of the City of Peru is hereby authorized and directed to attest such execution.

**SECTION THREE:** The Intergovernmental Agreement shall be effective the date of its approval by the City.

**SECTION FOUR:** This Ordinance is adopted pursuant to the Home-Rule Authority of the City.

**SECTION FIVE:** This Ordinance shall be in full force and effect from and after its passage and approval as required by law.

[Remainder of Page Intentionally Left Blank]

**PRESENTED, PASSED, APPROVED AND ADOPTED** at a regular meeting of the City Council of the City of Peru, Illinois, by an aye and nay roll call vote, with \_\_\_\_\_ voting aye, \_\_\_\_\_ voting nay, \_\_\_\_\_ absent, and Mayor Harl not voting, which meeting was held on the 26<sup>th</sup> day of April, A.D., 2021.

ALDERMEN:	AYE	NAY	ABSENT
Bob Tieman			
Jeff Ballard			
Tom Payton			
Jason Edgcomb			
Dave Waldorf			
Mike Sapienza			
Aaron Buffo			
Jim Lukosus			
Mayor, Ken Kolowski			
TOTAL VOTES:			

**APPROVED**:

Ken Kolowski, Mayor

ATTEST:

David R. Bartley, Jr., City Clerk

\_\_\_\_\_, Date: 04/26/2021

\_\_\_\_\_, Date 04/26/2021

#### EXHIBIT A

#### INTERGOVERNMENTAL AGREEMENT

#### BY AND BETWEEN

THE CITY OF PERU AND LA SALLE-PERU TOWNSHIP HIGH SCHOOL DISTRICT NO. 120

PERU DOWNTOWN TIF DISTRICT

#### INTERGOVERNMENTAL AGREEMENT

This Intergovernmental Agreement is entered into by and between the City of Peru, an Illinois Home-Rule Municipal Corporation, and LaSalle-Peru Township High School District No. 120, an Illinois School District, pursuant to the 1970 Illinois Constitution and Illinois Revised Statutes.

In consideration of the statements and findings hereinafter set forth, the mutual covenants herein contained, and other good and valuable consideration the sufficiency of which is hereby acknowledged, the parties hereto find and agree as follows:

#### STATUS OF THE PARTIES.

- 1. The City of Peru ("City") is an Illinois Home-Rule Municipal Corporation organized under the Constitution and Statutes of the State of Illinois.
- 2. The LaSalle-Peru Township High School District No. 120 ("School District") is an Illinois School District organized under the Statutes of the State of Illinois.
- 3. The 1970 Illinois Constitution, Article VII, Section 10, and the Illinois Compiled Statutes 1992, Ch. 5 Section 220/1 *et.seq.* provided legal authority for intergovernmental privileges and authority to be enjoyed jointly by school districts and municipalities as well as other public bodies politic.

#### AUTHORITY UNDER THE TIF ACT.

- 1. The Tax Increment Allocation Redevelopment Act ("TIF Act"), Illinois Compiled Statutes, 1992, as amended, Ch. 65 ILCS 5/11-74.4-1 *et.seq.* authorizes a municipality to enter into all contracts necessary or incidental to the implementation and furtherance of its redevelopment plan and project.
- 2. The City has the authority under the Expenses for Economic Development Act, 65 ILCS 5/8-1-2.5, to appropriate and expend funds for economic development purposes, including, but not limited to, the making of grants to other governmental entities that is deemed necessary or desirable for the promotion for economic development within the municipality.
- 3. The City has adopted a Redevelopment Plan and Projects and designated a Redevelopment Project Area pursuant to the TIF Act known as the **Peru Downtown Tax Increment Financing District** (the "TIF District") which is an area located within the School District and which may impact the growth of the School District's taxing base.
- 4. The City has determined that it wishes to reduce the negative impact on the real estate tax base of the School District from the establishment of the TIF District by reimbursing certain capital and other costs incurred in furtherance of the objectives of the TIF District Redevelopment Plan and Projects as described below.

- 5. In addition, pursuant to current Section 4-3(q) of the Illinois TIF Act a municipality may make payments to affected taxing districts for capital costs and for other purposes. 65 ILCS 5/11-74.4-3(q).
- 6. The parties declare that this Agreement is adopted pursuant to the 1970 Illinois Constitution, Article VII, Section 10, Illinois Compiled Statutes 1992, Ch. 5 Section 220/1 *et.seq.*, the Tax Increment Allocation Redevelopment Act, Illinois Compiled Statutes, 1992, as amended, 65 ILCS 5/11-74.4-1 *et.seq.* and other applicable statutes.
- 7. The School District shall use any payments received hereunder for reimbursement of capital and equipment expenditures relating to any facility and educational program of the School District. The School District may also use any payments received hereunder for vocational education as provided by the TIF Act, and any other expenditure permitted pursuant to Section 4-3(q) of the TIF Act.
- 8. Any payments provided for hereunder are not payments in lieu of taxes as defined by the Act.
- 9. In consideration for the City's pledge to reimburse the School District as described herein, the School District agree that it shall fully support the City's establishment of the TIF District as set forth below.

#### THE TIF PLAN AND ITS IMPACT ON THE SCHOOLS.

- 1. The completion of the proposed projects will impact the public infrastructure system and may result in an increase in the number of students to be served by the School District.
- 2. The City has determined that it desires to minimize any negative impact on the real estate tax base of the School District by the creation of this TIF District.
- 3. Each of the parties represents that it has taken all actions necessary to authorize its representatives to execute this Agreement.
- 4. That the Parties acknowledge that the terms of this Agreement shall not be construed to limit LP's rights and obligations relating to any future TIF District created by the City of Peru.

NOW, THEREFORE, the parties agree to implement these commitments, statements, findings, and policies as follows:

#### I. COMMITMENTS OF THE PARTIES

- **A.** The City currently has a number of TIF Intergovernmental Agreements in place with the School District for which an annual calculation is made to determine a sum paid annually to School District. Commencing with the 2020 real estate taxes paid in 2021 and extending as provided herein the total annual sums calculated to be paid to the School District pursuant to existing Intergovernmental Agreements (IGA), shall be supplemented by the sum of an additional \$25,000.00 per year from City to the School District, subject to all contingencies herein being satisfied, the first payment hereunder shall be due December 1, 2021, with each annual payment being due on December 1<sup>st</sup> of each year thereafter.
- B. The City agrees to pay to School District the sum of \$25,000.00 annually for a\_period as set forth herein, from funds generated in City's TIF Districts as received by the City. This \$25,000.00 shall be referred to as the "Capital Payment". School District shall use the Capital Payment exclusively for the improvement, construction, maintenance, and/or repair of capital improvements, or the debt service incurred for such work, on School District property within the Peru Downtown TIF District, specifically for work done at Howard Fellows Stadium.
- C. The athletic facilities to be improved shall have an expected cost of approximately \$1,000,000.00.
- D. Notwithstanding anything to the contrary in this Agreement or in any other existing Agreement between City and School District, the School District agrees that in exchange for its receipt of the Capital Payment from the City, the City shall not be required to pay the School District from any of the Peru TIF Districts, existing as of the date of City's approval of this Agreement, including this Peru Downtown Tax Increment Financing District, any sum that is greater than the sum that is otherwise due from any of the existing TIF Districts pursuant to any Intergovernmental Agreement (IGA) between City and School District as of tax year 2019 payable in 2020 for the time period referenced herein. Tax year 2019 payable in 2020 shall be (the "base year", for purposes of this Agreement). The amount due School District pursuant to the existing IGA's as of the base year, pursuant to the calculations made under each respective IGA shall be the "base amount". The base amount\_plus the additional \$25,000.00 (the Capital Payment) shall be paid commencing with the 2020 real estate taxes paid in 2021 and continuing until the first to occur of either (a) ten consecutive years or (b) complete redemption of any bonds issued to LP to finance the improvements to said facilities located within the Peru Downtown TIF District. The base amount payable to the School District on an annual basis will be reduced proportionately upon the expiration of any of the existing Peru TIF Districts.
  - E. The City agrees that upon the conclusion of the Capital Payment due School District provided for above, the freeze in annual payments as calculated pursuant to each respective IGA shall expire and the terms of any existing IGAs at that time, including this IGA, by and between the City and School District, as amended, shall be applied with regard to payments to the School District.

F. The following hypothetical example illustrates the payments to be made in accordance with the foregoing. The following example assumes, for the sole purpose of this illustration, that each of the current Peru TIFs that are the subject of an Intergovernmental Agreement continue in existence for the full term of the Capital Payment. If any existing TIF expires during the term of the Capital Payment without such TIF District having been extended, except for those parcels of real estate currently located in an existing TIF and having been transferred to a different or future new TIF at the time of expiration of said existing TIF, the annual base amount payable to the School District within this hypothetical example will be adjusted downward to reflect the pro rata withdrawal of certain *properties* from the <u>respective</u> TIF District.

If the existing Peru TIF Districts and this District generate \$80,000.00 per year of TIF increment payable to School District in the base year of this Agreement (based on the preexisting intergovernmental agreements between the City and School District and this agreement), the City will continue to distribute a base amount of \$80,000.00 during each of the ten (10) years, plus an additional \$25,000.00 for each of the ten years of this agreement (resulting in a total annual payment to the School District of no less than \$105,000.00 for each of the ten years of the agreement).

After the 10<sup>th</sup> year of this agreement, the \$25,000.00 payments will terminate, and the District will continue to be reimbursed pursuant to all existing Intergovernmental Agreements regarding each respective TIF. For example, if the equalized assessed valuation of the property in each of the original Peru TIF intergovernmental agreements and this agreement were to increase at a rate of 3% for each of those ten years in which the School District received the \$25,000 payments, then the \$80,000.00 annual payment received by the School District would continue into the tenth year. In the eleventh year the distributable increment would have grown to \$80,000 plus the 3% increase. The School District would receive, in the first year after the conclusion of the ten (10) year period of \$25,000 payments, the amount of \$110,738.68 in accordance with the terms of each of the Peru TIF intergovernmental agreements and this Agreement.

The amount of increment payable to the School District in subsequent years would be adjusted thereafter in accordance with changes in TIF District EAV, in accordance with the formula used in the underlying applicable Peru TIF Intergovernmental Agreements, to the extent such TIF Districts are then in existence.

#### **II. LOSS OF REVENUE CALCULATIONS**

A. The City agrees to set aside annually within the Special Tax Allocation Fund a sum calculated pursuant to the formula set forth below and distribute said sums to the School District.

- B. The parties acknowledge and agree that under the current system of State of Illinois School funding payments to the School District, the District does not lose the full amount of real estate taxes generated by its levy extended against the incremental real estate increase but only a portion of those taxes. Further, the parties agree that the actual real estate taxes lost to the School District are subject to several factors in part beyond the control of the parties and include the School District's operating tax rate, the annual State of Illinois appropriation and other relevant tax limits and formulas and that the entire method of funding common schools may be altered to lessen or increase the dependency of school funding on real property taxation.
- C. The parties agree that the LaSalle County Clerk will provide to the parties the actual annual net real estate tax increment generated within the TIF District and within the boundaries of the School District and report such increment to the parties.
- D. After the 10<sup>th</sup> year of this agreement, or complete redemption of bonds issued by the School District to fund the athletic facilities improvements provided herein, whichever occurs first, the School District shall receive annual increment generated by the Peru TIFs under which an Intergovernmental Agreement with the School District exists, including this Agreement, for the remaining existence of said TIF Agreements in accordance with the reimbursement formula within such Intergovernmental Agreements. As a result of the information provided annually by the LaSalle County Clerk, the parties will compute the annual reimbursement sum to be paid to the School District. In the event that such office fails to provide the information requested, the parties will use their own best efforts to obtain the necessary information. With regard to the Peru Downtown TIF District, and subject to the freeze discussed hereinabove, the School District shall receive an annual payment from said TIF for the remaining existence of said TIF as set forth below.

The annual reimbursement computation shall be determined by use of the following formula:

1.	(a) The School District's then-operating tax rate:	1.8077 (currently)
	(b) The former State Aid Factor is:	1.0500
	The difference is:	0.7577

2. The County Clerk will certify that the real estate increment in the TIF District (less the amount declared Surplus under *Section E.* below) over the base year and within the School District's boundaries: Example – EAV Increment = \$100,000.00.

Item #1 times Item #2 = \$757.70

This above example shall be the formula used for the annual calculation during the life of this Agreement, subject to possible annual change of the School District's operating tax rate. For purposes of this Agreement, the School District operating tax rate is the total tax rate of the School District less any rate or levy attributed to bonds and interest. The parties acknowledge that the actual School District operating tax rate may vary year to year and would be used for calculating the resulting payment under this Agreement. The former

"State Aid Factor" used in this formula was previously used to represent the anticipated State of Illinois School Aid payments to be received by the School District; however, the former State Aid Factor used herein shall remain at 1.05 for the term of this Agreement and shall not vary year to year.

#### Rate Changes.

The parties agree that the City will contribute on an annual basis to the School District an amount equal to the future tax revenues received in the Special Tax Allocation Fund ("TIF Fund") attributable to an increase in the School District's levy pursuant to an increase in any statutory maximum operating tax rate.

The City agrees to adjust the formula above due to an increase in the statutory maximum operating tax rate and use such adjusted operating tax rate number in the above formula. The City will pay the sum determined above as an impact fee to be used for capital and other allowable purpose, pursuant to current Section 4-3(q) of the TIF Act.

- E. <u>Annual TIF Surplus Funds Declaration</u>: The Parties acknowledge that the City shall annually declare a portion of the real estate tax increment generated within the TIF District as "TIF Surplus Funds" in the manner set forth below:
  - 1. The School District will receive its proportionate share of any surplus funds annually declared by the City in accordance with the City's TIF Redevelopment Plan and pursuant to Section 5/11-74.4-7 of the Act.
  - 2. The City has identified within the proposed TIF District Redevelopment Project Area, <u>certain</u>-properties which, at the time of the establishment of the TIF District, are currently classified by LaSalle County as *Improved Residential*" parcels (*Exhibit 1*) (hereinafter referred to as the "Pre-existing Residential Properties") and on which there already exists a single-family residential house. The City hereby agrees to declare as TIF Surplus Funds **one hundred percent (100%)** of the gross real estate tax increment generated annually from the "natural growth" of the Pre-existing Residential Properties during the life of the TIF District. Such TIF Surplus Funds shall be distributed annually from the City's Special Tax Allocation Fund to the taxing bodies no later than 180 days after the close of the City's fiscal year as provided in Section 65 ILCS 5/11-74.4-7 of the Act and subject to the receipt of the real estate tax increment for that year from LaSalle County.
  - 3. "Natural growth" is hereby defined as that portion of the annual real estate tax increment, if any, of real estate taxes which are attributable to the increase in the current equalized assessed valuation of each taxable lot, block or tract or parcel of real property within the list of the Pre-existing Residential Properties over and above the initial equalized assessed value of each property (per Section 74.4-8) other than exempt properties and properties subject to Private Redevelopment Agreements.
  - 4. In the event any of the Pre-existing Residential Properties is included in a Private Redevelopment Agreement at any time during the life of the TIF District, such

property shall also become exempt from this TIF Surplus Funds provision during the life of the private redevelopment agreement.

- 5. In the event LaSalle County changes the classification of any of the Pre-existing Residential Properties to something other than single family residential, then any such properties shall be permanently exempt from the calculation of TIF Surplus Funds under this provision.
- 6. The City shall have the right to unilaterally declare this TIF Surplus Funds provision null and void and no declaration of such TIF Surplus Funds shall be made by the City in any year during the life of the TIF District in which the establishment or annual administration of the TIF District is, in any manner, being challenged in a court of law.
- 7. If a refund or reimbursement of tax increment is potentially due from the City's Special Tax Allocation Fund for any reason, including but not limited to any tax objection, assessment challenge or formal appeal to the Illinois Property Tax Appeal Board (PTAB), issuance of a certificate of error or other such action, including any appeals therefrom for any property located within the TIF District, the City may at its sole discretion withhold a proportional amount of the TIF Surplus Funds in question that are due the School District hereunder until the time such action is resolved.
- F. The Parties hereby agree that this Intergovernmental Agreement shall supersede all prior agreements, written and oral, with respect to the TIF District.

## **III. ACCOUNTING AND PAYMENTS**

The City will pay the sum above described in Paragraph D to the School District from the Special Tax Allocation Fund to be used for capital costs and other purposes pursuant to current Section 4-3(q) of the TIF Act.

The payment made under this paragraph may also be used for the following purposes:

- Costs of rehabilitation, reconstruction or repair or remodeling of existing public or private buildings, fixtures, and leasehold improvements, and the costs of replacing an existing public building if pursuant to the implementation of a redevelopment project to existing public building is to be demolished to use the site for private investment or devoted to a different use requiring private investment, pursuant to current Section 4-3(1)(3) and (10) of the TIF Act.
- 2. Costs of construction of public works or improvements, pursuant to current Section 4-3(q)(4) of the TIF Act.
- 3. Costs of job training, advanced vocational education and other career education purposes pursuant to current Section 4-3(q)(7) and (10) of the TIF Act.

4. Any other lawful purpose authorized by any amendment to 65 ILCS 5/11-74.4-1 effective on or after the date of this Agreement.

For purposes of this Agreement, the term "capital costs" shall mean expenditures for the purchase, rental, or use of "capital assets" or "non-capitalized equipment" as those terms are defined in the current Illinois State Board of Education Regulations. Examples of "capital costs" may include:

- a. Acquisition of land to serve the immediate or future needs of children from the development;
- b. Improvement to any existing school site which already serves such needs;
- c. Development of classrooms, parking lots, sidewalks, traffic signals, internal roadways, connections with water, sewer and electrical lines; playgrounds; recreation grounds and athletic fields;
- d. Remodeling or renovation of school facilities;
- e. Purchase and prefabrication of classroom units;
- f. Material, goods or equipment;
- g. Buses, maintenance equipment, office equipment, district vehicles, or playground equipment;
- h. Any other capital equipment deemed necessary by the School District; and
- i. Any expenditures associated with advanced vocational education programs such as Vocational Building Trades.
- A. After the TIF District is established the School District will annually, upon request, provide to the City an accounting of its capital expenditures in advance of its request for the funds to be provided hereunder. The accounting shall be submitted by the School District to the City on or before June 1<sup>st</sup> of the year in which a real estate increment (from which payments are to be made) is deposited into the Special Tax Allocation Fund.
  In the event that the capital expenditures of the School District in any year exceed the

In the event that the capital expenditures of the School District, in any year, exceed the amount available for distribution hereunder as calculated hereinabove, any such unreimbursed sums shall be carried over to a subsequent year or years and be reimbursed by the City as amounts necessary for such reimbursement become available from the share of increment created hereunder for School District.

- B. The City shall pay the sum determined above to the School District within sixty (60) days of the City's receipt of the real estate tax increment generated as a preference and in the same proportions as actually received by the City. For example, the City may receive an estimated one-third of the amount computed above to the School District within sixty (60) days of the date received in August. If payments are not made by the City within sixty (60) days after the receipt of the increment from the County Clerk then the balance due the School District shall bear interest at 6% annually until paid.
- C. If a refund or reimbursement of real estate tax increment (including any statutory interest thereon) is potentially due from the City's Special Tax Allocation Fund for any reason including, but not limited to any tax objection, assessment challenge or formal appeal to the Illinois Property Tax Appeal Board (PTAB), issuance of a certificate of error or any other similar action, including any appeals therefrom for any property located within the TIF

District, the City may at its sole discretion withhold the School District's share of any such refund or reimbursement from payments due the School District under this Agreement until the time such action is resolved.

Any funds withheld by the City under this section shall be deposited by it into a separate interest bearing bank account. Upon final determination of the assessed value of the parcel or parcels, the City shall pay to the School District the principal amount due, if any, under this Agreement as recalculated. The City shall be entitled to retain any interest earned on the account as partial payment for the administration of the account due to the delay of the determination of the final evaluation and recalculation of the benefits due to the School District under this Agreement.

If it appears to the City that is will be unable to recover the School District's share of any such refund from remaining future reimbursements due the School District under this Agreement, then the School District shall reimburse the City for its remaining unpaid share of such refund (including any accrued statutory interest thereon) within thirty (30) days upon receiving writing demand of the same from the City.

Notwithstanding anything in this Agreement to the contrary, the obligations contained in this Subsection C shall remain in effect for the life of the TIF District. Furthermore, the obligations set forth in this Subsection shall survive the expiration of the TIF District if a tax objection or other such action taken by a property owner is pending prior to the expiration of the TIF District and shall continue until final disposition of such action.

## IV. GENERAL

**Enlargement of the TIF District**: The City agrees that it will notify the School District of any proposed enlargement of this TIF District at least sixty (60) days prior to the adoption of the ordinances changing the District boundaries.

**<u>Residential Development</u>**: The City shall not enter into any Redevelopment Agreement or otherwise provide TIF funds to a private developer to residential development within the TIF District beyond such development as is detailed within the current adopted Redevelopment Plan without first obtaining the written consent of the School District.

**<u>Reference to this Agreement</u>**: Any Redevelopment Agreement entered into by the City shall either contain reference to this and any other Intergovernmental Agreements or shall, by formula(s) set forth within such Redevelopment Agreements, account for this Intergovernmental Agreement. The City shall furnish the School District with an executed copy of any Redevelopment Agreement.

**<u>Binding Effect</u>**: This Agreement shall be binding on the parties and their respective successors including successors in office. Should the School District merge, this Agreement shall apply to the successor School District.

**<u>Governing Law</u>**: This Agreement is governed by and shall be construed in accordance with the laws of the State of Illinois.

**Terms**: This Agreement shall become effective upon the adoption by the City of an Ordinance approving it and after the establishment of the TIF District and shall remain in effect until either the City adopts an Ordinance dissolving the TIF District or until the termination of the TIF District as adopted in the Redevelopment Plan, whichever is earlier. Whether the TIF District exists for the entire 23 years called for under the Plan or terminates earlier, the City will pay in the following year thereafter, the sums due the School District for the prior year or years which remains unpaid. The City shall terminate the TIF District on completion of payment of costs paid for any bond debt service, private redevelopment agreement obligations, and any public redevelopment or other eligible project costs.

<u>Amendments, Waiver, Modifications</u>: No amendment, waiver or modification of any term or condition of this Agreement shall be binding or effective for any purpose unless expressed in writing and adopted by each of the parties as required by law.

<u>Waiver of Right to Contest TIF District/Objection to Reimbursements</u>: The School District by its execution and approval of this Agreement hereby waives forever all right to set aside directly or indirectly, modify or contest in any manner the establishment of the TIF District as currently proposed and including the Redevelopment Plan, Projects and Area as now constituted. Attached as *Exhibit* A is the area of the present proposed TIF District. Nothing contained herein is to be construed to give the School District any right to participate in the administration of the TIF District or Plan or Project.

The School District agrees that any objection to any reimbursement received under this Agreement must be provided by written notice to the City not more than one-hundred twenty (120) days after the date of the payment, whether by check or electronic transfer, and if not, such objection is forever waived and barred.

**<u>Real Estate Increment Information</u>**: The Administrators of this TIF District Redevelopment Plan and the City agree to provide the School District with information developed to establish the initial equalized assessed valuation of the TIF District and the calculations for successive years' computation of the real estate increment for the TIF District as a whole. The Administrators further agree to provide the School District with a copy of the TIF Annual Report when it is presented to the City Council and such other documents or information required by law to be provided to the taxing bodies.

**<u>Complete Agreement</u>**: This Agreement expresses the complete and final understanding of the parties with respect to the subject matter as of the date of its execution. Each party acknowledges that no representations have been made which have not been set forth herein.

**<u>Partial Invalidity</u>**: In the event that any provisions of this Agreement shall be held invalid or unenforceable by any court of competent jurisdiction, such holding shall not invalidate or render unenforceable any other provision hereof.

**Notices**: All notices or other instruments required or permitted by this Agreement shall be in writing and shall be executed by the party or an officer, agent or attorney of the party, and shall be deemed to have been effective as of the date of actual delivery, if delivered personally, or as of the third  $(3^{rd})$  day from and including the date of posting, if mailed by registered or certified mail, return receipt requested, with postage prepaid addressed as follows:

11

Attest:

By:

Secretary

Attest: \_\_\_\_

City Clerk, Dave Bartley

CITY OF PERU, an Illinois Home-Rule

Municipal Corporation

Authority to Execute: The undersigned represent that they have the authority of their respective governing authorities to execute this Agreement.

Telephone: 815-223-0061 With Copy to: Jacob & Klein, Ltd The Economic Development Group, Ltd. 1701 Clearwater Ave.

Bloomington, IL 61704 Telephone: 309-664-7777

# TO SCHOOL DISTRICT:

LaSalle-Peru Township High School District No. 120 Attn: Superintendent 541 Chartres Street LaSalle, IL 61301 Telephone: 815-223-1721

# TO CITY:

City of Peru C/o City Clerk 1901-4<sup>th</sup> Street

Peru, IL 61348

of \_\_\_\_\_, 2021.

LASALLE-PERU TOWNSHIP HIGH SCHOOL DISTRICT NO. 120, a

President, Board of Education

Illinois School District

By: \_\_\_\_\_

IN WITNESS WHEREOF, the parties hereto have executed this Agreement on \_\_\_\_\_ day

Mayor, Ken Kolowski

#### ORDINANCE NO.

# AN ORDINANCE AMENDING THE BUDGET FOR FISCAL YEAR COMMENCING MAY 1, 2020 AND ENDING ENDING APRIL 30, 2021, INCLUSIVE.

WHEREAS, the Budget Officer of the City of Peru, an Illinois home rule municipal corporation, (hereinafter "City") has recommended certain amendments to the Budget for the fiscal year commencing May 1, 2020 and ending April 30, 2021, both inclusive; and

WHEREAS, the City Council of the City concurs with the recommendations of the Budget Officer.

## NOW, THEREFORE, BE IT ORDAINED BY THE CITY COUNCIL OF THE CITY OF

#### PERU, LASALLE COUNTY, ILLINOIS, A HOME RULE MUNICIPALITY, AS FOLLOWS:

**SECTION 1: BUDGET AMENDMENTS.** The City Council of the City approves the Budget Amendments attached hereto and incorporated herein and the Budget for fiscal year commencing May 1, 2020 and ending April 30, 2021, both inclusive, shall be, and is hereby, amended accordingly.

**<u>SECTION 2</u>**: **<u>EFFECTIVE DATE</u>**, This Ordinance shall be effective immediately from and

after its passage and approval.

#### PRESENTED, PASSED, AND ADOPTED at a regular meeting of the City Council of the

City of Peru, Illinois, by an aye and nay roll call vote with \_\_\_\_\_ voting aye, \_\_\_\_\_ voting nay,

\_\_\_\_\_ absent, \_\_\_\_\_ passing, and Mayor Scott Harl \_\_\_\_\_ voting \_\_\_\_\_, which meeting was held on

the 26th day of April 2021.

APPROVED: April 26, 2021

Ken Kolowski, Mayor

# (CORPORATE SEAL)

ATTEST:

David R. Bartley City Clerk

Aldermen	Α	ye	Nay	Absent
Waldorf Lukosus Sapienza Payton Ballard Buffo Tieman Edgcomb				
0.000				

\_

ORDINANCE NO.

## AN ORDINANCE AUTHORIZING APPOINTMENT OF DEPUTY MUNICIPAL CLERK

**WHEREAS,** 65 ILCS 5/3.1-30-10 (b) provides in part that "the municipal clerk, when authorized by the corporate authorities, may appoint the number of deputy clerks necessary to discharge the functions and duties of the office of municipal clerk; and

WHEREAS, David R. Bartley, Municipal Clerk of the City of Peru, an Illinois home rule municipal corporation, (hereinafter "City") desires to appoint an employee of the Municipal Clerk's office, Stephanie Piscia, as Deputy Clerk; and

WHEREAS, the City Council of the City authorizes and concurs in the appointment.

# NOW, THEREFORE, BE IT ORDAINED BY THE CITY COUNCIL OF THE CITY OF PERU, LASALLE COUNTY, ILLINOIS, A HOME RULE MUNICIPALITY, AS FOLLOWS:

**SECTION 1:** The City Council of the City authorizes and concurs in the appointment of Stephanie Piscia as a Deputy Clerk of the City.

**SECTION 2:** All Ordinances or parts of Ordinances in conflict herewith are hereby repealed.

**<u>SECTION 3:</u> <u>EFFECTIVE DATE:</u>** That this ordinance shall take effect immediately upon passage and approval.

**PRESENTED, PASSED, AND ADOPTED** at a regular meeting of the City Council of the City of Peru, Illinois, by an aye and nay roll call vote, with \_\_\_\_\_ voting aye, \_\_\_\_\_ voting nay, \_\_\_\_\_ absent, and Mayor Kolowski \_\_\_\_\_ voting, which meeting was held on the 26<sup>th</sup> day of April 26, 2021.

APPROVED: April 26, 2021

(Seal)

Ken Kolowski, Mayor

ATTEST:

David R. Bartley City Clerk

Alderman

Aye

<u>Nay</u>

Absent

Waldorf Lukosus Sapienza Payton Ballard Buffo Edgcomb Tieman



# Tri-County Opportunities Council

Community Action Agency 405 Emmons Avenue, Rock Falls, IL 61071 Phone: (815)625-7830 Voice/TTY: 1-800-323-5434 www.tcochelps.org



April 8, 2021

Mayor Scott Harl 1901 4<sup>th</sup> Street Peru, IL 61354

Dear Honorable Mayor Harl,

Tri-County Opportunities Council is currently in the process of applying for Emergency Solutions Grant Program (ESG) Rapid Re-Housing Program to assist in providing emergency funds for those who are homeless to become stably housed. In addition, these funds provide case management services by qualified outreach staff in order to maintain stable housing.

It is my hope that you will support this project and sign the enclosed Certification of Local Approval and return to me no later than April 23, 2021.

I have enclosed a return addressed, stamped envelope and a copy of our Housing and CSBG Brochures for your convenience. If you would like more information, feel free to contact me with any questions at 815/625-7830, ext. 19 or by e-mail at neddie@tcochelps.org.

Sincerely,

eddir Watt

Neddie Watts Community Services Director Tri-County Opportunities Council



**Building Opportunities to Transform Communities** 



# TRI-COUNTY OPPORTUNITIES COUNCIL EMERGENCY SOLUTIONS GRANT RAPID RE-HOUSING PROGRAM

# **CERTIFICATION OF LOCAL APPROVAL**

l,	, Mayor, am duly authorized to act on behalf of the
	(name of jurisdiction) hereby approve the project(s) proposed by
Tri-County Opportunities Council which is	(are) to be located in
(city/county).	
Printed Name	
Signature	
an a	

Date